

# **Lane County**

# **Tax Distribution Detail**

For January 1-31, 2024

Funds Distributed on February 13, 2024





To all Lane County Taxing Districts:

Below is a summary, and detailed documents, showing the amount paid to your district either by LGIP deposit or by ACH on February 13, 2024 for taxes collected 01-01-24 through 01-31-24 and forest product revenue.

The summary sheets are in alphabetical order however you may notice we have combined information for those of you who collect for multiple districts.

To find your detailed Fund Revenue Distribution sheet(s), please do a search (Ctrl+F) for your specific identifying fund-code located to the left of your district name. If you need to search for multiple districts, utilize Adobe's prior screen navigation keyboard shortcut (Alt + Left Arrow) which acts as a browser "back" button.

These reports are also available on our website at <a href="https://lanecounty.org/cms/One.aspx?">https://lanecounty.org/cms/One.aspx?</a>
<a href="mailto:portalId=3585881&pageId=4082568">portalId=3585881&pageId=4082568</a>

If you have any questions please contact:

- Kozue Perrault at kozue.perrault@lanecountyor.gov
- Seth Tilton at seth.m.tilton@lanecountyor.gov

<sup>\*</sup>Please note: Since early 2017, Lane County has posted all tax distribution reports online. Please note that Lane County will no longer be providing year end summary reports. All distribution information will be available at our website anytime. Please contact us if you need any assistance navigating to our website or obtaining your districts detailed information.



Fund Cold         Bistrict Name         Tax infusion         Cell Law         Revenue         Total           43-4114         Alean School District 71         13.51.55         0.00         0.15.55           60-6004         Bailey Spencer Rural Fire Protection District         73.57.31         0.00         37.35.73           43-4052         Bethel School District 52 Board         27.494.51         0.00         0.00         30.601.30           43-4090         Blachly School District         11.567.70         0.00         73.573.30         478.533.04           67-6705         Blue River Water District         90.801         0.00         3.946.10         0.00         3.946.10           58-5006         City of Cobang         3.346.10         0.00         2.4075.51         0.11         0.00         2.4075.51           59-5106         City of Creswell Clyban Renewal         1.905.01         0.00         5.966.22         0.00         5.966.22         0.00         5.966.22         0.510         0.00         5.966.22         0.510         0.00         5.966.22         0.510         0.00         5.966.22         0.513         0.00         5.981.60         0.00         5.981.60         0.00         5.981.60         0.00         5.981.60         0.00 <td< th=""><th></th><th></th><th></th><th>66.17</th><th>Forest Product</th><th></th></td<>				66.17	Forest Product	
45-4052         Bethel School District 52 Bond         80,660.30         0.00         27,494.51           47-4871         Bethel School District 52 Bond         27,494.51         0.00         27,494.51           48-4909         Blachly School District         1,567.20         76,965.84         78,33.04           67-6705         Blue River Water District         90.81         0.00         3,946.10           50-5006         Coburg Urban Renewal         1,905.01         0.00         1,905.01           50-5010         City of Cottage Grove         24,075.50         0.11         0.00         24,075.61           50-5015         City of Creswell         5,066.22         0.00         0.506.22           50-5105         City of Creswell         50.66.22         0.00         13,383.81           50-5015         City of Creswell         50.66.22         0.00         11,542.25           50-5105         City of Florence         13,311.80         0.00         11,542.25           50-5033         Eugene Urban Renewal Riverfront         17,791.11         0.00         17,791.11           50-5035         City of Florence         13,111.80         0.00         15,148.60           50-5040         City of Lowell         836.80         0.00				CG UR Taxes		
47-48-211         Belhel School District 52 Bond         27,494-51         76,965-84         78,330-81           45-4090         Blachly School District         1,567-20         76,965-84         78,330-81           50-5005         City of Coburg         3,946-10         0.00         3,946-10           50-5006         Coburg Urban Renewal         1,905-01         0.11         0.00         24,075-05           50-5010         City of Cottage Grove         24,075-50         0.11         0.00         2,066-22           50-5105         City of Creswell         5,066-22         0.00         5,066-22           50-5105         City of Eugene         613,338.31         0.00         613,338.31           50-5031         Eugene Urban Renewal Downtown         11,542.25         0.00         11,742.25           50-5031         Eugene Urban Renewal Riverfront         17,719-11         0.00         11,742.25           50-5031         City of Junction City         151,148.60         0.00         15,148.60           50-5040         City of Junction City         151,148.60         0.00         35,782           50-5050         City of Lowell         83.63         0.00         35,782           50-5050         City of Springfield Downtown UR	60-6004	Bailey Spencer Rural Fire Protection District	735.73		0.00	735.73
45-4090         Blachly School District         1,567.20         76,965.84         78,533.00           67-6705         Blue River Water District         90.81         0.00         90.81           50-5005         City of Cobung         3,946.10         0.00         3,946.10           50-5010         Cobung Urban Renewal         1,905.01         0.00         1,905.01           50-5015         City of Creswell         5,066.22         0.01         0.00         508.62           50-5160         Creswell Urban Renewal         508.16         0.00         508.61           50-5130         City of Tegene         613,383.81         0.00         15,382.25           50-5031         Eugene Urban Renewal Downtown         11,542.25         0.00         17,719.11           50-5032         Eugene Urban Renewal Riverfront         17,19.11         0.00         17,719.11           50-5035         City of Florence         13,111.80         0.00         13,111.80           50-5035         City of Florence         13,111.80         0.00         15,148.60           50-5045         City of Florence         13,111.80         0.00         3,311.80           50-5045         City of Springfield         165,187.82         0.00         3,357.82 </td <td>45-4052</td> <td>Bethel School District 52</td> <td>,</td> <td></td> <td>0.00</td> <td>80,660.30</td>	45-4052	Bethel School District 52	,		0.00	80,660.30
67-6705         Blue River Water District         90.81         0.00         90.81           50-5005         City of Coburg         3.946.10         0.00         3.946.10           50-5006         Coburg Urban Renewal         1.905.01         0.00         2.4075.51           50-5010         City of Catese Grove         24.075.50         0.11         0.00         2.905.01           50-5015         City of Creswell Urban Renewal         5.066.22         0.00         5.066.22           50-5016         Creswell Urban Renewal         5.066.22         0.00         5.08.16           50-5036         City of Florence         613.38.81         0.00         613.38.81           50-5031         Eugene Urban Renewal Downtown         11,542.25         0.00         11,542.25           50-5035         City of Florence         13,118.00         0.00         13,111.80           50-5035         City of Florence         13,118.00         0.00         15,148.60           50-5045         City of Plurciton City         15,148.60         0.00         25,378.2           50-5055         City of Plurciton City         15,148.60         0.00         3,537.82           50-5056         City of Vakridge         5,357.82         0.00         6,51.	47-4521	Bethel School District 52 Bond	27,494.51		0.00	27,494.51
50-5005         City of Coburg         3,946,10         0.00         3,946,10           50-5006         Coburg Urban Renewal         1,905,01         0.00         1,905,01           50-5010         City of Cottage Grove         24,075,50         0.11         0.00         24,075,61           50-5015         City of Cottage Grove         5,066,22         0.00         5,066,22         0.00         5,066,22         0.00         508,16           50-5016         Creswell Urban Renewal         613,383,81         0.00         613,838,81         0.00         613,838,81         0.00         613,838,81         0.00         613,838,81         0.00         613,838,81         0.00         613,838,81         0.00         613,838,81         0.00         613,838,81         0.00         613,781,81         0.00         613,781,81         0.00         613,781,81         0.00         613,781,81         0.00         613,781,81         0.00         613,781,81         0.00         613,781,81         0.00         613,781,81         0.00         613,781,81         0.00         613,781,81         0.00         613,781,81         0.00         613,781,81         0.00         613,781,81         0.00         0.51,185,00         0.00         50,552         City of Lowell         836,80	45-4090	Blachly School District	1,567.20		76,965.84	78,533.04
50-5006         Coburg Urban Renewal         1,905.01         0.00         1,905.01           50-5010         City of Cottage Grove         24,075.50         0.11         0.00         24,075.61           50-5015         City of Creswell         5,066.22         0.00         5,066.22           50-5160         Creswell Urban Renewal         508.16         0.00         508.61           50-5030         City of Eugene         613,383.81         0.00         613,383.81           50-5031         Eugene Urban Renewal Downtown         11,542.25         0.00         17,719.11           50-5033         Eugene Urban Renewal Riverfront         17,719.11         0.00         13,111.80           50-5043         City of Florence         13,111.80         0.00         13,111.80           50-5045         City of Florence         13,111.80         0.00         15,148.60           50-5040         City of Lowell         836.80         0.00         836.80           50-5050         City of Cakridge         5,357.82         0.00         5,357.82           50-5055         City of Springfield         165,187.82         0.00         65,187.82           50-5056         City of Springfield Downtown UR         7,992.20         0.00         63,2	67-6705	Blue River Water District	90.81		0.00	90.81
50-5010         City of Cottage Grove         24,075.50         0.11         0.00         24,075.61           50-5015         City of Creswell         5,066.22         0.00         5,066.22           50-5106         Creswell Urban Renewal         508.16         0.00         508.16           50-5030         City of Eugene         613,383.81         0.00         613,583.81           50-5031         Eugene Urban Renewal Roward Riverfront         17,719.11         0.00         11,542.25           50-5035         City of Florence         13,111.80         0.00         13,111.80           50-5040         City of Junction City         15,148.60         0.00         13,114.80           50-5055         City of Lowell         836.80         0.00         15,148.60           50-5050         City of Oakridge         5,357.82         0.00         5,357.82           50-5050         City of Dakridge         5,357.82         0.00         65,187.82           50-5050         City of Poakridge         6,451.03         0.00         65,187.82           50-5050         City of Wenda         8,240.97         0.00         65,187.82           50-5065         City of Westfir         623.06         0.00         0.0         23,06	50-5005	City of Coburg	3,946.10		0.00	3,946.10
50-5015 Octiv of Creswell Urban Renewal         5,066.22 Octive Octi	50-5006	Coburg Urban Renewal	1,905.01		0.00	1,905.01
50-5100         Creswell Urban Renewal         508.16         0.00         508.16           50-5030         City of Eugene         613,383.81         0.00         613,383.81           50-5031         Eugene Urban Renewal Riverfront         11,742.25         0.00         11,542.25           50-5033         Eugene Urban Renewal Riverfront         17,719.11         0.00         17,719.11           50-5045         City of Florence         13,111.80         0.00         15,148.60           50-5040         City Of Junction City         15,148.60         0.00         83.68           50-5045         City of Lowell         836.80         0.00         83.68.80           50-5050         City of Chavidge         5,357.82         0.00         653.78.22           50-5055         City of Springfield         165,187.82         0.00         165,187.82           50-5056         Springfield Downtown UR         7,992.20         0.00         6451.03           50-5060         City of Veneta         8,240.97         0.00         8,240.97           50-5065         City of Westfir         623.06         0.00         0.23.78           45-4040         Creswell School District 40         23,743.33         0.00         3,372.01	50-5010	City of Cottage Grove	24,075.50	0.11	0.00	24,075.61
50-5030						
50-5031         Eugene Urban Renewal Downtown         11,542.25         0.00         11,749.11         0.00         17,719.11           50-5033         Eugene Urban Renewal Riverfront         13,111.80         0.00         13,111.80           50-5035         City of Florence         13,111.80         0.00         15,148.60           50-5040         City of Lowell         836.80         0.00         836.80           50-5050         City of Oakridge         5,357.82         0.00         165,187.82           50-5057         Glenwood Urban Renewal Dist.         6,451.03         0.00         6,451.03           50-5057         Glenwood Urban Renewal Dist.         6,451.03         0.00         6,451.03           50-5058         City of Springfield Downtown UR         7,992.20         0.00         6,451.03           50-5060         City of Westfir         623.06         0.00         8,240.97           50-5061         City of Westfir         623.06         0.00         8,240.97           50-5062         City of Westfir         623.06         0.00         3,372.01           60-6008         Coburg Rural Fire Protection District Go         23,743.33         0.00         23,743.33           67-6707         Creswell School District 40	50-5160		508.16		0.00	508.16
50-5033         Eugene Urban Renewal Riverfront         17,719.11         0.00         17,719.11           50-5035         City of Florence         13,111.80         0.00         13,111.80           50-5040         City of Junction City         15,148.60         0.00         15,148.60           50-5045         City of Lowell         836.80         0.00         535.80           50-5050         City of Oakridge         5,357.82         0.00         165,187.82           50-5055         City of Springfield         6451.03         0.00         6451.03           50-5057         Glenwood Urban Renewal Dist.         6,451.03         0.00         6451.03           50-5056         Springfield Downtown UR         7,992.20         0.00         7,992.20           50-5065         City of Westfir         623.06         0.00         8240.97           50-5065         City of Westfir         623.06         0.00         8240.97           50-5065         City of Westfir         3,372.01         0.00         8,240.97           50-5065         City of Westfir         823.06         0.00         8,240.97           50-5065         City of Westfir         8,90         0.00         8,240.91           60-6080 <t< td=""><td></td><td></td><td></td><td></td><td></td><td></td></t<>						
50-5035         City of Florence         13,111.80         0.00         13,111.80           50-5040         City of Junction City         15,148.60         0.00         15,148.60           50-5045         City of Lowell         836.80         0.00         836.80           50-5050         City of Oakridge         5,357.82         0.00         15,187.82           50-5055         City of Springfield         165,187.82         0.00         6,451.03           50-5056         Springfield Downtown UR         7,992.20         0.00         6,451.03           50-5056         Springfield Downtown UR         7,992.20         0.00         7,992.20           50-5060         City of Veneta         8,240.97         0.00         8,240.97           50-5065         City of Westfir         623.06         0.00         3,372.01           60-6008         Coburg Rural Fire Protection District         3,372.01         0.00         3,372.01           62-6008         Coburg Rural Fire Protection District         8.99         0.00         8.99           45-4040         Creswell School District 40         23,743.33         0.00         23,743.33           67-6707         Creswell Water Control District         8.99         0.00         8.99 </td <td></td> <td>_</td> <td>· · · · · · · · · · · · · · · · · · ·</td> <td></td> <td></td> <td></td>		_	· · · · · · · · · · · · · · · · · · ·			
50-5040         City of Junction City         15,148.60         0.00         15,148.60           50-5045         City of Lowell         836.80         0.00         836.80           50-5050         City of Oakridge         5,357.82         0.00         5,357.82           50-5055         City of Springfield         165,187.82         0.00         165,187.82           50-5057         Glenwood Urban Renewal Dist.         6,451.03         0.00         6,451.03           50-5056         Springfield Downtown UR         7,992.20         0.00         7,992.20           50-5060         City of Veneta         8,240.97         0.00         8,240.97           50-5065         City of Westfir         623.06         0.00         623.06           60-6008         Coburg Rural Fire Protection District         3,372.01         0.00         3,372.01           62-6008         Coburg Rural Fire Protection District         3,372.01         0.00         1,33           45-4040         Creswell School District 40         23,743.33         0.00         23,743.33           67-6707         Creswell Water Control District         8.99         0.00         8,99           45-4066         Crow-Applegate-Lorane School District 79         6,194.44         0.00						
50-5045         City of Lowell         836.80         0.00         836.80           50-5050         City of Oakridge         5,357.82         0.00         5,357.82           50-5055         City of Springfield         165,187.82         0.00         165,187.82           50-5057         Glenwood Urban Renewal Dist.         6,451.03         0.00         6,451.03           50-5056         Springfield Downtown UR         7,992.20         0.00         7,992.20           50-5060         City of Veneta         8,240.97         0.00         8,240.97           50-5065         City of Westfir         623.06         0.00         623.06           60-6008         Coburg Rural Fire Protection District         3,372.01         0.00         3,372.01           62-6008         Coburg Rural Fire Protection District - BOND         1.35         0.00         1.35           45-4040         Creswell School District 40         23,743.33         0.00         23,743.33           45-4066         Crow-Applegate-Lorane School District 66         9,016.33         0.00         9,016.33           95-0000         Lane Education Service District         36,642.95         0.00         3,842.05         40,485.00           45-4071         Lowell School District 71         <						
50-5050         City of Oakridge         5,357.82         0.00         5,357.82           50-5055         City of Springfield         165,187.82         0.00         165,187.82           50-5057         Glenwood Urban Renewal Dist.         6,451.03         0.00         6,451.03           50-5056         Springfield Downtown UR         7,992.20         0.00         7,992.20           50-5060         City of Veneta         8,240.97         0.00         8,240.97           50-5065         City of Westfir         623.06         0.00         623.06           60-6008         Coburg Rural Fire Protection District         3,372.01         0.00         3,372.01           62-6008         Coburg Rural Fire Protection District - BOND         1.35         0.00         1.35           45-4040         Creswell School District 40         23,743.33         0.00         23,743.33           67-6707         Creswell Water Control District         8.99         0.00         8.99           45-4066         Crow-Applegate-Lorane School District 66         9,016.33         0.00         9,016.33           05-0000         Lane Education Service District         36,642.95         0.00         3,842.05         40,485.00           45-4071         Lowell School District 79J<						
50-5055         City of Springfield         165,187.82         0.00         165,187.82           50-5057         Glenwood Urban Renewal Dist.         6,451.03         0.00         6,451.03           50-5056         Springfield Downtown UR         7,992.20         0.00         7,992.20           50-5060         City of Veneta         8,240.97         0.00         8,240.97           50-5065         City of Westfir         623.06         0.00         623.06           60-6008         Coburg Rural Fire Protection District         3,372.01         0.00         3,372.01           62-6008         Coburg Rural Fire Protection District 40         23,743.33         0.00         23,743.33           45-4040         Creswell Water Control District         8.99         0.00         8.99           45-4066         Crow-Applegate-Lorane School District 66         9,016.33         0.00         9,016.33           05-0000         Lane Education Service District         36,642.95         0.00         3,842.05         40,485.00           45-4071         Lowell School District 791         6,194.44         0.00         6,194.44           68-9010         Dearborn Island Water Control         0.05         0.00         0.05           60-6020         Dexter Rural Fire P						
50-5057 50-5056         Glenwood Urban Renewal Dist. 50-5056         6,451.03 50-5056         0.00 50-506         6,451.03 50-5060         0.00 50-5060         6,451.03 50-5065         0.00 50-5065         6,451.03 50-5065         0.00 50-5065         0.00 50-5065         0.00 50-5065         0.00 50-5065         0.00 50-5065         0.00 50-5065         0.00 50-5066         0.00 50-5066         0.00 50-5066         0.00 50-5066         0.00 50-5066         0.00 50-5066         0.00 50-5066         0.00 50-5066         0.00 50-5060         0						
50-5056         Springfield Downtown UR         7,992.20         0.00         7,992.20           50-5060         City of Veneta         8,240.97         0.00         8,240.97           50-5065         City of Westfir         623.06         0.00         623.06           60-6008         Coburg Rural Fire Protection District         3,372.01         0.00         3,372.01           62-6008         Coburg Rural Fire Protection District - BOND         1.35         0.00         1.35           45-4040         Creswell School District 40         23,743.33         0.00         23,743.33           67-6707         Creswell Water Control District         8.99         0.00         8.99           45-4066         Crow-Applegate-Lorane School District 66         9,016.33         0.00         9,016.33           05-0000         Lane Education Service District         36,642.95         0.00         3,842.05         40,485.00           45-4071         Lowell School District 79         6,194.44         0.00         7,523.51           45-4079         Marcola School District 79J         6,194.44         0.00         6,194.44           68-9010         Dearborn Island Water Control         0.05         0.00         0.05           60-6020         Dexter Rural Fire Pro						
50-5065         City of Westfir         623.06         0.00         623.06           60-6008         Coburg Rural Fire Protection District         3,372.01         0.00         3,372.01           62-6008         Coburg Rural Fire Protection District - BOND         1.35         0.00         1.35           45-4040         Creswell School District 40         23,743.33         0.00         23,743.33           67-6707         Creswell Water Control District         8.99         0.00         8.99           45-4066         Crow-Applegate-Lorane School District 66         9,016.33         0.00         9,016.33           05-0000         Lane Education Service District         36,642.95         0.00         3,842.05         40,485.00           45-4071         Lowell School District 71         7,523.51         0.00         7,523.51           45-4079         Marcola School District 79J         6,194.44         0.00         6,194.44           68-9010         Dearborn Island Water Control         0.05         0.00         0.05           60-6020         Dexter Rural Fire Protection District         2,246.02         0.00         2,246.02           74-0000         Dexter Sanitary Dist.         84.48         0.00         631,764.69           69-6925         F						
60-6008         Coburg Rural Fire Protection District         3,372.01         0.00         3,372.01           62-6008         Coburg Rural Fire Protection District - BOND         1.35         0.00         1.35           45-4040         Creswell School District 40         23,743.33         0.00         23,743.33           67-6707         Creswell Water Control District         8.99         0.00         8.99           45-4066         Crow-Applegate-Lorane School District 66         9,016.33         0.00         9,016.33           05-0000         Lane Education Service District         36,642.95         0.00         3,842.05         40,485.00           45-4071         Lowell School District 71         7,523.51         0.00         7,523.51           45-4079         Marcola School District 79J         6,194.44         0.00         6,194.44           68-9010         Dearborn Island Water Control         0.05         0.00         0.05           60-6020         Dexter Rural Fire Protection District         2,246.02         0.00         2,246.02           74-0000         Dexter Sanitary Dist.         84.48         0.00         1,900.55           45-4004         Eugene School District 4J         631,764.69         0.00         631,764.69           69-6925 <td>50-5060</td> <td>City of Veneta</td> <td>8,240.97</td> <td></td> <td>0.00</td> <td>8,240.97</td>	50-5060	City of Veneta	8,240.97		0.00	8,240.97
62-6008         Coburg Rural Fire Protection District - BOND         1.35         0.00         1.35           45-4040         Creswell School District 40         23,743.33         0.00         23,743.33           67-6707         Creswell Water Control District         8.99         0.00         8.99           45-4066         Crow-Applegate-Lorane School District 66         9,016.33         0.00         9,016.33           05-0000         Lane Education Service District         36,642.95         0.00         3,842.05         40,485.00           45-4071         Lowell School District 71         7,523.51         0.00         7,523.51           45-4079         Marcola School District 79J         6,194.44         0.00         6,194.44           68-9010         Dearborn Island Water Control         0.05         0.00         0.05           60-6020         Dexter Rural Fire Protection District         2,246.02         0.00         2,246.02           74-0000         Dexter Sanitary Dist.         84.48         0.00         84.48           60-6028         Eugene Rural Fire Protection District         1,900.55         0.00         1,900.55           45-4004         Eugene School District 4J         631,764.69         0.00         631,764.69           69-6925	50-5065	City of Westfir	623.06		0.00	623.06
45-4040         Creswell School District 40         23,743.33         0.00         23,743.33           67-6707         Creswell Water Control District         8.99         0.00         8.99           45-4066         Crow-Applegate-Lorane School District 66         9,016.33         0.00         9,016.33           05-0000         Lane Education Service District         36,642.95         0.00         3,842.05         40,485.00           45-4071         Lowell School District 71         7,523.51         0.00         7,523.51           45-4079         Marcola School District 79J         6,194.44         0.00         6,194.44           68-9010         Dearborn Island Water Control         0.05         0.00         0.05           60-6020         Dexter Rural Fire Protection District         2,246.02         0.00         2,246.02           74-0000         Dexter Sanitary Dist.         84.48         0.00         84.48           60-6028         Eugene Rural Fire Protection District         1,900.55         0.00         1,900.55           45-4004         Eugene School District 4J         631,764.69         0.00         631,764.69           69-6925         Fern Ridge Library District         3,504.36         1,559.23         5,063.59           45-4028	60-6008		3,372.01			3,372.01
67-6707         Creswell Water Control District         8.99         0.00         8.99           45-4066         Crow-Applegate-Lorane School District 66         9,016.33         0.00         9,016.33           05-0000         Lane Education Service District         36,642.95         0.00         3,842.05         40,485.00           45-4071         Lowell School District 71         7,523.51         0.00         7,523.51           45-4079         Marcola School District 79J         6,194.44         0.00         6,194.44           68-9010         Dearborn Island Water Control         0.05         0.00         0.05           60-6020         Dexter Rural Fire Protection District         2,246.02         0.00         2,246.02           74-0000         Dexter Sanitary Dist.         84.48         0.00         84.48           60-6028         Eugene Rural Fire Protection District         1,900.55         0.00         1,900.55           45-4004         Eugene School District 4J         631,764.69         0.00         631,764.69           69-6925         Fern Ridge Library District         3,504.36         1,559.23         5,063.59           45-4028         Fern Ridge School District 28J         33,164.31         14,750.32         47,914.63	62-6008	Coburg Rural Fire Protection District - BOND	1.35		0.00	1.35
45-4066         Crow-Applegate-Lorane School District 66         9,016.33         0.00         9,016.33           05-0000         Lane Education Service District         36,642.95         0.00         3,842.05         40,485.00           45-4071         Lowell School District 71         7,523.51         0.00         7,523.51           45-4079         Marcola School District 79J         6,194.44         0.00         6,194.44           68-9010         Dearborn Island Water Control         0.05         0.00         0.05           60-6020         Dexter Rural Fire Protection District         2,246.02         0.00         2,246.02           74-0000         Dexter Sanitary Dist.         84.48         0.00         84.48           60-6028         Eugene Rural Fire Protection District         1,900.55         0.00         1,900.55           45-4004         Eugene School District 4J         631,764.69         0.00         631,764.69           69-6925         Fern Ridge Library District         3,504.36         1,559.23         5,063.59           45-4028         Fern Ridge School District 28J         33,164.31         14,750.32         47,914.63	45-4040	Creswell School District 40	23,743.33		0.00	23,743.33
05-0000         Lane Education Service District         36,642.95         0.00         3,842.05         40,485.00           45-4071         Lowell School District 71         7,523.51         0.00         7,523.51           45-4079         Marcola School District 79J         6,194.44         0.00         6,194.44           68-9010         Dearborn Island Water Control         0.05         0.00         0.05           60-6020         Dexter Rural Fire Protection District         2,246.02         0.00         2,246.02           74-0000         Dexter Sanitary Dist.         84.48         0.00         84.48           60-6028         Eugene Rural Fire Protection District         1,900.55         0.00         1,900.55           45-4004         Eugene School District 4J         631,764.69         0.00         631,764.69           69-6925         Fern Ridge Library District         3,504.36         1,559.23         5,063.59           45-4028         Fern Ridge School District 28J         33,164.31         14,750.32         47,914.63	67-6707	Creswell Water Control District	8.99		0.00	8.99
45-4071       Lowell School District 71       7,523.51       0.00       7,523.51         45-4079       Marcola School District 79J       6,194.44       0.00       6,194.44         68-9010       Dearborn Island Water Control       0.05       0.00       0.05         60-6020       Dexter Rural Fire Protection District       2,246.02       0.00       2,246.02         74-0000       Dexter Sanitary Dist.       84.48       0.00       84.48         60-6028       Eugene Rural Fire Protection District       1,900.55       0.00       1,900.55         45-4004       Eugene School District 4J       631,764.69       0.00       631,764.69         69-6925       Fern Ridge Library District       3,504.36       1,559.23       5,063.59         45-4028       Fern Ridge School District 28J       33,164.31       14,750.32       47,914.63	45-4066	Crow-Applegate-Lorane School District 66	9,016.33		0.00	9,016.33
45-4079       Marcola School District 79J       6,194.44       0.00       6,194.44         68-9010       Dearborn Island Water Control       0.05       0.00       0.05         60-6020       Dexter Rural Fire Protection District       2,246.02       0.00       2,246.02         74-0000       Dexter Sanitary Dist.       84.48       0.00       84.48         60-6028       Eugene Rural Fire Protection District       1,900.55       0.00       1,900.55         45-4004       Eugene School District 4J       631,764.69       0.00       631,764.69         69-6925       Fern Ridge Library District       3,504.36       1,559.23       5,063.59         45-4028       Fern Ridge School District 28J       33,164.31       14,750.32       47,914.63	05-0000	Lane Education Service District	36,642.95	0.00	3,842.05	40,485.00
68-9010         Dearborn Island Water Control         0.05         0.00         0.05           60-6020         Dexter Rural Fire Protection District         2,246.02         0.00         2,246.02           74-0000         Dexter Sanitary Dist.         84.48         0.00         84.48           60-6028         Eugene Rural Fire Protection District         1,900.55         0.00         1,900.55           45-4004         Eugene School District 4J         631,764.69         0.00         631,764.69           69-6925         Fern Ridge Library District         3,504.36         1,559.23         5,063.59           45-4028         Fern Ridge School District 28J         33,164.31         14,750.32         47,914.63	45-4071	Lowell School District 71	7,523.51		0.00	7,523.51
60-6020         Dexter Rural Fire Protection District         2,246.02         0.00         2,246.02           74-0000         Dexter Sanitary Dist.         84.48         0.00         84.48           60-6028         Eugene Rural Fire Protection District         1,900.55         0.00         1,900.55           45-4004         Eugene School District 4J         631,764.69         0.00         631,764.69           69-6925         Fern Ridge Library District         3,504.36         1,559.23         5,063.59           45-4028         Fern Ridge School District 28J         33,164.31         14,750.32         47,914.63	45-4079	Marcola School District 79J	6,194.44		0.00	6,194.44
74-0000       Dexter Sanitary Dist.       84.48       0.00       84.48         60-6028       Eugene Rural Fire Protection District       1,900.55       0.00       1,900.55         45-4004       Eugene School District 4J       631,764.69       0.00       631,764.69         69-6925       Fern Ridge Library District       3,504.36       1,559.23       5,063.59         45-4028       Fern Ridge School District 28J       33,164.31       14,750.32       47,914.63	68-9010	Dearborn Island Water Control	0.05		0.00	0.05
60-6028         Eugene Rural Fire Protection District         1,900.55         0.00         1,900.55           45-4004         Eugene School District 4J         631,764.69         0.00         631,764.69           69-6925         Fern Ridge Library District         3,504.36         1,559.23         5,063.59           45-4028         Fern Ridge School District 28J         33,164.31         14,750.32         47,914.63	60-6020	Dexter Rural Fire Protection District	2,246.02		0.00	2,246.02
45-4004       Eugene School District 4J       631,764.69       0.00       631,764.69         69-6925       Fern Ridge Library District       3,504.36       1,559.23       5,063.59         45-4028       Fern Ridge School District 28J       33,164.31       14,750.32       47,914.63	74-0000	Dexter Sanitary Dist.	84.48		0.00	84.48
69-6925       Fern Ridge Library District       3,504.36       1,559.23       5,063.59         45-4028       Fern Ridge School District 28J       33,164.31       14,750.32       47,914.63	60-6028	Eugene Rural Fire Protection District	1,900.55		0.00	1,900.55
45-4028 Fern Ridge School District 28J 33,164.31 14,750.32 47,914.63	45-4004	Eugene School District 4J	631,764.69		0.00	631,764.69
	69-6925	Fern Ridge Library District	3,504.36		1,559.23	5,063.59
68-6830 Fertile District Improvement 0.08 0.00 0.08	45-4028	Fern Ridge School District 28J	33,164.31		14,750.32	47,914.63
	68-6830	Fertile District Improvement	0.08		0.00	0.08



Fund-Code	District Name	Tax Distribution	CG UR Taxes	Forest Product  Revenue	<u>Total</u>
50-5043	Florence Urban Renewal	3,263.88	CG CH Taxes	0.00	3,263.88
67-6710	Glenwood Water District	763.43		0.00	763.43
60-6048	Pleasant Hill - Goshen Rural Fire Protection District	4,755.69		0.00	4,755.69
45-4155	Harrisburg School District 7	878.11		0.00	878.11
47-4111	HARRISBURG SCHOOL DISTRICT	279.54		0.00	279.54
60-6034	Hazeldell Fire District	776.18		0.00	776.18
67-6715	Heceta Water District	1.96		0.00	1.96
60-6036	Junction City Rural Fire Protection District	7,106.84		0.00	7,106.84
45-4069	Junction City School District 69	36,611.62		0.00	36,611.62
68-6835	Junction City Water Control District	1,481.72		0.00	1,481.72
68-6836	Junction City Water Control District-SPECIAL	180.32		0.00	180.32
60-6039	Lake Creek Rural Fire Protection District	600.36		0.00	600.36
48-4180	Lane Community College	157,546.83	0.01	16,320.09	173,866.93
24-1789	LANE COUNTY General Fund	212,125.00	0.02	44,453.69	256,578.71
24-1900	LANE COUNTY General Fund (Late file penalty)	1,977.92		0.00	1,977.92
290-1706	Lane County Local Option	92,069.85		9,467.41	101,537.26
295-3626	Lane County Parks Local Option	23,945.55		2,754.15	26,699.70
36-1706	Lane County General Obligation Bonds	64.65		0.00	64.65
56-0000	CAFR Interest Tier 1	30,196.53		0.00	30,196.53
56-0001	CAFR Interest Tier 2	8,750.15		0.00	8,750.15
24-1000	PREPAYMENTS	201,352.20		0.00	201,352.20
24-1001	REFUNDS & OVER/SHORT	-783,607.16		0.00	(783,607.16)
24-0000	LC - REVENUE	-880.88		0.00	(880.88)
24-0109	Lane County Misc Fees	17,926.41		0.00	17,926.41
60-6040	Lane Fire Authority	27,326.56		0.00	27,326.56
60-6030	Lane County Fire District #1	49.70		0.00	49.70
69-6950	Lane Library District	2,112.07		0.00	2,112.07
45-4143	Lincoln County School District 143	1,197.81		0.00	1,197.81
45-4165	Lincoln County School District 165	0.01		0.00	0.01
45-4170	Linn-Benton-Lincoln ESD	145.87		0.00	145.87
60-6042	Lorane Rural Fire Protection District	530.54		0.00	530.54
60-6044	Lowell Rural Fire Protection District	2,648.30		0.00	2,648.30
60-6060	Mapleton Fire Department	434.73		0.00	434.73
45-4032	Mapleton School District 32	4,292.39		0.00	4,292.39
67-6725	Marcola Water District	62.09		0.00	62.09
60-6072	McKenzie Fire & Rescue	7,399.97		0.00	7,399.97
67-6727	McKenzie Palisades Water Supply Corp	29.06		0.00	29.06
45-4068	McKenzie School District 68	8,385.51		0.00	8,385.51
60-6045	Mohawk Valley Rural Fire Protection District	3,904.06		0.00	3,904.06
60-6046	Monroe Rural Fire Protection District	141.96		0.00	141.96
45-4102	Monroe School District 1J	381.08		0.00	381.08
45-4076	Oakridge School District 76	7,790.50		0.00	7,790.50



Fund-Code	District Name	Tax Distribution	CG UR Taxes	Forest Product Revenue	<u>Total</u>
55-0000 55-0001 55-0002	Oregon Dept. of Forestry Oregon Dept. of Forestry Oregon Dept. of Forestry	1,470.73 1,423.02 2,555.01		0.00 0.00 0.00	1,470.73 1,423.02 2,555.01
55-0003	Oregon Dept. of Forestry	2,692.74		0.00	2,692.74
57-0000	Manufactured Structure Ombudsman Fee	203.83		0.00	203.83
242-5766	Lane County Ext Svc Local Option - OSU	4,674.21		481.97	5,156.18
45-4001	Pleasant Hill School District 1	21,053.77		0.00	21,053.77
75-0000	Port of Siuslaw	1,597.78		2,223.46	3,821.24
67-6735	Rainbow Water & Fire District	7,267.82		0.00	7,267.82
70-7010	River Road Park & Rec District	9,277.38		0.00	9,277.38
68-6845	River Road Water Control Subdistrict 1	6.57		0.00	6.57
67-6740	River Road Water District	4,838.64		0.00	4,838.64
60-6052	Santa Clara Rural Fire Protection District	5,104.67		0.00	5,104.67
67-6900	Shangri La Water District	259.60		0.00	259.60
69-6975	Siuslaw Public Library District	4,915.46		0.00	4,915.46
60-6056	Siuslaw Rural Fire Protection District	13,273.54		0.00	13,273.54
45-4097	Siuslaw School District 97J	43,299.07		0.00	43,299.07
60-6065 60-6064 60-6012	South Lane Co. Fire & Rescue South Lane Co. Fire Protection District South Lane Co. Fire & Rescue(Creswell RFPD)	15,264.56 0.21 0.17	0.02	0.00 0.00 0.00	15,264.58 0.21 0.17
45-4045	South Lane School District 45J	50,087.63	0.11	0.00	50,087.74
45-4019	Springfield School District 19	165,597.98		0.00	165,597.98
60-6068	Swisshome Deadwood Rural Fire Protection District	375.99		0.00	375.99
60-6075	Upper McKenzie Rural Fire Protection District	1,101.93		0.00	1,101.93
68-6885	Upper Willamette Soil and Water District	10,624.82		1,033.61	11,658.43
50-5061	Veneta Urban Renewal Agency	4,022.90		0.00	4,022.90
65-0000	Western Lane Ambulance District	7,732.66		0.00	7,732.66
60-6080	Willakenzie Rural Fire Protection District	2,813.36		0.00	2,813.36
70-7020	Willamalane Park & Rec District	53,469.94		0.00	53,469.94
60-6084	Zumwalt Rural Fire Protection District	1,536.37		0.00	1,536.37
<u>Total</u>		\$ 2,292,415.08	\$ 0.27	173,851.82	2,466,267.17

#### **City of Cottage Grove Urban Renewal Distribution**

Taxing District		Percent of Total	Amount stributed
Lane County	24-1789	7.7604103%	\$ 0.02
Lane County Bond	24-1709	0.9488338%	-
City of Cottage Grove	50-5010	37.6645500%	0.11
Lane Community College	48-4180	3.7800708%	0.01
LCC Bond	40-4100	1.5868848%	-
Lane ESD	05-0000	1.3628038%	-
South Lane School Dist.	45-4045	29.0218586%	80.0
South Lane SD Bond	40-4040	11.5642936%	0.03
South Lane RFPD	60-6065	6.3102943%	0.02
			\$ 0.27

Any amount collected for the Row River Urban Renewal that pertains to your district Has been added to the Fund Revenue Distribution for your LGP or Bank Deposit Total.

### Distribute the forest product revenue as follows:

## Pay to the following taxing Districts:

<u>AMOUNT</u>
14,750.32 76,965.84
16,320.09 3,842.05 1,033.61 2,223.46 481.97 1,559.23 117,176.57
44,453.69 9,467.41 2,754.15 50,473.11 107,148.36 224,324.93

VenderName	Cur Doc No Invoice Desc	Project No	LT_Amt	Legal_Desc
Lane County Treasurer	CRR05608 ART03527-ORIGINV	W00782	160,530.81	Section(s) 14 of T16S R8W W.M.
Lane County Treasurer	CRR05612 ART03513-ORIGINV	W00844	34,219.06	Section(s) 6 of T17S R7W W.M.
Lane County Treasurer	CRR06104 ARL03545-ORIGINV	3LEASE	3,984.38	T17S-R8W-26
Lane County Treasurer	CRR06150 ART03560-ORIGINV	W00782	25,590.68	Section(s) 14 of T16S R8W W.M.
Lane County Treasurer Tota			224,324.93	



District	Fund	Account	Description	Year	Period Revenue
LANE C	OUNTY				
	24-1789		_		
		24-1789-27101	Revenue	2023	\$188,781.08
				2022	\$15,760.41
				2021	\$3,804.59
				2020	\$2,012.94
				2019	(\$1,284.44)
				2018	(\$361.46)
				2017	(\$78.65)
				2016	\$3.76
				2015 2014	\$100.74 \$151.36
				2013	\$83.31
				2013	\$80.57
				2012	\$81.39
				2010	\$3.15
				2009	\$5.65
				2009	\$7.33
				2007	\$7.48
				2006	\$7.46 \$7.34
				2005	\$7.03
				2002	\$14.86
		24-1789-27102	Interest Revenue	2023	\$657.41
		24-1700-27102	merest revenue	2022	\$1,561.33
				2021	\$935.07
				2020	\$902.36
				2019	(\$79.85)
				2018	\$34.65
				2017	(\$47.94)
				2016	\$2.80
				2015	\$83.86
				2014	\$139.96
				2013	\$84.65
				2012	\$4.06
				2011	\$6.92
				2010	\$4.29
				2009	\$8.16
				2008	\$11.44
				2007	\$12.36
				2006	\$12.89
				2005	\$13.09
				2002	(\$4.20)
		24-1789-27103	Refund Interest Revenue	2024	(\$1,406.75)
				Fund Total:	\$212,125.00
	24-1900	LATE FILING PENALTIES 24-1900-27101	Revenue	2023	\$1,744.76
		Z <del>1-</del> 1300-21101	Veveline	2023	\$1,744.76 \$161.39
				2022	\$33.12
				2020	\$20.28
				2019	\$20.28 (\$11.19)
				2018	(\$2.93)
				2017	(\$0.57)
				2016	\$0.03
				20.0	Ψ0.00





District	Fund	Account	Description	Year	Period Revenue
		24-1900-27101	Revenue	2015	\$0.69
				2014	\$1.06
				2013	\$0.59
				2012	\$0.59
				2011	\$0.69
				2010	\$0.02
				2009	\$0.05
				2008	\$0.05
				2007	\$0.06
				2006	\$0.05
				2005	\$0.06
				2002	\$0.09
		24-1900-27102	Interest Revenue	2023	\$6.11
				2022	\$15.97
				2021	\$8.14
				2020	\$9.11
				2019	(\$0.69)
				2018	\$0.27
				2017	(\$0.34)
				2016	\$0.02
				2015	\$0.58
				2014	\$0.99
				2013	\$0.60
				2012	\$0.03
				2011	\$0.06
				2010	\$0.04
				2009	\$0.08
				2008	\$0.10
				2007	\$0.11
				2006	\$0.10
				2005	\$0.11
				2002	(\$0.03)
		24-1900-27103	Refund Interest Revenue	2024	(\$12.33)
		24-1300-27 103	Refulld Interest Revenue		
	242-57	66015 LANE COUNTY EXT SVC LOCAL	OPTION	Fund Total:	\$1,977.92
		242-5766015-27101	Revenue	2023	\$4,176.30
				2022	\$348.46
				2021	\$83.98
				2020	\$23.82
				2019	(\$15.20)
				2018	(\$4.29)
				2017	(\$0.93)
				2016	\$0.04
		242-5766015-27102	Interest Revenue	2023	\$14.55
		212 07 000 10 27 102	interest revenue	2022	\$34.52
				2021	\$20.65
				2020	\$10.69
				2019	(\$0.95)
				2019	\$0.41
				2017	(\$0.56)
				2016	\$0.03
		242-5766015-27103	Refund Interest Revenue	2024	(\$17.31)
		Z <del>7</del> Z-3700013-Z7103	Veinin ilitelest veseilne	2024	(\$17.31)



290-1706-27101 Revenue 2023 \$82,033.81	District Fund	Account	Description	Year	Period Revenue
290-1706-27101   Revenue   2023   \$82,033.85				Fund Total:	\$4,674.21
2022 \$6,845.10 2021 \$1,649.57 2020 \$873.74 2019 \$557.14 2018 \$146.74 2017 \$23.55 2016 \$1.17 2015 \$43.44 2016 \$1.17 2017 \$23.55 2016 \$1.17 2017 \$23.55 2016 \$1.17 2017 \$23.55 2016 \$1.17 2017 \$20.17 2013 \$35.44 2014 \$65.07 2013 \$35.44 2014 \$65.07 2022 \$678.14 2021 \$405.44 2022 \$678.14 2020 \$391.66 2019 \$34.67 2010 \$34.67 2010 \$34.6	290-17	'06 LANE COUNTY LOCAL OPTION			
\$1,649.52		290-1706-27101	Revenue		\$82,033.87
\$873.74					\$6,845.10
2019 (\$557.16   2018 (\$146.74   2017 (\$23.55   2016   \$1.17   2015   \$43.44   2014   \$65.00   2013   \$35.44   2014   \$65.00   2013   \$35.44   2014   \$65.00   2013   \$35.44   2014   \$65.00   2013   \$35.44   2014   \$65.00   2013   \$35.44   2014   \$65.00   2012   \$678.14   2012   \$678.14   2012   \$678.14   2014   \$405.44   2019   \$34.67   2019   \$34.67   2019   \$34.67   2017   \$14.38   2016   \$0.00   \$0.					\$1,649.52
2018 (\$146.74   2017   (\$23.58   2016   \$1.11   2015   \$43.44   2014   \$65.00   2013   \$33.54   290-1706-27102   Interest Revenue   2023   \$285.68   2022   \$678.14   2021   \$405.40   2020   \$391.68   2019   \$34.67   2021   \$405.40   \$405.40   2021   \$405.40   2021   \$405.40   2021   \$405.40   2021   \$405.40   2021   \$405.40   2021   \$405.40   2021   \$405.40					
2017 (\$23.58)   2016   \$1.13   2015   \$43.44   2014   \$65.00   2013   \$35.40   2014   2015   \$43.44   2014   \$65.00   2013   \$35.40   2012   \$678.14   2022   \$678.14   2022   \$678.14   2021   \$405.40   2020   \$391.60   2019   \$34.60   2019   \$34.60   2019   \$34.60   2017   \$41.43   2017   \$41.43   2017   \$41.43   2016   \$40.84   2016					
2016 \$1.13 2015 \$43.46 2014 \$65.00 2013 \$35.44 290-1706-27102 Interest Revenue 2023 \$285.61 2022 \$678.14 2021 \$405.40 2020 \$391.60 2019 (\$34.6) 2017 (\$14.30 2016 \$0.84 2017 (\$14.30 2016 \$0.84 2017 (\$14.30 2016 \$0.84 2015 \$36.10 2014 \$60.10 2013 \$36.00 2014 \$60.10 2013 \$36.00 2014 \$60.00 2015 \$36.00 2016 \$0.84 2017 \$36.00 2017 \$36.00 2018 \$36.00 2019 \$36.00 2019 \$36.00 2010 \$36.00 2011 \$36.00 2012 \$36.00 2013 \$36.00 2014 \$60.00 2015 \$36.00 2016 \$0.84 2017 \$36.00 2018 \$36.00 2019 \$36.00 2019 \$36.00 2010 \$36					
2015 \$43.46 2014 \$65.00 2013 \$35.46 290-1706-27102 Interest Revenue 2023 \$285.61 2022 \$678.14 2021 \$405.46 2020 \$391.60 2019 (\$34.61 2017 (\$14.3) 2016 \$0.86 2015 \$36.16 2016 \$0.86 2015 \$36.16 2016 \$0.86 2017 \$405.46 2018 \$14.01 2017 \$14.30 2016 \$0.86 2015 \$36.16 2014 \$60.16 2013 \$36.00 2014 \$60.16 2015 \$36.00 2016 \$0.86 2017 \$36.00 2018 \$14.00 2019 \$36.00 2019 \$36.00 2010 \$36					
290-1706-27102 Interest Revenue 2023 \$285.63 290-1706-27102 Interest Revenue 2023 \$285.63 2022 \$678.14 2021 \$405.40 2020 \$391.63 2019 (\$34.61 2017 (\$14.33 2016 \$0.84 2015 \$36.16 2014 \$60.10 2015 \$36.16 2014 \$60.10 2013 \$360.00 2014 \$60.00 2015 \$360.00 2016 \$0.84 2017 \$360.00 2017 \$360.00 2018 \$360.00 2019 \$360.00 2010 \$360.00 20					
290-1706-27102 Interest Revenue 2023 \$285.68 2022 \$678.14 2021 \$405.46 2020 \$391.68 2019 (\$34.6* 2018 \$14.0* 2017 (\$14.3* 2016 \$0.8* 2015 \$36.16 2014 \$60.10 2013 \$36.00 2019 \$391.68 2010 \$391.68 2011 \$35.46 2011 \$35.60 2012 \$391.68 2013 \$36.00 2014 \$60.10 2013 \$36.00 2014 \$60.10 2015 \$36.00 2016 \$0.8* 2017 \$36.00 2018 \$36.00 2019 \$36.00 2010 \$36.00 201					
290-1706-27102 Interest Revenue 2023 \$285.68 2022 \$678.14 2021 \$405.46 2020 \$391.68 2019 (\$34.61 2017 (\$14.38 2016 \$0.84 2015 \$36.16 2014 \$60.10 2015 \$36.01 2016 \$0.84 2017 \$2015 \$36.01 2017 \$2015 \$36.01 2018 \$14.00 2018 \$14.00 2019 \$2018 \$14.00 2010 \$2018 \$14.00 2010 \$2018 \$14.00 2010 \$2018 \$36.00 2010 \$2018 \$36.00 2010 \$36.00					
2022 \$678.14 2021 \$405.40 2020 \$391.60 2019 (\$34.60 2018 \$14.00 2017 (\$14.30 2016 \$0.84 2015 \$36.10 2014 \$60.10 2013 \$36.00 2014 \$60.10 2013 \$36.00 2014 \$60.10 2015 \$36.00 2016 \$0.84 2017 \$92,069.85 2018 \$14.00 2019 \$392,069.85			_		
2021 \$405.40 2020 \$391.60 2019 (\$34.61 2018 \$14.07 2017 (\$14.30 2016 \$0.84 2015 \$36.10 2014 \$60.10 2014 \$60.10 2013 \$36.02 2014 \$60.10 2013 \$36.02 2015 \$36.02 2016 \$0.84 2017 \$2015 \$36.02 2018 \$14.07 2019 \$0.84 2019 \$0.84 2010 \$0.84 2010 \$0.84 2011 \$405.40 2011 \$405.40 2012 \$1010 \$1010		290-1706-27102	Interest Revenue		
2020 \$391.66 2019 (\$34.61 2018 \$14.07 2017 (\$14.36 2016 \$0.84 2015 \$36.16 2014 \$60.10 2013 \$36.02 2013 \$36.02 2013 \$36.02 2015 \$36.02 2014 \$60.10 2013 \$36.02 2015 \$36.02 2016 \$0.84 2017 \$2018 \$36.02 2018 \$14.07 2019 \$36.02 2019 \$391.66 2010 \$391.66 2011 \$92,069.86					
2019 (\$34.6° 2018 \$14.0° 2017 (\$14.36° 2016 \$0.84° 2015 \$36.16° 2014 \$60.10° 2013 \$36.0° 2013 \$36.0° 2013 \$36.0° 2014 \$60.10° 2013 \$36.0° 2014 \$60.10° 2015 \$36.10° 2016 \$0.84° 2017 \$92,069.86° 2018 \$14.0° 2019 \$14.0° 2010 \$14.3° 2011 \$36.0° 2012 \$36.0° 2013 \$36.0° 2013 \$36.0° 2014 \$60.0° 2013 \$36.0° 2014 \$60.0° 2015 \$36.0° 2016 \$92,069.86° 2017 \$92,069.86° 2018 \$14.0° 2018 \$14.0° 2018 \$14.0° 2019 \$14.0° 2016 \$14.3° 2016 \$0.84° 2017 \$36.0° 2016 \$0.84° 2015 \$36.0° 2016 \$0.84° 2017 \$36.0° 2018 \$14.0° 2018 \$14.0° 2019 \$14.3° 2019 \$14.3° 2010 \$36.0° 2011 \$36.0° 2012 \$36.0° 2013 \$36.0° 2014 \$60.0° 2015 \$36.0° 2016 \$36.0° 2016 \$36.0° 2016 \$36.0° 2017 \$36.0° 2018 \$36.0° 2019 \$36.0° 2019 \$36.0° 2019 \$36.0° 2010 \$3					
2018 \$14.00 2017 (\$14.38 2016 \$0.84 2015 \$36.16 2014 \$60.10 2013 \$36.02 2013 \$36.02 2013 \$36.02 2014 \$60.10 2013 \$36.02 2015 \$36.16 2014 \$60.10 2013 \$36.02 2015 \$36.02 2016 \$0.88 2017 \$92,069.88					
2017 (\$14.38 2016 \$0.84 2016 \$0.84 2015 \$36.10 2015 \$36.10 2014 \$60.10 2013 \$36.00 2013 \$36.00 2013 \$36.00 2014 \$60.00 \$1.00 \$					(\$34.61)
2016 \$0.84 2015 \$36.16 2014 \$60.10 2013 \$36.02 2013 \$36.02 2013 \$36.02 2014 \$60.10 2013 \$36.02 Fund Total: \$92,069.85					
2015 \$36.16 2014 \$60.10 2013 \$36.02 290-1706-27103 Refund Interest Revenue 2024 (\$609.00)  Fund Total: \$92,069.85					(\$14.38)
2014 \$60.10 2013 \$36.02 290-1706-27103 Refund Interest Revenue 2024 (\$609.00)  Fund Total: \$92,069.85					
290-1706-27103 Refund Interest Revenue 2024 (\$609.00)  Fund Total: \$92,069.85					
290-1706-27103 Refund Interest Revenue 2024 (\$609.0° Fund Total: \$92,069.85 295-3626290 LANE COUNTY PARKS LOCAL OPTION					
Fund Total: \$92,069.88					
295-3626290 LANE COUNTY PARKS LOCAL OPTION		290-1706-27103	Refund Interest Revenue		(\$609.01)
				Fund Total:	\$92,069.85
205 2626200 27101	295-36				
		295-3626290-27101	Revenue	2023	\$23,864.38
					\$83.08
		295-3626290-27103	Refund Interest Revenue		(\$1.91)
				Fund Total:	\$23,945.55
36-1706 LANE COUNTY - BOND	36-170		_		
		36-1706-27101	Revenue		\$12.45
					\$7.05
					\$7.02
					\$7.32
					\$0.28
					\$0.52
					\$0.69
					\$0.72
					\$0.75
					\$0.72
					\$1.95
		36-1706-27102	Interest Revenue		\$11.52
					\$7.17
					\$0.35
					\$0.63
					\$0.38
					\$0.75
					\$1.09
					\$1.19
2006 \$1.32				2006	\$1.32





OREGON	`		11011101-01-2024 10 01-31-2024		
District	Fund	Account	Description	Year	Period Revenue
		36-1706-27102	Interest Revenue	2005	\$1.33
				2002	(\$0.55)
				Fund Total	\$64.65
				District Total	<b>\$334,857.18</b>
				Totals by Year: 2024	(\$2,047.31)
				2023	\$301,647.19
				2022	\$25,405.32
				2021	\$6,940.47
				2020	\$4,244.62
				2019	(\$1,984.09)
				2018	(\$466.02)
				2017	(\$166.96)
				2016	\$8.65
				2015	\$265.49
				2014	\$442.44
				2013	\$254.85
				2012	\$92.62
				2011	\$97.01
				2010	\$8.16
				2009	\$15.21
				2008	\$20.70
				2007	\$21.92
				2006	\$22.45
				1	

2005

2002

\$22.34

\$12.12





District	Fund	Account	Description	Year	Period Revenue
LANE C	OUNTY -	- MISCELLANEOUS REVENUE			
	01-900	0 PREPAYMENTS			
		01-9000-27101-011	Prepay Suspense	2024	(\$2,309.42)
		01-9000-27101-020	Prepay Exempt Transfer	2024	\$185,354.16
		01-9000-27101-025	Prepay Farm Deferrals	2024	\$8,375.48
		01-9000-27101-032	Prepay Forest	2024	\$3,987.84
		01-9000-27101-033	Prepay Clerical Error	2024	\$5,944.14
				Fund Total:	\$201,352.20
	1001	REFUNDS & OVER/SHORT			
		01-0000-11002	Over and Short	2024	\$25.31
		01-0000-27105	Refund	2024	(\$783,632.47)
				Fund Total:	(\$783,607.16)
	24-000		_		
		24-0000-27101	Revenue	2022	\$297.78
				2021	\$106.20
				2020	\$40.00
				2019	(\$2,517.39)
				2018	\$155.97
				2017	\$9.31
				2016	\$7.05
				2015	\$0.61
				2009	\$20.00
				2008	\$20.75
				2007	\$15.00
				2006	\$15.00
				2005	\$15.00
		24-2710450-46652	Warrant Recording Fee Revenue	2022	\$508.46
				2021	\$169.90
				2020	\$64.00
				2019	\$32.00
				2018	\$32.00
				2017	\$14.89
				2016	\$11.29
				2015	\$0.98
				2009	\$32.00
				2008	\$44.26
		24-2710460-46652	HCSD Recording Fee Revenue	2016	\$7.41
				2015	\$0.65
				2009	\$16.00
	04.040	O LO MICO EEEO		Fund Total:	(\$880.88)
	24-010		Lata Filina Foot	0004	<b>645 004 44</b>
		24-0109-43350-020	Late Filing Fees	2024	\$15,391.41
		24-0109-43370-040	Foreclosure Fee	2019	(\$100.00)
		24 0400 44450 000	Dublic Information (DTM)	2018	\$0.00
		24-0109-44450-020	Public Information(PTM)	2024	\$1,135.00
		24-0109-46684-020	AT Application Fee	2024	\$800.00
		24-0109-48985-040	Bank Return Item Fee	2023	\$525.00
				2022	\$70.00
				2021	\$70.00
				2020	\$35.00
				Fund Total:	\$17,926.41

Page 1



District Fund Period Revenue Account Description Year **District Total:** (\$565,209.43) 2024 (\$564,928.55) Totals by Year: 2023 \$525.00 2022 \$876.24 2021 \$346.10 2020 \$139.00 2019 (\$2,585.39) 2018 \$187.97 2017 \$24.20 2016 \$25.75 2015 \$2.24 2009 \$68.00 2008 \$65.01 2007 \$15.00

2006

2005

\$15.00

\$15.00



District	Fund	Account	Description	Year	Period Revenue
STATE	OF OREG	ON			
	56-0000	CAFR INTEREST TIER 1			
		56-0000-27102	Interest Revenue	2023	\$4,751.77
				2022	\$11,146.69
				2021	\$6,349.30
				2020	\$6,181.54
				2019	(\$617.95)
				2018	\$148.19
				2017	(\$323.57)
				2016	\$18.92
				2015	\$564.01
				2014	\$950.79
				2013	\$570.85
				2012	\$25.90
				2011	\$44.78
				2010	\$28.15
				2009	\$54.57
				2008	\$75.32
				2007	\$80.49
				2006	\$86.11
				2005	\$87.78
				2002	(\$27.11)
				Fund Total:	\$30,196.53
	56-0001				
		56-0001-27102	Interest Revenue	2023	\$1,358.80
				2022	\$3,202.50
				2021	\$1,868.08
				2020	\$1,786.69
				2019	(\$176.32)
				2018	\$47.43
				2017	(\$95.35)
				2016	\$5.60
				2015	\$166.13
				2014	\$280.02
				2013	\$169.88
				2012	\$8.00
				2011	\$13.56
				2010	\$8.58
				2009	\$16.43
				2008	\$21.97
				2007	\$23.54
				2006	\$25.74
				2005	\$26.75
				2002	(\$7.88)
				Fund Total:	\$8,750.15



District Fund Account Description Year **Period Revenue District Total:** \$38,946.68 2023 \$6,110.57 Totals by Year: 2022 \$14,349.19 2021 \$8,217.38 2020 \$7,968.23 2019 (\$794.27) 2018 \$195.62 2017 (\$418.92) 2016 \$24.52 2015 \$730.14 2014 \$1,230.81 2013 \$740.73 2012 \$33.90 2011 \$58.34 2010 \$36.73 2009 \$71.00 2008 \$97.29 2007 \$104.03

2006

2005

2002

\$111.85

\$114.53

(\$34.99)



District	Fund	Account	Description	Year	Period Revenue
CITY OF	COBUR	G			_
	50-5005	CITY OF COBURG			
		50-5005-27101	Revenue	2023	\$3,542.97
				2022	\$293.20
				2021	\$71.17
				2020	\$37.67
				2019	(\$23.45)
				2018	(\$6.12)
				2017	(\$1.27)
				2016	\$0.06
				2015	\$1.60
				2014	\$1.95
				2013	\$1.13
				2012	\$1.24
				2011	\$1.27
				2010	\$0.05
				2009	\$0.09
				2008	\$0.12
				2007	\$0.13
				2006	\$0.13
				2005	\$0.13
				2002	\$0.25
		50-5005-27102	Interest Revenue	2023	\$7.61
				2022	\$17.85
				2021	\$10.94
				2020	\$10.57
				2019	(\$0.85)
				2018	\$0.44
				2017	(\$0.48)
				2016	\$0.03
				2015	\$0.81
				2014	\$1.10
				2013	\$0.70
				2012	\$0.04
				2011	\$0.07
				2010	\$0.04
				2009	\$0.08
				2008	\$0.11
				2007	\$0.13
				2006	\$0.14
				2005	\$0.14
				2002	(\$0.04)
		50-5005-27103	Refund Interest Revenue	2024	(\$25.65)
				Fund Total:	\$3,946.10



District Fund Period Revenue Account Description Year \$3,946.10 **District Total:** 2024 (\$25.65) Totals by Year: 2023 \$3,550.58 2022 \$311.05 2021 \$82.11 2020 \$48.24 2019 (\$24.30) 2018 (\$5.68)2017 (\$1.75) 2016 \$0.09 2015 \$2.41 2014 \$3.05 2013 \$1.83 2012 \$1.28 2011 \$1.34 2010 \$0.09 2009 \$0.17 2008 \$0.23 2007 \$0.26

2006

2005

2002

\$0.27

\$0.27



District	Fund	Account	Description	Year	Period Revenue
CITY OF	COTTAC	GE GROVE			
	50-5010				
		50-5010-27101	Revenue	2023	\$21,593.49
				2022	\$1,800.84
				2021	\$434.69
				2020	\$228.21
				2019	(\$144.75)
				2018	(\$40.69)
				2017	(\$8.85)
				2016	\$0.42
				2015	\$11.42
				2014	\$17.30
				2013	\$9.50
				2012	\$9.21
				2011	\$9.60
				2010	\$0.37
				2009	\$0.65
				2008	\$0.86
				2007	\$0.87
				2006	\$0.82
				2005	\$0.80
				2002	\$1.54
		50-5010-27102	Interest Revenue	2023	\$46.19
				2022	\$109.77
				2021	\$66.81
				2020	\$64.08
				2019	(\$5.26)
				2018	\$2.88
				2017	(\$3.32)
				2016	\$0.19
				2015	\$5.85
				2014	\$9.84
				2013	\$5.93
				2012	\$0.28
				2011	\$0.51
				2010	\$0.31
				2009	\$0.58
				2008	\$0.81
				2007	\$0.88
				2006	\$0.89
				2005	\$0.91
				2002	(\$0.27)
		50-5010-27103	Refund Interest Revenue	2024	(\$158.66)
				Fund Total:	\$24,075.50



District Fund Account Description Year Period Revenue

District Total: \$24,075.50

Totals by Year: 2024 (\$158.66)

Distric	t Total:	\$24,075.50
Totals by Year:	2024	(\$158.66)
	2023	\$21,639.68
	2022	\$1,910.61
	2021	\$501.50
	2020	\$292.29
	2019	(\$150.01)
	2018	(\$37.81)
	2017	(\$12.17)
	2016	\$0.61
	2015	\$17.27
	2014	\$27.14
	2013	\$15.43
	2012	\$9.49
	2011	\$10.11
	2010	\$0.68
	2009	\$1.23
	2008	\$1.67
	2007	\$1.75
	2006	\$1.71
	2005	\$1.71
	2002	\$1.27



District	Fund	Account	Description	Year	Period Revenue
CITY OF	CRESW				
	50-5015	CITY OF CRESWELL			
		50-5015-27101	Revenue	2023	\$4,544.39
				2022	\$379.52
				2021	\$92.12
				2020	\$48.95
				2019	(\$31.55)
				2018	(\$8.78)
				2017	(\$1.88)
				2016	\$0.09
				2015	\$2.38
				2014	\$3.59
				2013	\$1.99
				2012	\$1.92
				2011	\$1.92
				2010	\$0.07
				2009	\$0.13
				2008	\$0.16
				2007	\$0.16
				2006	\$0.15
				2005	\$0.14
				2002	\$0.23
		50-5015-27102	Interest Revenue	2023	\$9.72
				2022	\$23.14
				2021	\$14.15
				2020	\$13.75
				2019	(\$1.14)
				2018	\$0.62
				2017	(\$0.70)
				2016	\$0.04
				2015	\$1.22
				2014	\$2.05
				2013	\$1.25
				2012	\$0.06
				2011	\$0.10
				2010	\$0.06
				2009	\$0.11
				2008	\$0.15
				2007	\$0.16
				2006	\$0.16
				2005	\$0.16
				2002	(\$0.04)
		50-5015-27103	Refund Interest Revenue	2024	(\$34.50)
				Fund Total:	\$5,066.22



District Fund Period Revenue Account Description Year \$5,066.22 **District Total:** 2024 (\$34.50) Totals by Year: 2023 \$4,554.11 2022 \$402.66 2021 \$106.27 2020 \$62.70 2019 (\$32.69) 2018 (\$8.16)2017 (\$2.58) 2016 \$0.13 2015 \$3.60 2014 \$5.64 2013 \$3.24 2012 \$1.98 2011 \$2.02 2010 \$0.13 2009 \$0.24 2008 \$0.31 2007 \$0.32

2006

2005

2002

\$0.31

\$0.30



District	Fund	Account	Description	Year	Period Revenue
CITY OF	EUGEN	E			
	50-5030	CITY OF EUGENE			
		50-5030-27101	Revenue	2023	\$550,254.62
				2022	\$45,708.78
				2021	\$11,202.87
				2020	\$5,940.86
				2019	(\$3,773.48)
				2018	(\$1,070.20)
				2017	(\$227.43)
				2016	\$11.02
				2015	\$290.94
				2014	\$433.22
				2013	\$239.94
				2012	\$231.49
				2011	\$233.56
				2010	\$9.49
				2009	\$17.13
				2008	\$20.56
				2007	\$21.34
				2006	\$23.03
				2005	\$22.74
				2002	\$43.43
		50-5030-27102	Interest Revenue	2023	\$1,177.88
				2022	\$2,785.86
				2021	\$1,721.16
				2020	\$1,668.01
				2019	(\$137.05)
				2018	\$75.86
				2017	(\$85.15)
				2016	\$4.99
				2015	\$148.73
				2014	\$246.17
				2013	\$149.73
				2012	\$7.16
				2011	\$12.21
				2010	\$7.85
				2009	\$15.18
				2008	\$19.62
				2007	\$21.55
				2006	\$24.70
				2005	\$25.98
			5.6	2002	(\$7.54)
		50-5030-27103	Refund Interest Revenue	2024	(\$4,133.00)
				Fund Total:	\$613,383.81

Page 1



District Fund Account Description Year **Period Revenue District Total:** \$613,383.81 2024 Totals by Year: (\$4,133.00) 2023 \$551,432.50 2022 \$48,494.64 2021 \$12,924.03 2020 \$7,608.87 2019 (\$3,910.53) 2018 (\$994.34)2017 (\$312.58) 2016 \$16.01 2015 \$439.67 2014 \$679.39 2013 \$389.67 2012 \$238.65 2011 \$245.77 2010 \$17.34 2009 \$32.31

2008

2007

2006

2005

2002

\$40.18

\$42.89

\$47.73

\$48.72

\$35.89



District	Fund	Account	Description	Year	Period Revenue
CITY OF	FLORE	NCE			
	50-5035				
		50-5035-27101	Revenue	2023	\$11,740.34
				2022	\$983.88
				2021	\$248.19
				2020	\$131.92
				2019	(\$84.28)
				2018	(\$23.70)
				2017	(\$5.20)
				2016	\$0.25
				2015	\$6.78
				2014	\$10.84
				2013	\$6.28
				2012	\$5.35
				2011	\$5.50
				2010	\$0.24
				2009	\$0.43
				2008	\$0.55
				2007	\$0.57
				2006	\$0.56
				2005	\$0.53
				2002	\$1.10
		50-5035-27102	Interest Revenue	2023	\$25.13
				2022	\$59.97
				2021	\$38.15
				2020	\$37.05
				2019	(\$3.04)
				2018	\$1.68
				2017	(\$1.95)
				2016	\$0.11
				2015	\$3.47
				2014	\$6.16
				2013	\$3.92
				2012	\$0.16
				2011	\$0.29
				2010	\$0.20
				2009	\$0.38
				2008	\$0.53
				2007	\$0.57
				2006	\$0.60
				2005	\$0.60
				2002	(\$0.19)
		50-5035-27103	Refund Interest Revenue	2024	(\$92.12)
				Fund Total:	\$13,111.80



District Fund Period Revenue Account Description Year \$13,111.80 **District Total:** 2024 (\$92.12) Totals by Year: 2023 \$11,765.47 2022 \$1,043.85 2021 \$286.34 2020 \$168.97

2019

2018

2017

2016

2015

2014

2013

2012

2011

2010

2009

2008

2007

2006

2005

2002

(\$87.32)

(\$22.02)

(\$7.15)

\$0.36

\$10.25

\$17.00

\$10.20

\$5.51

\$5.79

\$0.44

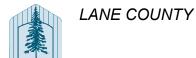
\$0.81

\$1.08

\$1.14

\$1.16

\$1.13



District	Fund	Account	Description	Year	Period Revenue
CITY OF	JUNCTI	ON CITY			
	50-5040	CITY OF JUNCTION CITY			
		50-5040-27101	Revenue	2023	\$13,702.16
				2022	\$1,048.45
				2021	\$258.20
				2020	\$131.65
				2019	(\$84.93)
				2018	(\$23.15)
				2017	(\$4.89)
				2016	\$0.23
				2015	\$6.21
				2014	\$9.25
				2013	\$5.06
				2012	\$4.90
				2011	\$4.88
				2010	\$0.18
				2009	\$0.33
				2008	\$0.42
				2007	\$0.40
				2006	\$0.39
				2005	\$0.38
				2002	\$0.79
		50-5040-27102	Interest Revenue	2023	\$29.34
				2022	\$63.92
				2021	\$39.72
				2020	\$36.96
				2019	(\$3.08)
				2018	\$1.64
				2017	(\$1.84)
				2016	\$0.11
				2015	\$3.18
				2014	\$5.27
				2013	\$3.17
				2012	\$0.15
				2011	\$0.25
				2010	\$0.16
				2009	\$0.29
				2008	\$0.39
				2007	\$0.41
				2006	\$0.42
				2005	\$0.43
				2002	(\$0.14)
		50-5040-27103	Refund Interest Revenue	2024	(\$93.06)
				Fund Total:	\$15,148.60



District Fund Period Revenue Account Description Year **District Total:** \$15,148.60 2024 (\$93.06) Totals by Year: 2023 \$13,731.50 2022 \$1,112.37 2021 \$297.92 2020 \$168.61 2019 (\$88.01) 2018 (\$21.51)2017 (\$6.73) 2016 \$0.34 2015 \$9.39 2014 \$14.52 2013 \$8.23 2012 \$5.05 2011 \$5.13 2010 \$0.34 2009 \$0.62 2008 \$0.81 2007 \$0.81

2006

2005

2002

\$0.81

\$0.81



District	Fund	Account	Description	Year	Period Revenue
CITY OF	LOWELI	-			_
	50-5045	CITY OF LOWELL			
		50-5045-27101	Revenue	2023	\$753.16
				2022	\$60.52
				2021	\$14.99
				2020	\$6.93
				2019	(\$4.47)
				2018	(\$1.25)
				2017	(\$0.27)
				2016	\$0.01
				2015	\$0.37
				2014	\$0.54
				2013	\$0.30
				2012	\$0.29
				2011	\$0.29
				2010	\$0.01
				2009	\$0.02
				2008	\$0.02
				2007	\$0.02
				2006	\$0.02
				2005	\$0.02
				2002	\$0.04
		50-5045-27102	Interest Revenue	2023	\$1.61
				2022	\$3.68
				2021	\$2.31
				2020	\$1.94
				2019	(\$0.16)
				2018	\$0.09
				2017	(\$0.11)
				2016	\$0.01
				2015	\$0.18
				2014	\$0.30
				2013	\$0.19
				2012	\$0.01
				2011	\$0.01
				2010	\$0.01
				2009	\$0.02
				2008	\$0.02
				2007	\$0.02
				2006	\$0.03
				2005	\$0.02
				2002	(\$0.01)
		50-5045-27103	Refund Interest Revenue	2024	(\$4.93)
				Fund Total:	\$836.80



District Fund Account Description Year **Period Revenue** \$836.80 **District Total:** 2024 Totals by Year: (\$4.93) 2023 \$754.77 2022 \$64.20 2021 \$17.30 2020 \$8.87 2019 (\$4.63) 2018 (\$1.16)2017 (\$0.38) 2016 \$0.02 2015 \$0.55 2014 \$0.84 2013 \$0.49 2012 \$0.30 2011 \$0.30 2010 \$0.02 2009 \$0.04 2008 \$0.04 2007 \$0.04

2006

2005

2002

\$0.05

\$0.04



District	Fund	Account	Description	Year	Period Revenue
CITY OF	OAKRID	GE			
	50-5050	CITY OF OAKRIDGE			
		50-5050-27101	Revenue	2023	\$4,799.88
				2022	\$405.33
				2021	\$96.95
				2020	\$51.00
				2019	(\$32.85)
				2018	(\$9.13)
				2017	(\$1.99)
				2016	\$0.10
				2015	\$2.57
				2014	\$4.19
				2013	\$2.32
				2012	\$2.28
				2011	\$2.35
				2010	\$0.10
				2009	\$0.16
				2008	\$0.20
				2007	\$0.21
				2006	\$0.20
				2005	\$0.20
				2002	\$0.45
		50-5050-27102	Interest Revenue	2023	\$10.26
				2022	\$24.70
				2021	\$14.89
				2020	\$14.31
				2019	(\$1.20)
				2018	\$0.64
				2017	(\$0.75)
				2016	\$0.04
				2015	\$1.32
				2014	\$2.39
				2013	\$1.46
				2012	\$0.07
				2011	\$0.12
				2010	\$0.08
				2009	\$0.14
				2008	\$0.20
				2007	\$0.21
				2006	\$0.22
				2005	\$0.23
				2002	(\$0.08)
		50-5050-27103	Refund Interest Revenue	2024	(\$35.95)
				Fund Total:	\$5,357.82



District Fund Period Revenue Account Description Year \$5,357.82 **District Total:** 2024 (\$35.95) Totals by Year: 2023 \$4,810.14 2022 \$430.03 2021 \$111.84 2020 \$65.31 2019 (\$34.05) 2018 (\$8.49)2017 (\$2.74) 2016 \$0.14 2015 \$3.89 2014 \$6.58 2013 \$3.78 2012 \$2.35 2011 \$2.47 2010 \$0.18 2009 \$0.30 2008 \$0.40 2007 \$0.42

2006

2005

2002

\$0.42

\$0.43



District	Fund	Account	Description	Year	Period Revenue
CITY OF	SPRING				_
	50-5055	CITY OF SPRINGFIELD			
		50-5055-27101	Revenue	2023	\$148,068.47
				2022	\$12,483.35
				2021	\$2,984.20
				2020	\$1,583.03
				2019	(\$1,033.54)
				2018	(\$272.83)
				2017	(\$58.59)
				2016	\$2.86
				2015	\$76.36
				2014	\$123.45
				2013	\$67.33
				2012	\$64.91
				2011	\$65.43
				2010	\$2.53
				2009	\$4.57
				2008	\$5.93
				2007	\$5.26
				2006	\$5.02
				2005	\$4.75
				2002	\$8.37
		50-5055-27102	Interest Revenue	2023	\$316.97
				2022	\$760.85
				2021	\$458.55
				2020	\$444.50
				2019	(\$37.47)
				2018	\$19.34
				2017	(\$21.95)
				2016	\$1.31
				2015	\$39.07
				2014	\$70.18
				2013	\$42.04
				2012	\$2.01
				2011	\$3.42
				2010	\$2.12
				2009	\$4.06
				2008	\$5.43
				2007	\$5.34
				2006	\$5.43
				2005	\$5.42
				2002	(\$1.45)
		50-5055-27103	Refund Interest Revenue	2024	(\$1,128.21)
				Fund Total:	\$165,187.82



 District
 Fund
 Account
 Description
 Year
 Period Revenue

 District Total:
 \$165,187.82

 Totals by Year:
 2024
 (\$1,128.21)

 2023
 \$148.385.44

Distric	t Total:	\$165,187.82
Totals by Year:	2024	(\$1,128.21)
	2023	\$148,385.44
	2022	\$13,244.20
	2021	\$3,442.75
	2020	\$2,027.53
	2019	(\$1,071.01)
	2018	(\$253.49)
	2017	(\$80.54)
	2016	\$4.17
	2015	\$115.43
	2014	\$193.63
	2013	\$109.37
	2012	\$66.92
	2011	\$68.85
	2010	\$4.65
	2009	\$8.63
	2008	\$11.36
	2007	\$10.60
	2006	\$10.45
	2005	\$10.17
	2002	\$6.92



District	Fund	Account	Description	Year	Period Revenue
CITY OF	VENETA	1			_
	50-5060	CITY OF VENETA			
		50-5060-27101	Revenue	2023	\$7,394.26
				2022	\$612.78
				2021	\$150.58
				2020	\$77.80
				2019	(\$49.48)
				2018	(\$13.92)
				2017	(\$3.08)
				2016	\$0.14
				2015	\$3.87
				2014	\$5.80
				2013	\$3.16
				2012	\$3.22
				2011	\$3.30
				2010	\$0.12
				2009	\$0.21
				2008	\$0.27
				2007	\$0.26
				2006	\$0.25
				2005	\$0.21
				2002	\$0.37
		50-5060-27102	Interest Revenue	2023	\$15.81
				2022	\$37.36
				2021	\$23.12
				2020	\$21.88
				2019	(\$1.80)
				2018	\$0.98
				2017	(\$1.15)
				2016	\$0.07
				2015	\$1.98
				2014	\$3.29
				2013	\$1.97
				2012	\$0.10
				2011	\$0.18
				2010	\$0.11
				2009	\$0.19
				2008	\$0.24
				2007	\$0.27
				2006	\$0.26
				2005	\$0.25
				2002	(\$0.07)
		50-5060-27103	Refund Interest Revenue	2024	(\$54.19)
				Fund Total:	\$8,240.97



District Fund Period Revenue Account Description Year \$8,240.97 **District Total:** 2024 (\$54.19) Totals by Year: 2023 \$7,410.07 2022 \$650.14 2021 \$173.70 2020 \$99.68 2019 (\$51.28) 2018 (\$12.94)2017 (\$4.23) 2016 \$0.21 2015 \$5.85 2014 \$9.09 2013 \$5.13 2012 \$3.32 2011 \$3.48 2010 \$0.23 2009 \$0.40 2008 \$0.51

2007

2006

2005

2002

\$0.53

\$0.51

\$0.46



District	Fund	Account	Description	Year	Period Revenue
CITY OF	WESTF	IR			
	50-5065	CITY OF WESTFIR			
		50-5065-27101	Revenue	2023	\$557.20
				2022	\$47.89
				2021	\$11.51
				2020	\$6.12
				2019	(\$3.93)
				2018	(\$1.10)
				2017	(\$0.24)
				2016	\$0.01
				2015	\$0.33
				2014	\$0.49
				2013	\$0.26
				2012	\$0.25
				2011	\$0.25
				2010	\$0.01
				2009	\$0.02
				2008	\$0.02
				2007	\$0.02
				2006	\$0.02
				2005	\$0.02
				2002	\$0.05
		50-5065-27102	Interest Revenue	2023	\$1.18
				2022	\$2.90
				2021	\$1.78
				2020	\$1.74
				2019	(\$0.17)
				2018	\$0.08
				2017	(\$0.09)
				2016	\$0.01
				2015	\$0.17
				2014	\$0.28
				2013	\$0.16
				2012	\$0.01
				2011	\$0.01
				2010	\$0.01
				2009	\$0.02
				2008	\$0.02
				2007	\$0.02
				2006	\$0.02
				2005	\$0.03
				2002	(\$0.01)
		50-5065-27103	Refund Interest Revenue	2024	(\$4.31)
				Fund Total:	\$623.06



District Fund Period Revenue Account Description Year \$623.06 **District Total:** 2024 Totals by Year: (\$4.31) 2023 \$558.38 2022 \$50.79 2021 \$13.29 2020 \$7.86 2019 (\$4.10) 2018 (\$1.02)2017 (\$0.33) 2016 \$0.02 2015 \$0.50 2014 \$0.77 2013 \$0.42 2012 \$0.26 2011 \$0.26 2010 \$0.02 2009 \$0.04 2008 \$0.04 2007 \$0.04

2006

2005

2002

\$0.04

\$0.05



District	Fund	Account	Description	Year	Period Revenue
BAILEY	SPENCE	R RURAL FIRE PROTECTION DIS			
	60-6004	BAILEY SPENCER RFPD			
		60-6004-27101	Revenue	2023	\$664.46
				2022	\$51.85
				2021	\$12.52
				2020	\$6.64
				2019	(\$4.29)
				2018	(\$1.21)
				2017	(\$0.26)
				2016	\$0.01
				2015	\$0.32
				2014	\$0.49
				2013	\$0.28
				2012	\$0.26
				2011	\$0.26
				2010	\$0.01
				2009	\$0.02
				2008	\$0.02
				2007	\$0.02
				2006	\$0.02
				2005	\$0.02
				2002	\$0.05
		60-6004-27102	Interest Revenue	2023	\$1.39
				2022	\$3.19
				2021	\$1.91
				2020	\$1.87
				2019	(\$0.17)
				2018	\$0.09
				2017	(\$0.10)
				2016	\$0.01
				2015	\$0.17
				2014	\$0.28
				2013	\$0.16
				2012	\$0.01
				2011	\$0.01
				2010	\$0.01
				2009	\$0.02
				2008	\$0.02
				2007	\$0.02
				2006	\$0.03
				2005	\$0.03
				2002	(\$0.01)
		60-6004-27103	Refund Interest Revenue	2024	(\$4.70)
				Fund Total:	\$735.73



District Fund Period Revenue Account Description Year \$735.73 **District Total:** 2024 (\$4.70) Totals by Year: 2023 \$665.85 2022 \$55.04 2021 \$14.43 2020 \$8.51 2019 (\$4.46) 2018 (\$1.12) 2017 (\$0.36) 2016 \$0.02 2015 \$0.49 2014 \$0.77 2013 \$0.44 2012 \$0.27 2011 \$0.27 2010 \$0.02 2009 \$0.04 2008 \$0.04 2007 \$0.04 2006 \$0.05

2005

2002

\$0.05



District Fun	d Account	Description	Year	Period Revenue
COBURG RUE	RAL FIRE PROTECTION DISTRICT			
60-6	008 COBURG RFPD			
	60-6008-27101	Revenue	2023	\$3,026.49
			2022	\$251.67
			2021	\$61.23
			2020	\$32.30
			2019	(\$20.27)
			2018	(\$5.47)
			2017	(\$0.99)
			2016	\$0.05
			2015	\$1.26
			2014	\$1.84
			2013	\$0.97
			2012	\$1.01
			2011	\$1.02
			2010	\$0.04
			2009	\$0.07
			2008	\$0.10
			2007	\$0.10
			2006	\$0.10
			2005	\$0.10
			2002	\$0.19
	60-6008-27102	Interest Revenue	2023	\$6.46
	00 0000 27 102	morest revenue	2022	\$15.33
			2021	\$9.39
			2020	\$9.08
			2019	(\$0.73)
			2018	\$0.39
			2017	(\$0.37)
			2016	\$0.02
			2015	\$0.64
			2014	\$1.04
			2013	\$0.60
			2012	\$0.03
			2011	\$0.05
			2010	\$0.03
			2009	\$0.06
			2008	\$0.10
			2007	\$0.10
			2006	\$0.10
			2005	\$0.10
			2002	(\$0.03)
	60-6008-27103	Refund Interest Revenue	2024	(\$22.19)
			Fund Total:	\$3,372.01
62-6	0008 COBURG RFPD - BOND		i unu rotal.	ψ0,012.01
	62-6008-27101	Revenue	2017	(\$0.12)
			2016	\$0.01
			2015	\$0.15
			2014	\$0.27
			2013	\$0.15
			2012	\$0.19
			2011	\$0.19
			2010	\$0.01





istrict Fund	Account	Description	Year	Period Revenue
	62-6008-27101	Revenue	2009	\$0.01
			2008	\$0.02
			2007	\$0.02
			2006	\$0.02
			2005	\$0.03
	62-6008-27102	Interest Revenue	2017	(\$0.05
			2015	\$0.07
			2014	\$0.16
			2013	\$0.10
			2011	\$0.01
			2010	\$0.01
			2009	\$0.01
			2008	\$0.02
			2007	\$0.02
			2006	\$0.02
			2005	\$0.03
			Fund Total:	\$1.35
			District Total:	\$3,373.36
			Totals by Year: 2024	(\$22.19
			2023	\$3,032.9
			2022	\$267.0
			2021	\$70.6
			2020	\$41.3
			2019	(\$21.0
			2018	(\$5.0
			2017	(\$1.5
			2016	\$0.0
			2015	\$2.1
			2014	\$3.3
			2013	\$1.8
			2012	\$1.2
			2011	\$1.2
			2010	\$0.0
			2009	\$0.1
			2008	\$0.24
			2007	\$0.24 \$0.24
			2007	\$0.24 \$0.24
			2005	\$0.26

Page 2



District Fund	Account	Description	Year	Period Revenue
CRESWELL RUF	RAL FIRE PROTECTION DISTRICT			
60-601	2 CRESWELL RFPD			
	60-6012-27101	Revenue	2002	\$0.21
	60-6012-27102	Interest Revenue	2002	(\$0.04)
			Fund Total:	\$0.17
			District Total:	\$0.17
			Totals by Year: 2002	\$0.17



District	Fund	Account	Description	Year	Period Revenue
DEXTER	RURAL	FIRE PROTECTION DISTRICT			_
	60-6020	DEXTER RFPD			
		60-6020-27101	Revenue	2023	\$2,022.86
				2022	\$169.26
				2021	\$32.36
				2020	\$17.10
				2019	(\$10.80)
				2018	(\$3.04)
				2017	(\$0.67)
				2016	\$0.03
				2015	\$0.86
				2014	\$1.29
				2013	\$0.70
				2012	\$0.69
				2011	\$0.88
				2010	\$0.04
				2009	\$0.06
				2008	\$0.09
				2007	\$0.09
				2006	\$0.05
				2005	\$0.05
				2002	\$0.09
		60-6020-27102	Interest Revenue	2023	\$4.31
				2022	\$10.32
				2021	\$4.96
				2020	\$4.82
				2019	(\$0.41)
				2018	\$0.22
				2017	(\$0.25)
				2016	\$0.01
				2015	\$0.44
				2014	\$0.73
				2013	\$0.44
				2012	\$0.02
				2011	\$0.04
				2010	\$0.03
				2009	\$0.05
				2008	\$0.07
				2007	\$0.08
				2006	\$0.06
				2005	\$0.06
				2002	(\$0.02)
		60-6020-27103	Refund Interest Revenue	2024	(\$11.95)
				Fund Total:	\$2,246.02



District Fund Period Revenue Account Description Year \$2,246.02 **District Total:** 2024 Totals by Year: (\$11.95) 2023 \$2,027.17 2022 \$179.58 2021 \$37.32 2020 \$21.92 2019 (\$11.21) 2018 (\$2.82)2017 (\$0.92) 2016 \$0.04 2015 \$1.30 2014 \$2.02 2013 \$1.14 2012 \$0.71 2011 \$0.92 2010 \$0.07 2009 \$0.11 2008 \$0.16 2007 \$0.17

2006

2005

2002

\$0.11

\$0.11



District	Fund	Account	Description	Year	Period Revenue
EUGEN	E RURAL	FIRE PROTECTION DISTRICT 1			
	60-6028	B EUGENE RFPD 1			
		60-6028-27101	Revenue	2023	\$1,705.29
				2022	\$142.23
				2021	\$34.33
				2020	\$18.51
				2019	(\$11.75)
				2018	(\$3.31)
				2017	(\$0.72)
				2016	\$0.03
				2015	\$0.92
				2014	\$1.34
				2013	\$0.68
				2012	\$0.57
				2011	\$0.52
				2010	\$0.02
				2009	\$0.04
				2008	\$0.04
				2007	\$0.06
				2006	\$0.06
				2005	\$0.06
				2002	\$0.13
		60-6028-27102	Interest Revenue	2023	\$3.65
				2022	\$8.66
				2021	\$5.29
				2020	\$5.20
				2019	(\$0.41)
				2018	\$0.23
				2017	(\$0.27)
				2016	\$0.02
				2015	\$0.47
				2014	\$0.76
				2013	\$0.43
				2012	\$0.02
				2011	\$0.02
				2010	\$0.02
				2009	\$0.04
				2008	\$0.05
				2007	\$0.07
				2006	\$0.07
				2005	\$0.07
				2002	(\$0.02)
		60-6028-27103	Refund Interest Revenue	2024	(\$12.87)
				Fund Total:	\$1,900.55



District Fund Period Revenue Account Description Year \$1,900.55 **District Total:** 2024 (\$12.87) Totals by Year: 2023 \$1,708.94 2022 \$150.89 2021 \$39.62 2020 \$23.71 2019 (\$12.16) 2018 (\$3.08)2017 (\$0.99) 2016 \$0.05 2015 \$1.39 2014 \$2.10

2013

2012

2011

2010

2009

2008

2007

2006

2005

2002

\$1.11

\$0.59

\$0.54

\$0.04

\$0.08

\$0.09

\$0.13

\$0.13

\$0.13



District	Fund	Account	Description	Year	Period Revenue
GOSHE	N RURAL	FIRE PROTECTION DISTRICT			
	60-6032	2 GOSHEN RFPD			
		60-6032-27101	Revenue	2023	\$2,450.47
				2022	\$202.65
				2021	\$48.34
				2020	\$25.54
				2019	(\$20.55)
				2018	(\$5.78)
				2017	(\$1.28)
				2016	\$0.06
				2015	\$1.64
				2014	\$2.47
				2013	\$1.37
				2012	\$1.32
				2011	\$1.02
				2010	\$0.04
				2009	\$0.07
				2008	\$0.10
				2007	\$0.10
				2006	\$0.09
				2005	\$0.09
				2002	\$0.19
		60-6032-27102	Interest Revenue	2023	\$5.24
				2022	\$12.35
				2021	\$7.44
				2020	\$7.17
				2019	(\$0.73)
				2018	\$0.41
				2017	(\$0.48)
				2016	\$0.03
				2015	\$0.84
				2014	\$1.40
				2013	\$0.86
				2012	\$0.05
				2011	\$0.05
				2010	\$0.03
				2009	\$0.06
				2008	\$0.08
				2007	\$0.10
				2006	\$0.10
				2005	\$0.10
		60 6032 27103	Refund Interest Revenue	2002 2024	(\$0.03)
		60-6032-27103	Return interest Revenue		(\$22.19)
				Fund Total:	\$2,720.83



District Fund Period Revenue Account Description Year \$2,720.83 **District Total:** 2024 (\$22.19) Totals by Year: 2023 \$2,455.71 2022 \$215.00 2021 \$55.78 2020 \$32.71 2019 (\$21.28) 2018 (\$5.37)2017 (\$1.76) 2016 \$0.09 2015 \$2.48 2014 \$3.87 2013 \$2.23 2012 \$1.37 2011 \$1.07 2010 \$0.07 2009 \$0.13 2008 \$0.18 2007 \$0.20

2006

2005

2002

\$0.19

\$0.19



District	Fund	Account	Description	Year	Period Revenue
HAZELD	ELL RUF	RAL FIRE PROTECTION DISTRICT			
	60-6034				
		60-6034-27101	Revenue	2023	\$695.69
				2022	\$58.37
				2021	\$14.41
				2020	\$7.59
				2019	(\$4.81)
				2018	(\$1.36)
				2017	(\$0.29)
				2016	\$0.01
				2015	\$0.39
				2014	\$0.38
				2013	\$0.32
				2012	\$0.30
				2011	\$0.31
				2010	\$0.01
				2009	\$0.02
				2008	\$0.02
				2007	\$0.03
				2006	\$0.03
				2005	\$0.03
		60-6034-27102	Interest Revenue	2023	\$1.46
				2022	\$3.58
				2021	\$2.21
				2020	\$2.16
				2019	(\$0.18)
				2018	\$0.10
				2017	(\$0.11)
				2016	\$0.01
				2015	\$0.19
				2014	\$0.21
				2013	\$0.20
				2012	\$0.01
				2011	\$0.02
				2010	\$0.01
				2009	\$0.02
				2008	\$0.03
				2007	\$0.03
				2006	\$0.03
				2005	\$0.03
		60-6034-27103	Refund Interest Revenue	2024	(\$5.28)
				Fund Total:	\$776.18



District Fund Period Revenue Account Description Year \$776.18 **District Total:** 2024 Totals by Year: (\$5.28) 2023 \$697.15 2022 \$61.95 2021 \$16.62 2020 \$9.75 2019 (\$4.99) 2018 (\$1.26) 2017 (\$0.40) 2016 \$0.02 2015 \$0.58 2014 \$0.59 2013 \$0.52 2012 \$0.31 2011 \$0.33 2010 \$0.02 2009 \$0.04 2008 \$0.05 \$0.06

2007

2006

2005

\$0.06



District	Fund	Account	Description	Year	Period Revenue
JUNCTI	ON CITY	RURAL FIRE PROTECTION DIST			
	60-6036	JUNCTION CITY RFPD			
		60-6036-27101	Revenue	2023	\$6,402.81
				2022	\$508.50
				2021	\$123.95
				2020	\$64.23
				2019	(\$41.28)
				2018	(\$11.36)
				2017	(\$2.45)
				2016	\$0.12
				2015	\$3.16
				2014	\$5.82
				2013	\$3.22
				2012	\$3.20
				2011	\$2.22
				2010	\$0.08
				2009	\$0.15
				2008	\$0.20
				2007	\$0.23
				2006	\$0.21
				2005	\$0.23
				2002	\$0.28
		60-6036-27102	Interest Revenue	2023	\$13.73
				2022	\$31.02
				2021	\$19.03
				2020	\$18.06
				2019	(\$1.50)
				2018	\$0.81
				2017	(\$0.92)
				2016	\$0.05
				2015	\$1.62
				2014	\$3.31
				2013	\$2.01
				2012	\$0.10
				2011	\$0.12
				2010	\$0.07
				2009	\$0.14
				2008	\$0.20
				2007	\$0.23
				2006	\$0.24
				2005	\$0.25
				2002	(\$0.05)
		60-6036-27103	Refund Interest Revenue	2024	(\$45.20)
				Fund Total:	\$7,106.84



District Fund Period Revenue Account Description Year \$7,106.84 **District Total:** 2024 (\$45.20) Totals by Year: 2023 \$6,416.54 2022 \$539.52 2021 \$142.98 2020 \$82.29 2019 (\$42.78) 2018 (\$10.55)2017 (\$3.37) 2016 \$0.17 2015 \$4.78 2014 \$9.13 2013 \$5.23 2012 \$3.30 2011 \$2.34 2010 \$0.15 2009 \$0.29

2008

2007

2006

2005

2002

\$0.40

\$0.46

\$0.45

\$0.48



District	Fund	Account	Description	Year	Period Revenue
LAKE CI	REEK RU	IRAL FIRE PROTECTION DIST			
	60-6039	LAKE CREEK RFPD			
		60-6039-27101	Revenue	2023	\$539.05
				2022	\$44.48
				2021	\$10.74
				2020	\$5.61
				2019	(\$3.60)
				2018	(\$1.01)
				2017	(\$0.22)
				2016	\$0.01
				2015	\$0.30
				2014	\$0.45
				2013	\$0.24
				2012	\$0.24
				2011	\$0.23
				2010	\$0.01
				2009	\$0.01
				2008	\$0.02
				2007	\$0.02
				2006	\$0.02
				2005	\$0.02
				2002	\$0.05
		60-6039-27102	Interest Revenue	2023	\$1.13
				2022	\$2.73
				2021	\$1.65
				2020	\$1.59
				2019	(\$0.13)
				2018	\$0.08
				2017	(\$0.09)
				2016	\$0.01
				2015	\$0.16
				2014	\$0.26
				2013	\$0.14
				2012	\$0.01
				2011	\$0.01
				2010	\$0.01
				2009	\$0.01
				2008	\$0.02
				2007	\$0.02
				2006	\$0.02
				2005	\$0.02
		CO CO20 27402	Defined Interest Design	2002	(\$0.01)
		60-6039-27103	Refund Interest Revenue	2024	(\$3.95)
				Fund Total:	\$600.36



District Fund Account Description Year **Period Revenue** \$600.36 **District Total:** 2024 Totals by Year: (\$3.95)2023 \$540.18 2022 \$47.21 2021 \$12.39 2020 \$7.20 2019 (\$3.73)2018 (\$0.93)2017 (\$0.31) 2016 \$0.02 2015 \$0.46 2014 \$0.71 2013 \$0.38 2012 \$0.25 2011 \$0.24 2010 \$0.02 2009 \$0.02 2008 \$0.04 2007 \$0.04

2006

2005

2002

\$0.04

\$0.04



# LANE COUNTY

CAME FIRE AUTHORITY   S0-4030   LANE FIRE AUTHORITY   S0-4030   LANE FIRE AUTHORITY   S0-4030   CAME AND ADDRESS   S2-4013   S2-50413   S2-50	District	Fund	Account	Description	Year	Period Revenue
Bol-6030   LANE COUNTY FIRE DISTRICT #1   Revenue   2016   \$0.38   \$0.38   \$0.21   \$0.6030-27101   Revenue   2016   \$0.38   \$0.2012   \$0.2012   \$0.2012   \$0.2012   \$0.2012   \$0.2012   \$0.2012   \$0.2012   \$0.2012   \$0.2012   \$0.2010   \$0.19   \$0.2009   \$0.35   \$0.2009   \$0.200	LANE FII	RE AUTH	HORITY			
60-6030-27101 Revenue 2016 \$0.24 \$3.63 \$2.14 \$3.63 \$2.55 \$3.48 \$1.20 \$1.20 \$3.63 \$1.20 \$3.						
Section   Sect				Revenue	2016	\$0.24
\$5.04   \$2.013   \$5.25   \$2.012   \$5.04   \$2.011   \$5.16   \$2.010   \$0.19   \$0.19   \$0.35   \$2.008   \$0.35   \$2.008   \$0.35   \$2.008   \$0.36   \$2.006   \$0.45   \$2.006   \$0.45   \$2.006   \$0.45   \$2.006   \$0.45   \$2.006   \$0.45   \$2.006   \$0.45   \$2.006   \$0.45   \$2.006   \$0.45   \$2.006   \$0.45   \$2.006   \$0.45   \$2.006   \$0.45   \$2.007   \$0.008   \$0.408   \$0.008   \$0.408   \$0.008   \$0.408   \$0.008   \$0.408   \$0.008   \$0.408   \$0.008   \$0.408   \$0.008   \$0.408   \$0.008   \$0.408   \$0.008   \$0.408   \$0.008   \$0.408   \$0.008   \$0.408   \$0.008   \$0.408   \$0.408   \$0.408   \$0.008   \$0.409   \$0.008						
\$1.54					2014	\$9.63
S.16					2013	\$5.25
2010   \$0.19     2009   \$0.35     2008   \$0.46     2007   \$0.45     2006   \$0.45     2006   \$0.45     2005   \$0.45     2005   \$0.45     2005   \$0.45     2005   \$0.45     2005   \$0.45     2005   \$0.45     2005   \$0.45     2010   \$0.15     2011   \$0.27     2013   \$5.28     2012   \$0.15     2011   \$0.27     2010   \$0.17     2009   \$0.31     2009   \$0.31     2009   \$0.31     2009   \$0.44     2007   \$0.47     2008   \$0.49     2005   \$0.49     2005   \$0.49     2005   \$0.49     2005   \$0.49     2005   \$0.49     2005   \$0.49     2005   \$0.49     2006   \$0.49     2007   \$0.17     2008   \$0.49     2009   \$0.21     30.60     30					2012	
Section   Company   Comp						
Both   Company						
1						
Company   Comp						
1						
60-6030-27102 Interest Revenue 2016 \$0.11 \$0.11 \$5.47 \$1.20						
60-6030-27102 Interest Revenue 2016 \$0.11 2015 \$3.27 2014 \$5.47 2013 \$3.28 2012 \$0.15 2011 \$0.27 2011 \$0.27 2011 \$0.27 2010 \$0.17 2010 \$0.17 2010 \$0.17 2010 \$0.17 2010 \$0.17 2010 \$0.44 2007 \$0.47 2006 \$0.49 2005 \$0.49 20						
2015   \$3.27   2014   \$5.47   2013   \$3.28   2012   \$0.15   2011   \$0.27   2010   \$0.17   2009   \$0.31   2009   \$0.31   2008   \$0.44   2007   \$0.47   2006   \$0.49   2005   \$0.49   2002   \$0.05   \$0.49   2002   \$0.05   \$0.49   2002   \$0.05   \$0.49   2002   \$0.05   \$0.49   2002   \$0.05   \$0.49   2002   \$0.20   \$0.2						
2014   \$5.47   2013   \$3.28   2012   \$0.15   2011   \$0.27   2010   \$0.17   2009   \$0.31   2008   \$0.44   2007   \$0.47   2006   \$0.49   2002   \$0.15   2011   \$0.27   \$0.47   2006   \$0.49   2005   \$0.49   2002   \$0.15   \$0.49   2002   \$0.15   \$0.49   2002   \$0.15   \$0.49   2002   \$0.15   \$0.49   2002   \$0.15   \$0.49   2002   \$0.15   \$0.49   2002   \$0.15   \$0.49   2002   \$0.15   \$0.49   \$0.10   \$			60-6030-27102	Interest Revenue		
\$\begin{array}{c c c c c c c c c c c c c c c c c c c						
1						
10   10   10   10   10   10   10   10						
100   100						
Second						
\$\begin{align*} \begin{align*} \be						
\$\begin{align*} \begin{align*} \be						
1006   1007						
1000   1000						
Revenue   Reve						
60-6040 LANE FIRE AUTHORITY 60-6040-27101 Revenue 2023 \$24,482.63 2022 \$2,054.15 2021 \$580.67 2020 \$221.63 2019 (\$141.97) 2018 (\$40.08) 2017 (\$8.79) 2016 \$0.18 2015 \$4.66 2013 \$3.65 2011 \$3.46 2014 \$6.55 2013 \$3.65 2011 \$3.48 2011 \$3.48 2011 \$3.48 2011 \$3.48 2011 \$3.48 2011 \$3.48 2011 \$3.48 2011 \$3.48 2011 \$3.48 2011 \$3.48 2010 \$0.13 2020 \$0.25 2008 \$0.25 2008 \$0.31 2007 \$0.32 2008 \$0.31 2007 \$0.32 2008 \$0.31 2009 \$0.25 2008 \$0.31						
Revenue   2023   \$24,482.63   2022   \$2,054.15   2021   \$580.67   2020   \$221.63   2019   \$24,44.97   2018   \$24,44.97   2018   \$24,44.97   2018   \$24,44.97   2018   \$24,44.97   2018   \$24,44.97   2018   \$24,44.97   2018   \$24,44.97   2018   \$24,44.97   2018   \$24,44.97   2018   \$24,44.97   2018   \$24,44.97   2018   \$24,44.97   2018   \$24,44.97   2018   \$24,44.97   2018   \$24,44.97   2017   \$24,44   \$46,56   2014   \$46,56   2014   \$46,56   2014   \$46,56   2015   \$46,66   2014   \$46,56   2015   \$46,66   2015   201					Fund Total:	\$49.70
\$2,054.15 2021 \$580.67 2020 \$221.63 2019 (\$141.97) 2018 (\$40.08) 2017 (\$8.79) 2016 \$0.18 2015 \$4.66 2014 \$6.56 2012 \$3.46 2012 \$3.46 2011 \$3.48 2011 \$3.48 2011 \$3.48 2011 \$3.48 2011 \$3.48 2011 \$3.48 2011 \$3.48 2011 \$3.48 2011 \$3.48 2011 \$3.48 2011 \$3.48 2011 \$3.48 2011 \$3.48 2010 \$0.13 2009 \$0.25 2008 \$0.31 2007 \$0.32 2006 \$0.32 2005 \$0.31 2002 \$0.66 60-6040-27102 Interest Revenue 2023 \$52.42		60-6040	LANE FIRE AUTHORITY			
\$580.67   2020   \$221.63   2019   \$(\$141.97)   2018   \$(\$40.08)   2017   \$(\$8.79)   2016   \$0.18   \$(\$40.08)   2015   \$4.66   2014   \$6.56   2013   \$3.65   2012   \$3.46   2011   \$3.48   2011   \$3.48   2010   \$0.13   \$0.25   2009   \$0.25   2009   \$0.25   2009   \$0.25   2006   \$0.32   2006   \$0.32   2006   \$0.32   2006   \$0.32   2006   \$0.32   \$0.66   \$0.6040-27102   Interest Revenue   2023   \$52.42   2022   \$125.24   \$222   \$225   \$22			60-6040-27101	Revenue		
\$2020 \$221.63\$ 2019 (\$141.97) 2018 (\$40.08) 2017 (\$8.79) 2016 \$0.18 2015 \$4.66 2014 \$6.56 2013 \$3.65 2012 \$3.46 2011 \$3.48 2010 \$0.13 2009 \$0.25 2008 \$0.31 2007 \$0.32 2006 \$0.32 2006 \$0.32 2006 \$0.32 2006 \$0.32 2006 \$0.32 2005 \$0.31 2002 \$0.66 60-6040-27102 Interest Revenue 2023 \$52.42						
141.97    2018   (\$141.97)   2018   (\$40.08)   2017   (\$8.79)   2016   \$0.18   2015   \$4.66   2014   \$6.56   2013   \$3.65   2012   \$3.46   2011   \$3.48   2011   \$3.48   2010   \$0.13   2009   \$0.25   2009   \$0.25   2008   \$0.31   2007   \$0.32   2007   \$0.32   2006   \$0.32   2005   \$0.31   2005   \$0.35   2005   \$0.31   2005   \$0.31   2005   \$0.31   2005   \$0.31   2005   \$0.35   2005   \$0.31   2005   \$0.35   2005   \$0.31   2005   \$0.35   2005   \$0.31   2005   \$0.35						
2018 (\$40.08)   2017 (\$8.79)   2016   \$0.18   2015   \$4.66   2014   \$6.56   2014   \$6.56   2013   \$3.65   2012   \$3.46   2011   \$3.48   2010   \$0.13   2009   \$0.25   2008   \$0.31   2007   \$0.32   2007   \$0.32   2006   \$0.32   2006   \$0.32   2005   \$0.31   2005   \$0.31   2002   \$0.66   \$0.32   \$52.42   2022   \$125.24   \$0.25   \$0.25   \$0.25   \$0.25   \$0.3						
2017 (\$8.79)   2016   \$0.18     2015   \$4.66     2014   \$6.56     2013   \$3.65     2012   \$3.46     2011   \$3.48     2010   \$0.13     2009   \$0.25     2008   \$0.31     2007   \$0.32     2006   \$0.32     2005   \$0.31     2002   \$0.66     60-6040-27102   Interest Revenue   2023   \$52.42     2022   \$125.24						
2016 \$0.18 2015 \$4.66 2014 \$6.56 2013 \$3.65 2012 \$3.46 2011 \$3.48 2010 \$0.13 2009 \$0.25 2008 \$0.31 2007 \$0.32 2006 \$0.32 2006 \$0.32 2005 \$0.31 2002 \$0.66 60-6040-27102 Interest Revenue 2023 \$52.42						
\$4.66						
2014   \$6.56						
2013   \$3.65						
2012   \$3.46     2011   \$3.48     2010   \$0.13     2009   \$0.25     2008   \$0.31     2007   \$0.32     2006   \$0.32     2005   \$0.31   2002   \$0.66   \$0.6040-27102   Interest Revenue   2023   \$52.42   2022   \$125.24   \$2024   \$125.24   \$2025   \$2025						
2011   \$3.48   2010   \$0.13   2010   \$0.13   2009   \$0.25   2008   \$0.31   2007   \$0.32   2006   \$0.32   2005   \$0.31   2005   \$0.31   2002   \$0.66   \$0.60						
2010   \$0.13   2009   \$0.25   2008   \$0.31   2007   \$0.32   2006   \$0.32   2006   \$0.32   2005   \$0.31   2002   \$0.66   \$0.6040-27102   Interest Revenue   2023   \$52.42   2022   \$125.24						
2009   \$0.25						
2008   \$0.31   2007   \$0.32   2006   \$0.32   2006   \$0.32   2005   \$0.31   2002   \$0.66   \$0.6040-27102   Interest Revenue   2023   \$52.42   2022   \$125.24   \$125.2						
2007   \$0.32   2006   \$0.32   2006   \$0.32   2005   \$0.31   2002   \$0.66   \$0.60   \$						
2006   \$0.32   2005   \$0.31   2002   \$0.66   \$0.6040-27102   Interest Revenue   2023   \$52.42   2022   \$125.24   \$						
2005   \$0.31   2002   \$0.66   \$0.6040-27102   Interest Revenue   2023   \$52.42   \$125.24   \$2022   \$125.24   \$125.						
60-6040-27102       Interest Revenue       2002       \$52.42         2022       \$125.24						
60-6040-27102 Interest Revenue 2023 \$52.42 2022 \$125.24						
2022 \$125.24			60-6040-27102	Interest Revenue		
					2021	\$65.89



District	Fund	Account	Description	Year	Period Revenue
		60-6040-27102	Interest Revenue	2020	\$62.24
				2019	(\$5.16)
				2018	\$2.85
				2017	(\$3.29)
				2016	\$0.08
				2015	\$2.39
				2014	\$3.72
				2013	\$2.27
				2012	\$0.11
				2011	\$0.19
				2010 2009	\$0.12 \$0.22
				2009	\$0.22
				2007	\$0.33
				2006	\$0.35
				2005	\$0.35
				2002	(\$0.11)
		60-6040-27103	Refund Interest Revenue	2024	(\$156.48)
				Fund Total:	\$27,326.56
				District Total:	\$27,376.26
				Totals by Year: 2024	(\$156.48)
				2023	\$24,535.05
				2022	\$2,179.39
				2021	\$646.56
				2020	\$283.87
				2019	(\$147.13)
				2018	(\$37.23)
				2017	(\$12.08)
				2016	\$0.61
				2015	\$16.70
				2014	\$25.38
				2013	\$14.45
				2012	\$8.76
				2011	\$9.10
				2010	\$0.61
				2009	\$1.13
				2008	\$1.51
				2007	\$1.58
				2006	\$1.61
				2005	\$1.58
				2002	\$1.29



District	Fund	Account	Description	Year	Period Revenue
LORANE	E RURAL	FIRE PROTECTION DISTRICT			
	60-6042	2 LORANE RFPD			
		60-6042-27101	Revenue	2023	\$475.91
				2022	\$39.31
				2021	\$9.52
				2020	\$5.02
				2019	(\$3.22)
				2018	(\$0.93)
				2017	(\$0.20)
				2016	\$0.01
				2015	\$0.30
				2014	\$0.47
				2013	\$0.25
				2012	\$0.24
				2011	\$0.27
				2010	\$0.01
				2009	\$0.02
				2008	\$0.03
				2007	\$0.03
				2006	\$0.03
				2005	\$0.03
				2002	\$0.07
		60-6042-27102	Interest Revenue	2023	\$0.97
				2022	\$2.42
				2021	\$1.44
				2020	\$1.43
				2019	(\$0.13)
				2018	\$0.07
				2017	(\$0.08)
				2016	\$0.01
				2015	\$0.16
				2014	\$0.27
				2013	\$0.15
				2012	\$0.01
				2011	\$0.01
				2010	\$0.01
				2009	\$0.02
				2008	\$0.03
				2007	\$0.04
				2006	\$0.04
				2005	\$0.04
				2002	(\$0.01)
		60-6042-27103	Refund Interest Revenue	2024	(\$3.53)
				Fund Total:	\$530.54



District Fund Account Description Year **Period Revenue** \$530.54 **District Total:** 2024 Totals by Year: (\$3.53)2023 \$476.88 2022 \$41.73 2021 \$10.96 2020 \$6.45 2019 (\$3.35)2018 (\$0.86)2017 (\$0.28) 2016 \$0.02 2015 \$0.46 2014 \$0.74 2013 \$0.40 2012 \$0.25 2011 \$0.28 2010 \$0.02 2009 \$0.04 2008 \$0.06 2007 \$0.07

2006

2005

2002

\$0.07

\$0.07



District	Fund	Account	Description	Year	Period Revenue
LOWELI	L RURAL	FIRE PROTECTION DISTRICT			
	60-6044	LOWELL RFPD			
		60-6044-27101	Revenue	2023	\$2,386.04
				2022	\$190.05
				2021	\$46.23
				2020	\$23.30
				2019	(\$14.84)
				2018	(\$4.14)
				2017	(\$0.91)
				2016	\$0.04
				2015	\$1.14
				2014	\$1.71
				2013	\$0.95
				2012	\$0.94
				2011	\$0.95
				2010	\$0.04
				2009	\$0.08
				2008	\$0.10
				2007	\$0.10
				2006	\$0.10
				2005	\$0.10
				2002	\$0.21
		60-6044-27102	Interest Revenue	2023	\$5.09
				2022	\$11.59
				2021	\$7.10
				2020	\$6.52
				2019	(\$0.54)
				2018	\$0.29
				2017	(\$0.34)
				2016	\$0.02
				2015	\$0.58
				2014	\$0.96
				2013	\$0.58
				2012	\$0.02
				2011	\$0.05
				2010	\$0.03
				2009	\$0.06
				2008	\$0.10
				2007	\$0.10
				2006	\$0.11
				2005	\$0.11
				2002	(\$0.04)
		60-6044-27103	Refund Interest Revenue	2024	(\$16.28)
				Fund Total:	\$2,648.30



District Fund Period Revenue Account Description Year \$2,648.30 **District Total:** 2024 Totals by Year: (\$16.28) 2023 \$2,391.13 2022 \$201.64 2021 \$53.33 2020 \$29.82 2019 (\$15.38) 2018 (\$3.85)2017 (\$1.25) 2016 \$0.06 2015 \$1.72 2014 \$2.67 2013 \$1.53 2012 \$0.96 2011 \$1.00 2010 \$0.07 2009 \$0.14 2008 \$0.20 2007 \$0.20

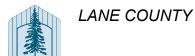
2006

2005

2002

\$0.21

\$0.21



District	Fund	Account	Description	Year	Period Revenue
MAPLE	ON FIRE	DEPARTMENT			
	60-6060	MAPLETON FIRE DISTRICT			
		60-6060-27101	Revenue	2023	\$389.08
				2022	\$32.76
				2021	\$7.88
				2020	\$4.21
				2019	(\$2.74)
				2018	(\$0.79)
				2017	(\$0.25)
				2016	\$0.01
				2015	\$0.32
				2014	\$0.48
				2013	\$0.27
				2012	\$0.27
				2011	\$0.27
				2010	\$0.01
				2009	\$0.02
				2008	\$0.02
				2007	\$0.02
				2006	\$0.02
				2005	\$0.02
				2002	\$0.04
		60-6060-27102	Interest Revenue	2023	\$0.82
				2022	\$2.01
				2021	\$1.19
				2020	\$1.18
				2019	(\$0.10)
				2018	\$0.05
				2017	(\$0.10)
				2016	\$0.01
				2015	\$0.17
				2014	\$0.28
				2013	\$0.16
				2012	\$0.01
				2011	\$0.01
				2010	\$0.01
				2009	\$0.02
				2008	\$0.02
				2007	\$0.03
				2006	\$0.02
				2005	\$0.02
				2002	(\$0.01)
		60-6060-27103	Refund Interest Revenue	2024	(\$2.99)
				Fund Total:	\$434.73



District Fund Period Revenue Account Description Year \$434.73 **District Total:** 2024 (\$2.99) Totals by Year: 2023 \$389.90 2022 \$34.77 2021 \$9.07 2020 \$5.39 2019 (\$2.84)2018 (\$0.74)2017 (\$0.35) 2016 \$0.02 2015 \$0.49 2014 \$0.76 2013 \$0.43 2012 \$0.28 2011 \$0.28 2010 \$0.02 2009 \$0.04 2008 \$0.04 2007 \$0.05

2006

2005

2002

\$0.04

\$0.04



District	Fund	Account	Description	Year	Period Revenue
MCKEN	ZIE RUR	AL FIRE PROTECTION DISTRICT			
	60-6072	MCKENZIE RFPD			
		60-6072-27101	Revenue	2023	\$6,659.54
				2022	\$530.64
				2021	\$129.51
				2020	\$75.20
				2019	(\$44.66)
				2018	(\$12.62)
				2017	(\$2.76)
				2016	\$0.13
				2015	\$3.53
				2014	\$5.36
				2013	\$2.95
				2012	\$2.86
				2011	\$2.92
				2010	\$0.11
				2009	\$0.22
				2008	\$0.29
				2007	\$0.30
				2006	\$0.29
				2005	\$0.28
				2002	\$0.60
		60-6072-27102	Interest Revenue	2023	\$14.27
				2022	\$32.30
				2021	\$19.92
				2020	\$21.10
				2019	(\$1.63)
				2018	\$0.89
				2017	(\$1.03)
				2016	\$0.06
				2015	\$1.82
				2014	\$3.05
				2013	\$1.84
				2012	\$0.09
				2011	\$0.15
				2010	\$0.09
				2009	\$0.19
				2008	\$0.28
				2007	\$0.30
				2006	\$0.31
				2005	\$0.32
				2002	(\$0.10)
		60-6072-27103	Refund Interest Revenue	2024	(\$48.94)
				Fund Total:	\$7,399.97



District Fund Period Revenue Account Description Year \$7,399.97 **District Total:** 2024 (\$48.94) Totals by Year: 2023 \$6,673.81 2022 \$562.94 2021 \$149.43 2020 \$96.30 2019 (\$46.29) 2018 (\$11.73) 2017 (\$3.79) 2016 \$0.19 2015 \$5.35 2014 \$8.41 2013 \$4.79 2012 \$2.95 2011 \$3.07 2010 \$0.20 2009 \$0.41 2008 \$0.57 2007 \$0.60

2006

2005

2002

\$0.60

\$0.60



District	Fund	Account	Description	Year	Period Revenue
MOHAW	/K VALLE	EY RURAL FIRE PROTECTION DIST			
	60-6045	MOHAWK VALLEY RFPD			
		60-6045-27101	Revenue	2023	\$3,499.20
				2022	\$295.58
				2021	\$71.59
				2020	\$37.77
				2019	(\$24.21)
				2018	(\$6.76)
				2017	(\$1.22)
				2016	\$0.06
				2015	\$1.55
				2014	\$2.32
				2013	\$1.25
				2012	\$1.22
				2011	\$1.23
				2010	\$0.05
				2009	\$0.08
				2008	\$0.13
				2007	\$0.14
				2006	\$0.14
				2005	\$0.14
				2002	\$0.30
		60-6045-27102	Interest Revenue	2023	\$7.52
				2022	\$18.04
				2021	\$11.02
				2020	\$10.59
				2019	(\$0.86)
				2018	\$0.49
				2017	(\$0.46)
				2016	\$0.03
				2015	\$0.77
				2014	\$1.31
				2013	\$0.77
				2012	\$0.04
				2011	\$0.07
				2010	\$0.04
				2009	\$0.07
				2008	\$0.13
				2007	\$0.14
				2006	\$0.15
				2005	\$0.16
				2002	(\$0.05)
		60-6045-27103	Refund Interest Revenue	2024	(\$26.47)
				Fund Total:	\$3,904.06



District Fund Period Revenue Account Description Year \$3,904.06 **District Total:** 2024 (\$26.47) Totals by Year: 2023 \$3,506.72 2022 \$313.62 2021 \$82.61 2020 \$48.36 2019 (\$25.07) 2018 (\$6.27)2017 (\$1.68) 2016 \$0.09 2015 \$2.32 2014 \$3.63 2013 \$2.02 2012 \$1.26 2011 \$1.30 2010 \$0.09 2009 \$0.15 2008 \$0.26

2007

2006

2005

2002

\$0.28

\$0.29

\$0.30



District	Fund	Account	Description	Year	Period Revenue
MONRO	E RURAI	FIRE PROTECTION DISTRICT 5J			
	60-6040	MONROE RFPD			
		60-6046-27101	Revenue	2023	\$127.36
				2022	\$10.70
				2021	\$2.58
				2020	\$1.35
				2019	(\$0.93)
				2018	(\$0.27)
				2017	(\$0.06)
				2015	\$0.07
				2014	\$0.12
				2013	\$0.06
				2012	\$0.06
				2011	\$0.06
				2007	\$0.01
				2006	\$0.01
				2005	\$0.01
				2002	\$0.02
		60-6046-27102	Interest Revenue	2023	\$0.26
				2022	\$0.66
				2021	\$0.38
				2020	\$0.37
				2019	(\$0.05)
				2018	\$0.02
				2017	(\$0.02)
				2015	\$0.04
				2014	\$0.07
				2013	\$0.04
				2007	\$0.01
				2006	\$0.01
				2005	\$0.01
		60-6046-27103	Refund Interest Revenue	2024	(\$0.99)
				Fund Total:	\$141.96

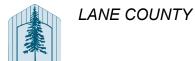


District Fund Period Revenue Account Description Year \$141.96 **District Total:** 2024 (\$0.99) Totals by Year: 2023 \$127.62 2022 \$11.36 2021 \$2.96 2020 \$1.72 2019 (\$0.98)2018 (\$0.25)2017 (\$0.08) 2015 \$0.11 2014 \$0.19 2013 \$0.10 2012 \$0.06 2011 \$0.06 2007 \$0.02 2006 \$0.02

2005

2002

\$0.02



District Fund Account	Description	Year	Period Revenue
OREGON DEPT. OF FORESTRY			
55-0000 OREGON DEPT. OF FORESTRY	•		
55-0000-27101	Revenue	2023	\$1,338.26
		2022	\$93.74
		2021	\$25.23
		2020	\$13.33
		2019	(\$8.34)
		2018	(\$2.46)
		2017	(\$0.43)
		2016	\$0.02
		2015	\$0.54
		2014	\$0.88
		2013	\$0.53
		2012	\$0.52
		2011	\$0.50
		2010	\$0.02
		2009	\$0.03
		2008	\$0.04
		2007	\$0.04
		2006	\$0.04
		2005	\$0.04
		2002	\$0.09
55-0000-27102	Interest Revenue	2023	\$2.87
		2022	\$5.71
		2021	\$3.89
		2020	\$3.74
		2019	(\$0.32)
		2018	\$0.16
		2017	(\$0.16)
		2016	\$0.01
		2015	\$0.27
		2014	\$0.50
		2013	\$0.34
		2012	\$0.01
		2011	\$0.02
		2010	\$0.02
		2009	\$0.03
		2008	\$0.04
		2007	\$0.05
		2006	\$0.05
		2005	\$0.05
		2002	(\$0.02)
55-0000-27103	Refund Interest Revenue	2024	(\$9.15)
		Fund Total:	\$1,470.73
55-0001 OREGON DEPT. OF FORESTRY			
55-0001-27101	Revenue	2023	\$1,275.11
		2022	\$107.58
		2021	\$27.18
		2020	\$15.53
		2019	(\$10.22)
		2018	(\$2.98)
		2017	(\$0.44)
		2016	\$0.02



# LANE COUNTY

District	Fund	Account	Description	Year	Period Revenue
		55-0001-27101	Revenue	2015	\$0.61
				2014	\$0.93
				2013	\$0.53
				2012	\$0.53
				2011	\$0.54
				2010	\$0.02
				2009	\$0.04
				2008	\$0.09
				2007	\$0.04
				2006	\$0.04
				2005	\$0.04
				2002	\$0.09
		55-0001-27102	Interest Revenue	2023	\$2.69
				2022	\$6.54
				2021	\$4.18
				2020	\$4.36
				2019	(\$0.39)
				2018	\$0.21
				2017	(\$0.17)
				2016	\$0.01
				2015	\$0.30
				2014	\$0.53
				2013	\$0.34
				2012	\$0.01
				2011	\$0.03
				2010	\$0.02
				2009	\$0.03
				2008	\$0.06
				2007	\$0.04
				2006	\$0.05
				2005	\$0.05
				2002	(\$0.02)
		55-0001-27103	Refund Interest Revenue	2024	(\$11.13)
				Fund Total:	\$1,423.02
	55-000		RY		
		55-0002-27101	Revenue	2023	\$2,308.01
				2022	\$178.94
				2021	\$43.22
				2020	\$21.90
				2019	(\$14.18)
				2018	(\$3.60)
				2017	(\$0.89)
				2016	\$0.04
				2015	\$1.12
				2014	\$1.75
				2013	\$0.98
				2012	\$0.93
				2011	\$0.93
				2011	Ψ0.00
				2010	\$0.04
				2010	\$0.04
				2010 2009	\$0.04 \$0.07
				2010	\$0.04



District	Fund	Account	Description	Year	Period Revenue
		55-0002-27101	Revenue	2005	\$0.09
				2002	\$0.19
		55-0002-27102	Interest Revenue	2023	\$4.94
				2022	\$10.91
				2021	\$6.62
				2020	\$6.13
				2019	(\$0.49)
				2018	\$0.26
				2017	(\$0.33)
				2016	\$0.02
				2015	\$0.56
				2014	\$0.99
				2013	\$0.60
				2012	\$0.02
				2011	\$0.04
				2010	\$0.03
				2009	\$0.06
				2008	\$0.09
				2007	\$0.09
				2006	\$0.10
				2005	\$0.10
				2002	(\$0.03)
		55-0002-27103	Refund Interest Revenue	2024	(\$15.52)
				Fund Total:	\$2,555.01
	55-000	3 OREGON DEPT. OF FORESTRY			
		55-0003-27101	Revenue	2023	\$2,407.19
				2022	\$205.75
				2021	\$51.84
				2020	\$28.22
				2019	(\$18.52)
				2018	(\$4.77)
				2017	(\$1.08)
				2016	\$0.05
				2015	\$1.42
				2014	\$2.14
				2013	\$1.21
				2012	\$1.20
				2011	\$1.23
				2010	\$0.05
				2009	\$0.09
				2008	\$0.17
				2007	\$0.10
				2006	\$0.10
				2005	\$0.10
				2002	\$0.21
		55-0003-27102	Interest Revenue	2023	\$5.15
				2022	\$12.53
				2021	\$7.95
				2020	\$7.91
				2019	(\$0.67)
				2018	\$0.34
				2017	(\$0.41)
				2016	\$0.02





District Fund	I Account	Description	Year	Period Revenue
	55-0003-27102	Interest Revenue	2015	\$0.71
			2014	\$1.21
			2013	\$0.75
			2012	\$0.04
			2011	\$0.07
			2010	\$0.04
			2009	\$0.08
			2008	\$0.14
			2007	\$0.10
			2006	\$0.11
			2005	\$0.11
	55,0000,07400	D ( )   ( )	2002	(\$0.04)
	55-0003-27103	Refund Interest Revenue	2024	(\$20.10)
			Fund Total:	\$2,692.74
			District Total:	\$8,141.50
			Totals by Year: 2024	(\$55.90)
			2023	\$7,344.22
			2022	\$621.70
			2021	\$170.11
			2020	\$101.12
			2019	(\$53.13)
			2018	(\$12.84)
			2017	(\$3.91)
			2016	\$0.19
			2015	\$5.53
			2014	\$8.93
			2013	\$5.28
			2012	\$3.26
			2011	\$3.36
			2010	\$0.24
			2009	\$0.43
			2008	\$0.73
			2007	\$0.55
			2006	\$0.58
			2005	\$0.58
			2002	\$0.47



District	Fund	Account	Description	Year	Period Revenue
PLEASA	NT HILL	RURAL FIRE PROTECTION DIST			
	60-6048	B PLEASANT HILL RFPD			
		60-6048-27101	Revenue	2023	\$1,827.91
				2022	\$150.38
				2021	\$36.07
				2020	\$19.07
				2019	(\$12.07)
				2018	(\$3.40)
				2017	(\$0.76)
				2016	\$0.04
				2015	\$0.96
				2014	\$1.43
				2013	\$0.79
				2012	\$0.76
				2011	\$0.76
				2010	\$0.03
				2009	\$0.05
				2008	\$0.07
				2007	\$0.06
				2006	\$0.06
				2005	\$0.06
				2002	\$0.14
		60-6048-27102	Interest Revenue	2023	\$3.90
				2022	\$9.14
				2021	\$5.56
				2020	\$5.35
				2019	(\$0.44)
				2018	\$0.25
				2017	(\$0.28)
				2016	\$0.02
				2015	\$0.49
				2014	\$0.82
				2013	\$0.49
				2012	\$0.02
				2011	\$0.04
				2010	\$0.02
				2009	\$0.04
				2008	\$0.06
				2007	\$0.07
				2006	\$0.07
				2005	\$0.07
			5.6.11.	2002	(\$0.02)
		60-6048-27103	Refund Interest Revenue	2024	(\$13.22)
				Fund Total:	\$2,034.86



District Fund Period Revenue Account Description Year \$2,034.86 **District Total:** 2024 (\$13.22) Totals by Year: 2023 \$1,831.81 2022 \$159.52 2021 \$41.63 2020 \$24.42 2019 (\$12.51) 2018 (\$3.15) 2017 (\$1.04) 2016 \$0.06 2015 \$1.45 2014 \$2.25 2013 \$1.28 2012 \$0.78 2011 \$0.80 2010 \$0.05 2009 \$0.09 2008 \$0.13 2007 \$0.13

2006

2005

2002

\$0.13

\$0.13



District	Fund	Account	Description	Year	Period Revenue
SANTA	CLARA R	RURAL FIRE PROTECTION DIST			
	60-6052	2 SANTA CLARA RFPD			
		60-6052-27101	Revenue	2023	\$4,575.87
				2022	\$384.16
				2021	\$93.69
				2020	\$49.98
				2019	(\$32.08)
				2018	(\$9.07)
				2017	(\$1.99)
				2016	\$0.10
				2015	\$2.57
				2014	\$2.72
				2013	\$2.39
				2012	\$2.28
				2011	\$2.32
				2010	\$0.09
				2009	\$0.15
				2008	\$0.13
				2007	\$0.14
				2006	\$0.14
				2005	\$0.14
				2002	\$0.30
		60-6052-27102	Interest Revenue	2023	\$9.80
				2022	\$23.40
				2021	\$14.42
				2020	\$14.05
				2019	(\$1.17)
				2018	\$0.65
				2017	(\$0.75)
				2016	\$0.04
				2015	\$1.32
				2014	\$1.55
				2013	\$1.49
				2012	\$0.07
				2011	\$0.12
				2010	\$0.08
				2009	\$0.14
				2008	\$0.13
				2007	\$0.14
				2006	\$0.15
				2005	\$0.16
			<b>5</b>	2002	(\$0.05)
		60-6052-27103	Refund Interest Revenue	2024	(\$35.10)
				Fund Total:	\$5,104.67



District Fund Period Revenue Account Description Year \$5,104.67 **District Total:** 2024 (\$35.10) Totals by Year: 2023 \$4,585.67 2022 \$407.56 2021 \$108.11 2020 \$64.03 2019 (\$33.25) 2018 (\$8.42)

2017

2016

2015

2014

2013

2012

2011

2010

2009

2008

2007

2006

2005

2002

(\$2.74)

\$0.14

\$3.89

\$4.27

\$3.88

\$2.35

\$2.44

\$0.17

\$0.29

\$0.26

\$0.28

\$0.29

\$0.30



District	Fund	Account	Description	Year	Period Revenue
SIUSLA	W VALLE	Y FIRE & RESCUE			
	60-6056	SIUSLAW VALLEY FIRE & RESCUE			
		60-6056-27101	Revenue	2023	\$11,916.56
				2022	\$989.49
				2021	\$241.77
				2020	\$127.01
				2019	(\$81.14)
				2018	(\$16.82)
				2017	(\$3.67)
				2016	\$0.17
				2015	\$4.71
				2014	\$7.17
				2013	\$3.27
				2012	\$3.02
				2011	\$3.06
				2010	\$0.10
				2009	\$0.16
				2008	\$0.23
				2007	\$0.23
				2006	\$0.22
				2005	\$0.21
				2002	\$0.44
		60-6056-27102	Interest Revenue	2023	\$25.50
				2022	\$60.32
				2021	\$37.15
				2020	\$35.67
				2019	(\$2.92)
				2018	\$1.18
				2017	(\$1.37)
				2016	\$0.08
				2015	\$2.41
				2014	\$4.08
				2013	\$2.05
				2012	\$0.09
				2011	\$0.16
				2010	\$0.08
				2009	\$0.15
				2008	\$0.21
				2007	\$0.23
				2006	\$0.24
				2005	\$0.24
				2002	(\$0.08)
		60-6056-27103	Refund Interest Revenue	2024	(\$88.12)
				Fund Total:	\$13,273.54



District Fund Period Revenue Account Description Year \$13,273.54 **District Total:** 2024 (\$88.12) Totals by Year: 2023 \$11,942.06 2022 \$1,049.81 2021 \$278.92 2020 \$162.68 2019 (\$84.06) 2018 (\$15.64)2017 (\$5.04) 2016 \$0.25 2015 \$7.12 2014 \$11.25 2013 \$5.32 2012 \$3.11 2011 \$3.22 2010 \$0.18 2009 \$0.31 2008 \$0.44 2007 \$0.46

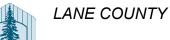
2006

2005

2002

\$0.46

\$0.45



District	Fund	Account	Description	Year	Period Revenue
SOUTH	LANE CO	OUNTY FIRE & RESCUE			
	60-6065	SOUTH LANE COUNTY FIRE & RESC	UE		
		60-6065-27101	Revenue	2023	\$13,705.43
				2022	\$1,142.82
				2021	\$275.39
				2020	\$171.35
				2019	(\$108.98)
				2018	(\$31.03)
				2017	(\$6.80)
				2016	\$0.32
				2015	\$7.19
				2014	\$10.68
				2013	\$5.87
				2012	\$4.01
				2011	\$4.07
				2010	\$0.16
				2009	\$0.27
				2008	\$0.36
				2007	\$0.36
				2006	\$0.35
				2005	\$0.34
		60-6065-27102	Interest Revenue	2023	\$29.36
				2022	\$69.67
				2021	\$42.34
				2020	\$48.14
				2019	(\$3.94)
				2018	\$2.20
				2017	(\$2.55)
				2016	\$0.15
				2015	\$3.68
				2014	\$6.07
				2013	\$3.67
				2012	\$0.13
				2011	\$0.21
				2010	\$0.13
				2009	\$0.25
				2008	\$0.35
				2007	\$0.37
				2006	\$0.39
				2005	\$0.39
		60-6065-27103	Refund Interest Revenue	2024	(\$118.61)
				Fund Total:	\$15,264.56



District Fund Period Revenue Account Description Year **District Total:** \$15,264.56 2024 (\$118.61) Totals by Year: 2023 \$13,734.79 2022 \$1,212.49 2021 \$317.73 2020 \$219.49 2019 (\$112.92) 2018 (\$28.83)2017 (\$9.35) 2016 \$0.47 2015 \$10.87 2014 \$16.75 2013 \$9.54 2012 \$4.14 2011 \$4.28 2010 \$0.29 2009 \$0.52 2008 \$0.71

2007

2006


2005

\$0.73

\$0.74



District	Fund	Account	Description	Year	Period Revenue
SOUTH	ERN LAN	E COUNTY FIRE PROTECTION DIS			_
	60-6064	SOUTHERN LANE COUNTY FIRE PR	OTECTION DISTRICT		
		60-6064-27101	Revenue	2002	\$0.25
		60-6064-27102	Interest Revenue	2002	(\$0.04)
				Fund Total:	\$0.21
				District Total:	\$0.21
				Totals by Year: 2002	\$0.21



District	Fund	Account	Description	Year	Period Revenue
SWISSH	IOME DE	ADWOOD RURAL FIRE PROTECTION			
	60-6068	S SWISSHOME DEADWOOD RFPD			
		60-6068-27101	Revenue	2023	\$337.13
				2022	\$28.36
				2021	\$6.82
				2020	\$3.60
				2019	(\$2.32)
				2018	(\$0.51)
				2017	(\$0.11)
				2016	\$0.01
				2015	\$0.15
				2014	\$0.21
				2013	\$0.12
				2012	\$0.12
				2011	\$0.12
				2009	\$0.01
				2008	\$0.01
				2007	\$0.01
				2006	\$0.01
				2005	\$0.01
				2002	\$0.02
		60-6068-27102	Interest Revenue	2023	\$0.72
				2022	\$1.71
				2021	\$1.04
				2020	\$1.05
				2019	(\$0.09)
				2018	\$0.03
				2017	(\$0.04)
				2015	\$0.07
				2014	\$0.12
				2013	\$0.07
				2011	\$0.01
				2009	\$0.01
				2008	\$0.01
				2007	\$0.01
				2006	\$0.01
				2005	\$0.01
		60-6068-27103	Refund Interest Revenue	2024	(\$2.52)
				Fund Total:	\$375.99



District Fund Period Revenue Account Description Year \$375.99 **District Total:** 2024 Totals by Year: (\$2.52) 2023 \$337.85 2022 \$30.07 2021 \$7.86 2020 \$4.65 2019 (\$2.41) 2018 (\$0.48)2017 (\$0.15) 2016 \$0.01 2015 \$0.22 2014 \$0.33 2013 \$0.19 2012 \$0.12 2011 \$0.13 2009 \$0.02 2008 \$0.02 2007 \$0.02

2006

2005

2002

\$0.02

\$0.02



District	Fund	Account	Description	Year	Period Revenue
UPPER	MCKENZ	IE RURAL FIRE PROTECTION DIS			
	60-6075	UPPER MCKENZIE RFPD			
		60-6075-27101	Revenue	2023	\$993.91
				2022	\$78.38
				2021	\$18.74
				2020	\$11.62
				2019	(\$7.25)
				2018	(\$2.04)
				2017	(\$0.46)
				2016	\$0.02
				2015	\$0.60
				2014	\$0.90
				2013	\$0.49
				2012	\$0.34
				2011	\$0.34
				2010	\$0.01
				2009	\$0.02
				2008	\$0.02
				2007	\$0.02
				2006	\$0.01
				2005	\$0.02
				2002	\$0.05
		60-6075-27102	Interest Revenue	2023	\$2.13
				2022	\$4.77
				2021	\$2.89
				2020	\$3.29
				2019	(\$0.28)
				2018	\$0.15
				2017	(\$0.18)
				2016	\$0.01
				2015	\$0.30
				2014	\$0.52
				2013	\$0.32
				2012	\$0.01
				2011	\$0.02
				2010	\$0.01
				2009	\$0.02
				2008	\$0.02
				2007	\$0.03
				2006	\$0.02
				2005	\$0.03
				2002	(\$0.01)
		60-6075-27103	Refund Interest Revenue	2024	(\$7.88)
				Fund Total:	\$1,101.93



District Fund Period Revenue Account Description Year \$1,101.93 **District Total:** 2024 Totals by Year: (\$7.88) 2023 \$996.04 2022 \$83.15 2021 \$21.63 2020 \$14.91 2019 (\$7.53) 2018 (\$1.89)2017 (\$0.64) 2016 \$0.03 2015 \$0.90 2014 \$1.42 2013 \$0.81 2012 \$0.35 2011 \$0.36 2010 \$0.02 2009 \$0.04 2008 \$0.04 2007 \$0.05

2006

2005

2002

\$0.03

\$0.05



District	Fund	Account	Description	Year	Period Revenue
WILLAK	ENZIE RI	URAL FIRE PROTECTION DIST			
	60-6080	WILLAKENZIE RFPD			
		60-6080-27101	Revenue	2023	\$2,527.37
				2022	\$207.32
				2021	\$49.88
				2020	\$27.29
				2019	(\$17.51)
				2018	(\$4.94)
				2017	(\$1.07)
				2016	\$0.05
				2015	\$1.40
				2014	\$2.15
				2013	\$1.24
				2012	\$1.21
				2011	\$1.22
				2010	\$0.05
				2009	\$0.09
				2008	\$0.11
				2007	\$0.12
				2006	\$0.12
				2005	\$0.11
				2002	\$0.23
		60-6080-27102	Interest Revenue	2023	\$5.41
				2022	\$12.62
				2021	\$7.65
				2020	\$7.66
				2019	(\$0.61)
				2018	\$0.35
				2017	(\$0.41)
				2016	\$0.02
				2015	\$0.71
				2014	\$1.22
				2013	\$0.77
				2012	\$0.04
				2011	\$0.07
				2010	\$0.04
				2009	\$0.08
				2008	\$0.10
				2007	\$0.12
				2006	\$0.12
				2005	\$0.13
				2002	(\$0.04)
		60-6080-27103	Refund Interest Revenue	2024	(\$19.13)
				Fund Total:	\$2,813.36



District Fund Period Revenue Account Description Year \$2,813.36 **District Total:** 2024 Totals by Year: (\$19.13) 2023 \$2,532.78 2022 \$219.94 2021 \$57.53 2020 \$34.95 2019 (\$18.12) 2018 (\$4.59)2017 (\$1.48) 2016 \$0.07 2015 \$2.11 2014 \$3.37 2013 \$2.01 2012 \$1.25 2011 \$1.29 2010 \$0.09 2009 \$0.17 2008 \$0.21 2007 \$0.24

2006

2005

2002

\$0.24

\$0.24



District	Fund	Account	Description	Year	Period Revenue
ZUMWA	LT RURA	AL FIRE PROTECTION DISTRICT			
	60-6084	ZUMWALT RFPD			
		60-6084-27101	Revenue	2023	\$1,376.71
				2022	\$115.55
				2021	\$28.63
				2020	\$14.90
				2019	(\$9.58)
				2018	(\$2.78)
				2017	(\$0.60)
				2016	\$0.03
				2015	\$0.75
				2014	\$1.12
				2013	\$0.62
				2012	\$0.58
				2011	\$0.59
				2010	\$0.02
				2009	\$0.04
				2008	\$0.05
				2007	\$0.05
				2006	\$0.05
				2005	\$0.05
				2002	\$0.12
		60-6084-27102	Interest Revenue	2023	\$2.95
				2022	\$7.04
				2021	\$4.41
				2020	\$4.20
				2019	(\$0.37)
				2018	\$0.20
				2017	(\$0.22)
				2016	\$0.01
				2015	\$0.40
				2014	\$0.64
				2013	\$0.39
				2012	\$0.02
				2011	\$0.03
				2010	\$0.02
				2009	\$0.04
				2008	\$0.05
				2007	\$0.06
				2006	\$0.06
				2005	\$0.06
				2002	(\$0.02)
		60-6084-27103	Refund Interest Revenue	2024	(\$10.50)
				Fund Total:	\$1,536.37



District Fund Period Revenue Account Description Year \$1,536.37 **District Total:** 2024 Totals by Year: (\$10.50) 2023 \$1,379.66 2022 \$122.59 2021 \$33.04 2020 \$19.10 2019 (\$9.95)2018 (\$2.58)2017 (\$0.82) 2016 \$0.04 2015 \$1.15 2014 \$1.76 2013 \$1.01 2012 \$0.60 2011 \$0.62 2010 \$0.04 2009 \$0.08 2008 \$0.10 2007 \$0.11

2006

2005

2002

\$0.11

\$0.11



District	Fund	Account	Description	Year	Period Revenue
FERN R	IDGE LIB	RARY DISTRICT			
	69-6925	FERN RIDGE LIBRARY DISTRICT			
		69-6925-27101	Revenue	2023	\$3,147.27
				2022	\$261.08
				2021	\$62.73
				2020	\$32.86
				2019	(\$20.89)
				2018	(\$5.86)
				2017	(\$1.29)
				2016	\$0.05
				2015	\$1.37
				2014	\$2.05
				2013	\$1.09
				2012	\$1.07
				2011	\$1.12
				2010	\$0.05
				2009	\$0.08
				2008	\$0.10
				2007	\$0.11
				2006	\$0.10
				2005	\$0.10
				2002	\$0.16
		69-6925-27102	Interest Revenue	2023	\$6.74
				2022	\$15.91
				2021	\$9.67
				2020	\$9.24
				2019	(\$0.75)
				2018	\$0.41
				2017	(\$0.48)
				2016	\$0.02
				2015	\$0.70
				2014	\$1.17
				2013	\$0.67
				2012	\$0.03
				2011	\$0.06
				2010	\$0.04
				2009	\$0.07
				2008	\$0.10
				2007	\$0.10
				2006	\$0.11
				2005	\$0.11
				2002	(\$0.03)
		69-6925-27103	Refund Interest Revenue	2024	(\$22.88)
				Fund Total:	\$3,504.36



District Fund Period Revenue Account Description Year \$3,504.36 **District Total:** 2024 (\$22.88) Totals by Year: 2023 \$3,154.01 2022 \$276.99 2021 \$72.40 2020 \$42.10 2019 (\$21.64) 2018 (\$5.45)2017 (\$1.77) 2016 \$0.07 2015 \$2.07 2014 \$3.22 2013 \$1.76 2012 \$1.10 2011 \$1.18 2010 \$0.09

2009

2008

2007

2006

2005

2002

\$0.15

\$0.20

\$0.21

\$0.21

\$0.21



District	Fund	Account	Description	Year	Period Revenue
LANE LI	BRARY [	DISTRICT			
	69-6950	LANE LIBRARY DISTRICT			
		69-6950-27101	Revenue	2023	\$1,894.33
				2022	\$158.36
				2021	\$38.36
				2020	\$20.29
				2019	(\$13.02)
				2018	(\$3.66)
				2017	(\$0.78)
				2016	\$0.04
				2015	\$0.99
				2014	\$1.50
				2013	\$0.83
				2012	\$0.81
				2011	\$0.80
				2010	\$0.04
				2009	\$0.05
				2008	\$0.07
				2007	\$0.06
				2006	\$0.06
				2005	\$0.06
		69-6950-27102	Interest Revenue	2023	\$4.03
				2022	\$9.67
				2021	\$5.91
				2020	\$5.72
				2019	(\$0.46)
				2018	\$0.25
				2017	(\$0.29)
				2016	\$0.02
				2015	\$0.51
				2014	\$0.85
				2013	\$0.51
				2012	\$0.02
				2011	\$0.04
				2010	\$0.03
				2009	\$0.05
				2008	\$0.06
				2007	\$0.07
				2006	\$0.07
				2005	\$0.07
		69-6950-27103	Refund Interest Revenue	2024	(\$14.25)
				Fund Total:	\$2,112.07



District Fund Period Revenue Account Description Year \$2,112.07 **District Total:** 2024 (\$14.25) Totals by Year: 2023 \$1,898.36 2022 \$168.03 2021 \$44.27 2020 \$26.01 2019 (\$13.48) 2018 (\$3.41) 2017 (\$1.07) 2016 \$0.06 2015 \$1.50 2014 \$2.35 2013 \$1.34 2012 \$0.83 2011 \$0.84 2010 \$0.07 2009 \$0.10 2008 \$0.13

2007

2006

2005

\$0.13

\$0.13



District	Fund	Account	Description	Year	Period Revenue
SIUSLA	W PUBLI	C LIBRARY DISTRICT			
	69-6975	SIUSLAW PUBLIC LIBRARY DISTRIC	ст		
		69-6975-27101	Revenue	2023	\$4,406.89
				2022	\$368.44
				2021	\$89.55
				2020	\$47.05
				2019	(\$30.10)
				2018	(\$8.43)
				2017	(\$1.84)
				2016	\$0.09
				2015	\$2.36
				2014	\$3.62
				2013	\$2.02
				2012	\$1.95
				2011	\$2.00
				2010	\$0.07
				2009	\$0.13
				2008	\$0.20
				2007	\$0.20
				2006	\$0.20
				2005	\$0.19
				2002	\$0.41
		69-6975-27102	Interest Revenue	2023	\$9.43
				2022	\$22.47
				2021	\$13.76
				2020	\$13.22
				2019	(\$1.09)
				2018	\$0.60
				2017	(\$0.69)
				2016	\$0.04
				2015	\$1.21
				2014	\$2.06
				2013	\$1.26
				2012	\$0.06
				2011	\$0.11
				2010	\$0.07
				2009	\$0.12
				2008	\$0.20
				2007	\$0.21
				2006	\$0.22
				2005	\$0.22
				2002	(\$0.07)
		69-6975-27103	Refund Interest Revenue	2024	(\$32.95)
				Fund Total:	\$4,915.46



District Fund Period Revenue Account Description Year \$4,915.46 **District Total:** 2024 (\$32.95) Totals by Year: 2023 \$4,416.32 2022 \$390.91 2021 \$103.31 2020 \$60.27 2019 (\$31.19) 2018 (\$7.83)2017 (\$2.53) 2016 \$0.13 2015 \$3.57 2014 \$5.68 2013 \$3.28 2012 \$2.01 2011 \$2.11 2010 \$0.14 2009 \$0.25 2008 \$0.40 2007 \$0.41

2006

2005

2002

\$0.42

\$0.41



District	Fund	Account	Description	Year	Period Revenue
RIVER F	ROAD PA	RK & RECREATION DISTRICT			
	70-7010	RIVER ROAD PARK & REC	REATION DISTRICT		
		70-7010-27101	Revenue	2023	\$8,308.58
				2022	\$699.58
				2021	\$170.85
				2020	\$91.09
				2019	(\$58.36)
				2018	(\$16.58)
				2017	(\$3.62)
				2016	\$0.17
				2015	\$4.67
				2014	\$7.75
				2013	\$4.36
				2012	\$4.20
				2011	\$4.23
				2010	\$0.17
				2009	\$0.28
				2008	\$0.34
				2007	\$0.35
				2006	\$0.35
				2005	\$0.35
				2002	\$0.80
		70-7010-27102	Interest Revenue	2023	\$17.82
				2022	\$42.60
				2021	\$26.25
				2020	\$25.58
				2019	(\$2.10)
				2018	\$1.17
				2017	(\$1.35)
				2016	\$0.08
				2015	\$2.39
				2014	\$4.41
				2013	\$2.73
				2012	\$0.13
				2011	\$0.22
				2010	\$0.14
				2009	\$0.25
				2008	\$0.34
				2007	\$0.36
				2006	\$0.39
				2005	\$0.40
				2002	(\$0.14)
		70-7010-27103	Refund Interest Revenue	2024	(\$63.85)
				Fund Total:	\$9,277.38



District Fund Period Revenue Account Description Year \$9,277.38 **District Total:** 2024 (\$63.85) Totals by Year: 2023 \$8,326.40 2022 \$742.18 2021 \$197.10 2020 \$116.67 2019 (\$60.46) 2018 (\$15.41)2017 (\$4.97) 2016 \$0.25 2015 \$7.06 2014 \$12.16 2013 \$7.09 2012 \$4.33 2011 \$4.45 2010 \$0.31 2009 \$0.53 2008 \$0.68 2007 \$0.71

2006

2005

2002

\$0.74

\$0.75



District	Fund	Account	Description	Year	Period Revenue
WILLAN	IALANE I	PARK & RECREATION DISTRICT			
	70-7020	WILLAMALANE PARK & RECREATION	ON DISTRICT		
		70-7020-27101	Revenue	2023	\$47,895.39
				2022	\$4,053.23
				2021	\$982.28
				2020	\$526.02
				2019	(\$344.10)
				2018	(\$98.04)
				2017	(\$21.57)
				2016	\$1.05
				2015	\$27.99
				2014	\$44.22
				2013	\$24.77
				2012	\$19.84
				2011	\$19.97
				2010	\$0.76
				2009	\$1.37
				2008	\$1.88
				2007	\$1.96
				2006	\$1.93
				2005	\$1.95
				2002	\$4.27
		70-7020-27102	Interest Revenue	2023	\$102.53
				2022	\$247.03
				2021	\$150.92
				2020	\$147.72
				2019	(\$12.50)
				2018	\$6.94
				2017	(\$8.08)
				2016	\$0.48
				2015	\$14.32
				2014	\$25.14
				2013	\$15.47
				2012	\$0.62
				2011	\$1.04
				2010	\$0.64
				2009	\$1.21
				2008	\$1.82
				2007	\$1.99
				2006	\$2.08
				2005	\$2.23
				2002	(\$0.74)
		70-7020-27103	Refund Interest Revenue	2024	(\$376.09)
				Fund Total:	\$53,469.94



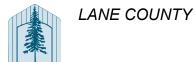
District Fund Account Description Year Period Revenue

District Total: \$53,469.94

Distric	t Total:	\$53,469.94
Totals by Year:	2024	(\$376.09)
	2023	\$47,997.92
	2022	\$4,300.26
	2021	\$1,133.20
	2020	\$673.74
	2019	(\$356.60)
	2018	(\$91.10)
	2017	(\$29.65)
	2016	\$1.53
	2015	\$42.31
	2014	\$69.36
	2013	\$40.24
	2012	\$20.46
	2011	\$21.01
	2010	\$1.40
	2009	\$2.58
	2008	\$3.70
	2007	\$3.95
	2006	\$4.01
	2005	\$4.18
	2002	\$3.53



District	Fund	Account	Description		Year	Period Revenue
ALSEA S	SCHOOL	DISTRICT 7J				_
	45-4114	ALSEA SCHOOL DISTRICT 7J				
		45-4114-27101	Revenue		2023	\$54.93
					2022	\$4.47
					2021	\$1.14
					2020	\$0.45
					2019	(\$0.29)
					2018	(\$0.09)
					2017	(\$0.02)
					2015	\$0.02
					2014	\$0.03
					2013	\$0.02
					2012	\$0.02
					2011	\$0.02
		45-4114-27102	Interest Revenue		2023	\$0.17
					2022	\$0.43
					2021	\$0.31
					2020	\$0.21
					2019	(\$0.02)
					2018	\$0.01
					2017	(\$0.01)
					2015	\$0.02
					2014	\$0.03
					2013	\$0.02
					2005	\$0.01
		45-4114-27103	Refund Interest Revenue		2024	(\$0.33)
				Fund	d Total:	\$61.55
				Distric	t Total:	\$61.55
				Totals by Year:	2024	(\$0.33)
					2023	\$55.10
					2022	\$4.90
					2021	\$1.45
					2020	\$0.66
					2019	(\$0.31)
					2018	(\$0.08)
					2017	(\$0.03)
					2015	\$0.04
					2014	\$0.06
					2013	\$0.04
					2013	\$0.04
					2012	\$0.02 \$0.02
					2005	\$0.01



District	Fund	Account	Description	Year	Period Revenue
BETHEL	SCHOO	L DISTRICT 52			
	45-4052	BETHEL SCHOOL DISTRICT 52			
		45-4052-27101	Revenue	2023	\$71,641.21
				2022	\$6,024.59
				2021	\$1,447.86
				2020	\$769.62
				2019	(\$492.77)
				2018	(\$138.22)
				2017	(\$29.72)
				2016	\$1.39
				2015	\$49.76
				2014	\$74.63
				2013	\$40.55
				2012	\$39.76
				2011	\$40.07
				2010	\$1.57
				2009	\$3.16
				2008	\$4.22
				2007	\$4.09
				2006	\$4.04
				2005	\$3.86
		45-4052-27102	Interest Revenue	2002	\$8.56
		45-4052-27102	Interest Revenue	2023 2022	\$249.44
					\$596.84
				2021 2020	\$355.83 \$344.09
				2019	\$344.98 (\$30.61)
				2019	(\$30.61) \$13.26
				2017	(\$18.11)
				2016	\$1.04
				2015	\$41.43
				2013	\$69.01
				2013	\$41.20
				2012	\$2.00
				2012	\$3.41
				2010	\$2.14
				2009	\$4.57
				2008	\$6.48
				2007	\$6.76
				2006	\$7.08
				2005	\$7.17
				2002	(\$2.42)
		45-4052-27103	Refund Interest Revenue	2024	(\$539.43)
				Fund Total:	\$80,660.30
	47-4521				
		47-4521-27101	Revenue	2023	\$24,474.30
				2022	\$2,065.54
				2021	\$516.04
				2020	\$282.10
				2019	(\$153.91)
				2018	(\$42.79)
				2017	(\$9.50)
				2016	\$0.45





District Fu	nd Account	Description	Year	Period Revenue
DISTRICT FU				
	47-4521-27102	Interest Revenue	2023	\$85.19
			2022	\$204.63
			2021	\$126.83
			2020	\$126.43
			2019	(\$9.58)
			2018	\$4.10
			2017	(\$5.78
		5.6.11.1.15	2016	\$0.33
	47-4521-27103	Refund Interest Revenue	2024	(\$169.87
			Fund Total:	\$27,494.51
			District Total:	\$108,154.81
			Totals by Year: 2024	(\$709.30
			2023	\$96,450.14
			2022	\$8,891.60
			2021	\$2,446.56
			2020	\$1,523.13
			2019	(\$686.87
			2018	(\$163.65
			2017	(\$63.11
			2016	\$3.21
			2015	\$91.19
			2014	\$143.64
			2013	\$81.75
			2012	\$41.76
			2011	\$43.48
			2010	\$3.71
			2009	\$7.73
			2008	\$10.70
			2007	\$10.85
			2006	\$11.12
			2005	\$11.03
			2002	\$6.14



District	Fund	Account	Description	Year	Period Revenue
BLACHI	Y SCHO	OL DISTRICT 90			
	45-4090	BLACHLY SCHOOL DISTRICT			
		45-4090-27101	Revenue	2023	\$1,394.82
				2022	\$116.59
				2021	\$28.05
				2020	\$14.53
				2019	(\$9.30)
				2018	(\$2.56)
				2017	(\$0.57)
				2016	\$0.03
				2015	\$0.72
				2014	\$1.09
				2013	\$0.59
				2012	\$0.58
				2011	\$0.58
				2010	\$0.02
				2009	\$0.04
				2008	\$0.05
				2007	\$0.05
				2006	\$0.05
				2005	\$0.05
				2002	\$0.11
		45-4090-27102	Interest Revenue	2023	\$4.85
				2022	\$11.54
				2021	\$6.93
				2020	\$6.49
				2019	(\$0.58)
				2018	\$0.24
				2017	(\$0.34)
				2016	\$0.02
				2015	\$0.61
				2014	\$1.01
				2013	\$0.60
				2012	\$0.03
				2011	\$0.04
				2010	\$0.03
				2009	\$0.06
				2008	\$0.08
				2007	\$0.09
				2006	\$0.10
				2005	\$0.10
				2002	(\$0.03)
		45-4090-27103	Refund Interest Revenue	2024	(\$10.19)
				Fund Total:	\$1,567.20



District Fund Period Revenue Account Description Year \$1,567.20 **District Total:** 2024 (\$10.19) Totals by Year: 2023 \$1,399.67 2022 \$128.13 2021 \$34.98 2020 \$21.02 2019 (\$9.88)2018 (\$2.32)2017 (\$0.91) 2016 \$0.05 2015 \$1.33 2014 \$2.10 2013 \$1.19 2012 \$0.61 2011 \$0.62 2010 \$0.05 2009 \$0.10 2008 \$0.13 2007 \$0.14

2006

2005

2002

\$0.15

\$0.15



District	Fund	Account	Description	Year	Period Revenue
CRESW	ELL SCH	OOL DISTRICT 40			
	45-4040	CRESWELL SCHOOL DISTRICT 40			
		45-4040-27101	Revenue	2023	\$21,122.90
				2022	\$1,769.56
				2021	\$422.13
				2020	\$224.72
				2019	(\$148.98)
				2018	(\$43.27)
				2017	(\$9.45)
				2016	\$0.50
				2015	\$13.48
				2014	\$20.77
				2013	\$11.38
				2012	\$11.08
				2011	\$11.29
				2010	\$0.44
				2009	\$0.76
				2008	\$1.03
				2007	\$1.01
				2006	\$0.81
				2005	\$0.77
				2002	\$1.69
		45-4040-27102	Interest Revenue	2023	\$73.54
				2022	\$175.29
				2021	\$103.75
				2020	\$100.72
				2019	(\$9.25)
				2018	\$4.14
				2017	(\$5.75)
				2016	\$0.37
				2015	\$11.22
				2014	\$19.21
				2013	\$11.56
				2012	\$0.56
				2011	\$0.96
				2010	\$0.59
				2009	\$1.10
				2008	\$1.59
				2007	\$1.67
				2006	\$1.43
				2005	\$1.44
				2002	(\$0.48)
		45-4040-27103	Refund Interest Revenue	2024	(\$162.95)
				Fund Total:	\$23,743.33



District Fund Account Description Year **Period Revenue** \$23,743.33 **District Total:** 2024 Totals by Year: (\$162.95) 2023 \$21,196.44 2022 \$1,944.85 2021 \$525.88 2020 \$325.44 2019 (\$158.23) 2018 (\$39.13) 2017 (\$15.20) 2016 \$0.87 2015 \$24.70 2014 \$39.98 2013 \$22.94 2012 \$11.64 2011 \$12.25 2010 \$1.03 2009 \$1.86 2008 \$2.62 2007 \$2.68

2006

2005

2002

\$2.24

\$2.21

\$1.21



District	Fund	Account	Description	Year	Period Revenue
CROW-	APPLEG/	ATE-LORANE SCHOOL DISTRICT	T 66		
	45-4066	CROW-APPLEGATE-LORANI	E SCHOOL DISTRICT 66		
		45-4066-27101	Revenue	2023	\$8,023.74
				2022	\$676.14
				2021	\$161.16
				2020	\$83.35
				2019	(\$52.08)
				2018	(\$14.58)
				2017	(\$3.07)
				2016	\$0.12
				2015	\$3.25
				2014	\$4.81
				2013	\$2.62
				2012	\$2.52
				2011	\$2.82
				2010	\$0.11
				2009	\$0.21
				2008	\$0.28
				2007	\$0.29
				2006	\$0.28
				2005	\$0.25
				2002	\$0.65
		45-4066-27102	Interest Revenue	2023	\$27.95
				2022	\$66.98
				2021	\$39.60
				2020	\$37.37
				2019	(\$3.21)
				2018	\$1.40
				2017	(\$1.87)
				2016	\$0.09
				2015	\$2.71
				2014	\$4.44
				2013	\$2.66
				2012	\$0.13
				2011	\$0.24
				2010	\$0.15
				2009	\$0.30
				2008	\$0.43
				2007	\$0.47
				2006	\$0.49
				2005	\$0.47
		45 4000 07400	Defined Interest December	2002	(\$0.18)
		45-4066-27103	Refund Interest Revenue	2024	(\$57.16)
				Fund Total:	\$9,016.33



District Fund Period Revenue Account Description Year \$9,016.33 **District Total:** 2024 (\$57.16) Totals by Year: 2023 \$8,051.69 2022 \$743.12 2021 \$200.76 2020 \$120.72 2019 (\$55.29) 2018 (\$13.18)2017 (\$4.94)2016 \$0.21 2015 \$5.96 2014 \$9.25 2013 \$5.28 2012 \$2.65 2011 \$3.06 2010 \$0.26 2009 \$0.51

2008

2007

2006

2005

2002

\$0.71

\$0.76

\$0.77

\$0.72



District	Fund	Account	Description	Year	Period Revenue
EUGENI	E SCHOO	L DISTRICT 4J			
	45-4004	EUGENE SCHOOL DISTRICT 4J			
		45-4004-27101	Revenue	2023	\$563,459.77
				2022	\$47,183.30
				2021	\$10,330.27
				2020	\$5,898.63
				2019	(\$3,746.26)
				2018	(\$967.75)
				2017	(\$206.77)
				2016	\$9.75
				2015	\$258.96
				2014	\$385.47
				2013	\$206.33
				2012	\$186.10
				2011	\$198.52
				2010	\$7.92
				2009	\$15.07
				2008	\$19.55
				2007	\$19.90
				2006	\$20.01
				2005	\$18.56
				2002	\$37.00
		45-4004-27102	Interest Revenue	2023	\$1,962.15
				2022	\$4,674.13
				2021	\$2,538.88
				2020	\$2,644.10
				2019	(\$232.81)
				2018	\$92.77
				2017	(\$126.01)
				2016	\$7.26
				2015	\$215.55
				2014	\$356.45
				2013	\$209.61
				2012	\$9.37
				2011	\$16.87
				2010	\$10.78
				2009	\$21.77
				2008	\$30.43
				2007	\$32.88
				2006	\$35.14
				2005	\$34.52
				2002	(\$10.46)
		45-4004-27103	Refund Interest Revenue	2024	(\$4,093.02)
				Fund Total:	\$631,764.69



District Fund Account Description Year Period Revenue

District Total: \$631,764.69

District	Total:	\$631,764.69
Totals by Year:	2024	(\$4,093.02)
	2023	\$565,421.92
	2022	\$51,857.43
	2021	\$12,869.15
	2020	\$8,542.73
	2019	(\$3,979.07)
	2018	(\$874.98)
	2017	(\$332.78)
	2016	\$17.01
	2015	\$474.51
	2014	\$741.92
	2013	\$415.94
	2012	\$195.47
	2011	\$215.39
	2010	\$18.70
	2009	\$36.84
	2008	\$49.98
	2007	\$52.78
	2006	\$55.15
	2005	\$53.08
	2002	\$26.54



District	Fund	Account	Description	Year	Period Revenue
FERN R	IDGE SCI	HOOL DISTRICT 28J			
	45-4028	FERN RIDGE SCHOOL DISTRICT 28J			
		45-4028-27101	Revenue	2023	\$29,572.85
				2022	\$2,463.34
				2021	\$560.04
				2020	\$300.88
				2019	(\$196.31)
				2018	(\$54.82)
				2017	(\$11.93)
				2016	\$0.56
				2015	\$15.17
				2014	\$22.65
				2013	\$12.55
				2012	\$11.97
				2011	\$12.33
				2010	\$0.47
				2009	\$0.82
				2008	\$1.08
				2007	\$1.06
				2006	\$1.09
				2005	\$1.05
				2002	\$2.16
		45-4028-27102	Interest Revenue	2023	\$102.97
				2022	\$244.05
				2021	\$137.64
				2020	\$134.87
				2019	(\$12.21)
				2018	\$5.25
				2017	(\$7.27)
				2016	\$0.42
				2015	\$12.63
				2014	\$20.96
				2013	\$12.75
				2012	\$0.61
				2011	\$1.04
				2010	\$0.64
				2009	\$1.19
				2008	\$1.68
				2007	\$1.75
				2006	\$1.92
				2005	\$1.95
				2002	(\$0.61)
		45-4028-27103	Refund Interest Revenue	2024	(\$214.93)
				Fund Total:	\$33,164.31



District Fund Account Description Year **Period Revenue District Total:** \$33,164.31 2024 Totals by Year: (\$214.93) 2023 \$29,675.82 2022 \$2,707.39 2021 \$697.68 2020 \$435.75 2019 (\$208.52) 2018 (\$49.57) 2017 (\$19.20) 2016 \$0.98 2015 \$27.80 2014 \$43.61 2013 \$25.30 2012 \$12.58 2011 \$13.37 2010 \$1.11 2009 \$2.01 2008 \$2.76

2007

2006

2005

2002

\$2.81

\$3.01

\$3.00

\$1.55



District Fun	d Account	Description	Year	Period Revenue
HARRISBURG	S SCHOOL DISTRICT 7			
45-4	1155 HARRISBURG SCHOOL DISTRIC	т		
	45-4155-27101	Revenue	2023	\$779.32
			2022	\$66.27
			2021	\$16.14
			2020	\$8.57
			2019	(\$5.47)
			2018	(\$1.99)
			2017	(\$0.42)
			2016	\$0.02
			2015	\$0.54
			2014	\$0.83
			2013	\$0.44
			2012	\$0.45
			2011	\$0.45
			2010	\$0.01
			2009	\$0.03
			2008	\$0.03
			2007	\$0.04
			2006	\$0.04
			2005	\$0.04
			2002	\$0.09
	45-4155-27102	Interest Revenue	2023	\$2.69
	.00002		2022	\$6.58
			2021	\$4.00
			2020	\$3.83
			2019	(\$0.35)
			2018	\$0.19
			2017	(\$0.25)
			2016	\$0.01
			2015	\$0.46
			2014	\$0.76
			2013	\$0.44
			2013	\$0.02
			2012	\$0.03
			2010	\$0.02
			2010	\$0.04
			2009	\$0.06
			2007 2006	\$0.07 \$0.07
			2005	\$0.07 \$0.07
			2005	(\$0.03)
	45 4455 27402	Refund Interest Revenue		
	45-4155-27103	Refund interest Revenue	2024	(\$6.03)
47 4	1111 HARRISBURG SCHOOL DISTRIC	т	Fund Total:	\$878.11
47-4	1111 HARRISBURG SCHOOL DISTRIC 47-4111-27101	Revenue	2023	\$248.14
			2022	\$21.65
			2021	\$5.46
			2020	\$2.92
			2019	(\$2.05)
	47-4111-27102	Interest Revenue	2019	\$0.86
	71-7111-21102	interest revenue	2023	\$2.16
			2022	\$1.35
			2021	ψ1.33





		From 01-01-2024 16 01-31-2024		
Fund	Account	Description	Year	Period Revenue
	47-4111-27102	Interest Revenue	2020	\$1.35
			2019	(\$0.14)
	47-4111-27103	Refund Interest Revenue	2024	(\$2.16)
			Fund Total:	\$279.54
			District Total:	\$1,157.65
			Totals by Year: 2024	(\$8.19)
			2023	\$1,031.01
			2022	\$96.66
			2021	\$26.95
			2020	\$16.67
			2019	(\$8.01)
			2018	(\$1.80)
			2017	(\$0.67)
			2016	\$0.03
			2015	\$1.00
			2014	\$1.59
			2013	\$0.88
			2012	\$0.47
			2011	\$0.48
			2010	\$0.03
			2009	\$0.07
			2008	\$0.09
			2007	\$0.11
			2006	\$0.11
			2005	\$0.11
		Fund Account 47-4111-27102	Fund Account Description 47-4111-27102 Interest Revenue	Fund         Account         Description         Year           47-4111-27102         Interest Revenue         2020           47-4111-27103         Refund Interest Revenue         2024           Fund Total:           District Total:           Totals by Year: 2024           2023         2022           2021         2020           2019         2018           2017         2016           2015         2014           2010         2012           2011         2010           2009         2009           2008         2007           2006         2007           2007         2006

2002



District	Fund	Account	Description	Year	Period Revenue
JUNCTI		SCHOOL DISTRICT 69			
	45-4069	JUNCTION CITY SCHOOL DISTRICT	Г 69		
		45-4069-27101	Revenue	2023	\$32,808.47
				2022	\$2,573.94
				2021	\$643.91
				2020	\$334.19
				2019	(\$214.73)
				2018	(\$59.87)
				2017	(\$12.99)
				2016	\$0.62
				2015	\$12.22
				2014	\$18.34
				2013	\$9.75
				2012	\$9.38
				2011	\$9.55
				2010	\$0.37
				2009	\$0.67
				2008	\$0.88
				2007	\$0.87
				2006	\$0.86
				2005	\$0.82
				2002	\$2.27
		45-4069-27102	Interest Revenue	2023	\$114.26
				2022	\$255.01
				2021	\$158.25
				2020	\$149.83
				2019	(\$13.35)
				2018	\$5.74
				2017	(\$7.92)
				2016	\$0.46
				2015	\$10.16
				2014	\$16.96
				2013	\$9.90
				2012	\$0.48
				2011	\$0.81
				2010	\$0.51
				2009	\$0.96
				2008	\$1.36
				2007	\$1.43
				2006	\$1.50
				2005	\$1.51
		45 4000 07400	B ( 11 ) 15	2002	(\$0.64)
		45-4069-27103	Refund Interest Revenue	2024	(\$235.12)
				Fund Total:	\$36,611.62



District Fund Period Revenue Account Description Year \$36,611.62 **District Total:** 2024 (\$235.12) Totals by Year: 2023 \$32,922.73 2022 \$2,828.95 2021 \$802.16 2020 \$484.02 2019 (\$228.08) 2018 (\$54.13) 2017 (\$20.91) 2016 \$1.08 2015 \$22.38 2014 \$35.30 2013 \$19.65 2012 \$9.86 2011 \$10.36 2010 \$0.88 2009 \$1.63 2008 \$2.24 2007 \$2.30

2006

2005

2002

\$2.36

\$2.33

\$1.63



District	Fund	Account	Description	Year	Period Revenue
LANE C	OMMUNI	TY COLLEGE			
	48-4180	LANE COMMUNITY COLLEGE			
		48-4180-27101	Revenue	2023	\$139,996.57
				2022	\$11,684.19
				2021	\$2,838.54
				2020	\$1,510.58
				2019	(\$840.37)
				2018	(\$237.47)
				2017	(\$51.70)
				2016	\$2.45
				2015	\$63.88
				2014	\$100.87
				2013	\$55.24
				2012	\$53.42
				2011	\$55.25
				2010	\$2.09
				2009	\$3.74
				2008	\$4.95
				2007	\$4.81
				2006	\$4.83
				2005	\$4.81
				2002	\$10.19
		48-4180-27102	Interest Revenue	2023	\$487.51
				2022	\$1,157.48
				2021	\$697.66
				2020	\$677.14
				2019	(\$52.25)
				2018	\$22.76
				2017	(\$31.51)
				2016	\$1.82
				2015	\$53.16
				2014	\$93.28
				2013	\$56.13
				2012	\$2.69
				2011	\$4.69
				2010	\$2.86
				2009	\$5.40
				2008	\$7.59
				2007	\$7.95
				2006	\$8.49
				2005	\$8.94
				2002	(\$2.88)
		48-4180-27103	Refund Interest Revenue	2024	(\$928.95)
				Fund Total:	\$157,546.83



 District
 Fund
 Account
 Description
 Year
 Period Revenue

 District Total:
 \$157,546.83

 Totals by Year:
 2024
 (\$928.95)

Distric	t Total:	\$157,546.83
Totals by Year:	2024	(\$928.95)
	2023	\$140,484.08
	2022	\$12,841.67
	2021	\$3,536.20
	2020	\$2,187.72
	2019	(\$892.62)
	2018	(\$214.71)
	2017	(\$83.21)
	2016	\$4.27
	2015	\$117.04
	2014	\$194.15
	2013	\$111.37
	2012	\$56.11
	2011	\$59.94
	2010	\$4.95
	2009	\$9.14
	2008	\$12.54
	2007	\$12.76
	2006	\$13.32
	2005	\$13.75
	2002	\$7.31



District	Fund	Account	Description	Year	Period Revenue
LANE EI	DUCATIO	N SERVICE DISTRICT			_
	05-0000		СТ		
		05-0000-27101	Revenue	2023	\$32,613.56
				2022	\$2,722.05
				2021	\$656.53
				2020	\$347.05
				2019	(\$221.51)
				2018	(\$62.29)
				2017	(\$13.54)
				2016	\$0.65
				2015	\$17.25
				2014	\$25.89
				2013	\$14.10
				2012	\$13.64
				2011	\$13.92
				2010	\$0.54
				2009	\$0.97
				2008	\$1.27
				2007	\$1.29
				2006	\$1.26
				2005	\$1.21
				2002	\$2.55
		05-0000-27102	Interest Revenue	2023	\$113.57
				2022	\$269.67
				2021	\$161.40
				2020	\$155.57
				2019	(\$13.76)
				2018	\$5.98
				2017	(\$8.25)
				2016	\$0.48
				2015	\$14.37
				2014	\$23.95
				2013	\$14.31
				2012	\$0.69
				2011	\$1.19
				2010	\$0.74
				2009	\$1.40
				2008	\$1.98
				2007	\$2.13
				2006	\$2.22
				2005	\$2.25
				2002	(\$0.72)
		05-0000-27103	Refund Interest Revenue	2024	(\$242.61)
				Fund Total:	\$36,642.95



District Fund Account Description Year Period Revenue

District Total:		\$36,642.95
Totals by Year: 2024		(\$242.61)
	2023	\$32,727.13
	2022	\$2,991.72
	2021	\$817.93
	2020	\$502.62
	2019	(\$235.27)
	2018	(\$56.31)
	2017	(\$21.79)
	2016	\$1.13
	2015	\$31.62
	2014	\$49.84
	2013	\$28.41
	2012	\$14.33
	2011	\$15.11
	2010	\$1.28
	2009	\$2.37
	2008	\$3.25
	2007	\$3.42
	2006	\$3.48
	2005	\$3.46
	2002	\$1.83



District	Fund	Account	Description	Year	Period Revenue
LINCOL	N COUN.	TY SCHOOL DISTRICT 143			
	45-414	3 LINCOLN COUNTY SCHOOL DI	STRICT		
		45-4143-27101	Revenue	2023	\$1,064.97
				2022	\$88.95
				2021	\$21.85
				2020	\$11.74
				2019	(\$7.30)
				2018	(\$2.10)
				2017	(\$0.46)
				2016	\$0.02
				2015	\$0.60
				2014	\$0.89
				2013	\$0.48
				2012	\$0.47
				2011	\$0.52
				2010	\$0.02
				2009	\$0.03 \$0.04
				2008 2007	\$0.04 \$0.04
				2007	\$0.04
				2005	\$0.04
				2002	\$0.09
		45-4143-27102	Interest Revenue	2023	\$3.69
		40-4140-21102	merest revende	2022	\$8.79
				2021	\$5.39
				2020	\$5.26
				2019	(\$0.44)
				2018	\$0.21
				2017	(\$0.28)
				2016	\$0.02
				2015	\$0.50
				2014	\$0.82
				2013	\$0.49
				2012	\$0.02
				2011	\$0.04
				2010	\$0.03
				2009	\$0.05
				2008	\$0.06
				2007	\$0.07
				2006	\$0.08
				2005	\$0.08
				2002	(\$0.02)
		45-4143-27103	Refund Interest Revenue	2024	(\$7.98)
				Fund Total:	\$1,197.81
	45-416			2000	<b>#0.04</b>
		45-4165-27101	Revenue	2002	\$0.01
				Fund Total:	\$0.01



District Fund Period Revenue Account Description Year \$1,197.82 **District Total:** 2024 Totals by Year: (\$7.98) 2023 \$1,068.66 2022 \$97.74 2021 \$27.24 2020 \$17.00 2019 (\$7.74) 2018 (\$1.89)2017 (\$0.74) 2016 \$0.04 2015 \$1.10 2014 \$1.71 2013 \$0.97 2012 \$0.49 2011 \$0.56 2010 \$0.05 2009 \$0.08 2008 \$0.10 2007 \$0.11

2006

2005

2002

\$0.12

\$0.12



District	Fund	Account	Description	Year	Period Revenue
LINN-BE	NTON-L	INCOLN ESD			_
	45-4170	LINN-BENTON-LINCOLN ESD			
		45-4170-27101	Revenue	2023	\$129.81
				2022	\$10.88
				2021	\$2.63
				2020	\$1.40
				2019	(\$0.92)
				2018	(\$0.26)
				2017	(\$0.05)
				2015	\$0.06
				2014	\$0.11
				2013	\$0.05
				2012	\$0.05
				2011	\$0.06
		45 4470 07400		2002	\$0.01
		45-4170-27102	Interest Revenue	2023	\$0.47
				2022	\$1.07
				2021	\$0.65
				2020	\$0.63
				2019	(\$0.06)
				2018	\$0.03
				2017	(\$0.03)
				2015	\$0.05
				2014	\$0.10
				2013 2009	\$0.06
				2009	\$0.01 \$0.01
				2007	\$0.01
				2005	\$0.01
		45-4170-27103	Refund Interest Revenue	2003	(\$0.97)
		45-4170-27103	Neturia interest Nevertue	_	
				Fund Total:	\$145.87
				District Total:	\$145.87
				Totals by Year: 2024	(\$0.97)
				2023	\$130.28
				2022	\$11.95
				2021	\$3.28
				2020	\$2.03
				2019	(\$0.98)
				2018	(\$0.23)
				2017	(\$0.08)
				2015	\$0.11
				2014	\$0.21
				2013	\$0.11
				2012	\$0.05
				2011	\$0.06
				2009	\$0.00
				2009	\$0.01 \$0.01
				2006	\$0.01
				2005	\$0.01
				2002	\$0.01



District	Fund	Account	Description	Year	Period Revenue
LOWELI	L SCHOO	DL DISTRICT 71			
	45-4071				
		45-4071-27101	Revenue	2023	\$6,704.72
				2022	\$558.08
				2021	\$134.71
				2020	\$68.40
				2019	(\$43.69)
				2018	(\$12.18)
				2017	(\$2.18)
				2016	\$0.10
				2015	\$2.59
				2014	\$3.83
				2013	\$2.08
				2012	\$2.13
				2011	\$2.16
				2010	\$0.08
				2009	\$0.15
				2008	\$0.19
				2007	\$0.20
				2006	\$0.19
				2005	\$0.18
				2002	\$0.44
		45-4071-27102	Interest Revenue	2023	\$23.35
				2022	\$55.30
				2021	\$33.13
				2020	\$30.66
				2019	(\$2.72)
				2018	\$1.18
				2017	(\$1.33)
				2016	\$0.07
				2015	\$2.16
				2014	\$3.53
				2013	\$2.11
				2012	\$0.11
				2011	\$0.19
				2010	\$0.11
				2009	\$0.22
				2008	\$0.30
				2007	\$0.33
				2006	\$0.34
				2005	\$0.34
				2002	(\$0.12)
		45-4071-27103	Refund Interest Revenue	2024	(\$47.93)
				Fund Total:	\$7,523.51



District Fund Period Revenue Account Description Year \$7,523.51 **District Total:** 2024 (\$47.93) Totals by Year: 2023 \$6,728.07 2022 \$613.38 2021 \$167.84 2020 \$99.06 2019 (\$46.41) 2018 (\$11.00) 2017 (\$3.51) 2016 \$0.17 2015 \$4.75 2014 \$7.36 2013 \$4.19 2012 \$2.24 2011 \$2.35 2010 \$0.19 2009 \$0.37 2008 \$0.49 2007 \$0.53

2006

2005

2002

\$0.53

\$0.52



District	Fund	Account	Description	Year	Period Revenue
MAPLET	TON SCH	OOL DISTRICT 32			
	45-4032	MAPLETON SCHOOL DISTRICT 32			
		45-4032-27101	Revenue	2023	\$3,825.45
				2022	\$318.98
				2021	\$76.40
				2020	\$40.26
				2019	(\$26.09)
				2018	(\$7.28)
				2017	(\$1.60)
				2016	\$0.08
				2015	\$1.59
				2014	\$2.33
				2013	\$1.31
				2012	\$1.31
				2011	\$1.32
				2010	\$0.05
				2009	\$0.10
				2008	\$0.13
				2007	\$0.13
				2006	\$0.13
				2005	\$0.13
				2002	\$0.27
		45-4032-27102	Interest Revenue	2023	\$13.32
				2022	\$31.61
				2021	\$18.76
				2020	\$18.07
				2019	(\$1.62)
				2018	\$0.71
				2017	(\$0.97)
				2016	\$0.06
				2015	\$1.33
				2014	\$2.16
				2013	\$1.34
				2012	\$0.07
				2011	\$0.11
				2010	\$0.07
				2009	\$0.14
				2008	\$0.20
				2007	\$0.22
				2006	\$0.23
				2005	\$0.23
				2002	(\$0.08)
		45-4032-27103	Refund Interest Revenue	2024	(\$28.57)
				Fund Total:	\$4,292.39



District Fund Period Revenue Account Description Year \$4,292.39 **District Total:** 2024 (\$28.57) Totals by Year: 2023 \$3,838.77 2022 \$350.59 2021 \$95.16 2020 \$58.33 2019 (\$27.71) 2018 (\$6.57)2017 (\$2.57) 2016 \$0.14 2015 \$2.92 2014 \$4.49 2013 \$2.65 2012 \$1.38 2011 \$1.43 2010 \$0.12 2009 \$0.24 2008 \$0.33 2007 \$0.35

2006

2005

2002

\$0.36

\$0.36



District	Fund	Account	Description	Year	Period Revenue
MARCO	LA SCHO	OOL DISTRICT 79J			
	45-4079	MARCOLA SCHOOL DISTRICT 79J			
		45-4079-27101	Revenue	2023	\$5,507.67
				2022	\$468.46
				2021	\$113.71
				2020	\$60.25
				2019	(\$38.57)
				2018	(\$10.77)
				2017	(\$2.33)
				2016	\$0.11
				2015	\$2.96
				2014	\$3.04
				2013	\$1.65
				2012	\$1.60
				2011	\$1.61
				2010	\$0.06
				2009	\$0.11
				2008	\$0.14
				2007	\$0.15
				2006	\$0.15
				2005	\$0.14
				2002	\$0.32
		45-4079-27102	Interest Revenue	2023	\$19.21
				2022	\$46.40
				2021	\$27.95
				2020	\$26.99
				2019	(\$2.39)
				2018	\$1.04
				2017	(\$1.42)
				2016	\$0.08
				2015	\$2.48
				2014	\$2.81
				2013	\$1.67
				2012	\$0.08
				2011	\$0.13
				2010	\$0.09
				2009	\$0.16
				2008	\$0.22
				2007	\$0.24
				2006	\$0.26
				2005	\$0.26
				2002	(\$0.09)
		45-4079-27103	Refund Interest Revenue	2024	(\$42.19)
				Fund Total:	\$6,194.44



District Fund Period Revenue Account Description Year \$6,194.44 **District Total:** 2024 (\$42.19) Totals by Year: 2023 \$5,526.88 2022 \$514.86 2021 \$141.66 2020 \$87.24 2019 (\$40.96) 2018 (\$9.73)2017 (\$3.75) 2016 \$0.19 2015 \$5.44 2014 \$5.85 2013 \$3.32 2012 \$1.68 2011 \$1.74 2010 \$0.15 2009 \$0.27 2008 \$0.36

2007

2006

2005

2002

\$0.39

\$0.41

\$0.40



District	Fund	Account	Description	Year	Period Revenue
MCKEN	ZIE SCHO	OOL DISTRICT 68			_
	45-4068	MCKENZIE SCHOOL DISTRICT 68			
		45-4068-27101	Revenue	2023	\$7,483.75
				2022	\$596.39
				2021	\$140.36
				2020	\$86.00
				2019	(\$54.90)
				2018	(\$15.56)
				2017	(\$3.38)
				2016	\$0.23
				2015	\$6.24
				2014	\$9.46
				2013	\$5.24
				2012	\$5.13
				2011	\$5.06
				2010	\$0.19
				2009	\$0.35
				2008	\$0.46
				2007	\$0.47
				2006	\$0.46
				2005	\$0.44
				2002	\$1.00
		45-4068-27102	Interest Revenue	2023	\$26.04
				2022	\$59.08
				2021	\$34.50
				2020	\$38.55
				2019	(\$3.41)
				2018	\$1.49
				2017	(\$2.06)
				2016	\$0.17
				2015	\$5.19
				2014	\$8.74
				2013	\$5.32
				2012	\$0.26
				2011	\$0.43
				2010	\$0.27
				2009	\$0.50
				2008	\$0.72
				2007	\$0.78
				2006	\$0.81
				2005	\$0.83
				2002	(\$0.28)
		45-4068-27103	Refund Interest Revenue	2024	(\$59.81)
				Fund Total:	\$8,385.51



District Fund Period Revenue Account Description Year \$8,385.51 **District Total:** 2024 (\$59.81) Totals by Year: 2023 \$7,509.79 2022 \$655.47 2021 \$174.86 2020 \$124.55 2019 (\$58.31) 2018 (\$14.07)2017 (\$5.44) 2016 \$0.40 2015 \$11.43 2014 \$18.20 2013 \$10.56 2012 \$5.39 2011 \$5.49 2010 \$0.46 2009 \$0.85 2008 \$1.18 2007 \$1.25

2006

2005

2002

\$1.27

\$1.27



District	Fund	Account	Description	Year	Period Revenue
MONRO	E SCHO	OL DISTRICT 1J			_
	45-4102	MONROE SCHOOL DISTRICT 1J			
		45-4102-27101	Revenue	2023	\$339.79
				2022	\$28.26
				2021	\$6.83
				2020	\$3.60
				2019	(\$2.37)
				2018	(\$0.83)
				2017	(\$0.11)
				2016	\$0.01
				2015	\$0.15
				2014	\$0.23
				2013	\$0.12
				2012	\$0.11
				2011	\$0.12
				2009	\$0.01
				2008	\$0.01
				2007	\$0.01
				2006	\$0.01
				2005	\$0.01
				2002	\$0.04
		45-4102-27102	Interest Revenue	2023	\$1.18
				2022	\$2.79
				2021	\$1.67
				2020	\$1.62
				2019	(\$0.17)
				2018	\$0.08
				2017	(\$0.07)
				2015	\$0.13
				2014	\$0.21
				2013	\$0.12
				2012	\$0.01
				2011	\$0.01
				2010	\$0.01
				2009	\$0.01
				2008	\$0.02
				2007	\$0.02
				2006	\$0.02
				2005	\$0.02
				2002	(\$0.01)
		45-4102-27103	Refund Interest Revenue	2024	(\$2.59)
				Fund Total:	\$381.08



District Fund Period Revenue Account Description Year \$381.08 **District Total:** 2024 (\$2.59) Totals by Year: 2023 \$340.97 2022 \$31.05 2021 \$8.50 2020 \$5.22 2019 (\$2.54)2018 (\$0.75)2017 (\$0.18) 2016 \$0.01 2015 \$0.28 2014 \$0.44 2013 \$0.24 2012 \$0.12 2011 \$0.13 2010 \$0.01 2009 \$0.02 2008 \$0.03 2007 \$0.03

2006

2005

2002

\$0.03

\$0.03



District	Fund	Account	Description	Year	Period Revenue
OAKRID		OOL DISTRICT 76			
	45-4076	OAKRIDGE SCHOOL DISTRICT 76			
		45-4076-27101	Revenue	2023	\$6,907.34
				2022	\$599.49
				2021	\$142.32
				2020	\$75.51
				2019	(\$48.38)
				2018	(\$13.21)
				2017	(\$2.92)
				2016	\$0.14
				2015	\$3.72
				2014	\$5.49
				2013	\$3.06
				2012	\$3.04
				2011	\$2.86
				2010	\$0.11
				2009	\$0.23
				2008	\$0.31
				2007	\$0.30
				2006	\$0.30
				2005	\$0.28
				2002	\$0.64
		45-4076-27102	Interest Revenue	2023	\$24.02
				2022	\$59.38
				2021	\$34.99
				2020	\$33.82
				2019	(\$3.02)
				2018	\$1.28
				2017	(\$1.78)
				2016	\$0.10
				2015	\$3.10
				2014	\$5.07
				2013	\$3.12
				2012	\$0.15
				2011	\$0.24
				2010	\$0.15
				2009	\$0.34
				2008	\$0.49
				2007	\$0.50
				2006	\$0.52
				2005	\$0.51
				2002	(\$0.18)
		45-4076-27103	Refund Interest Revenue	2024	(\$52.93)
				Fund Total:	\$7,790.50



District Fund Period Revenue Account Description Year \$7,790.50 **District Total:** 2024 (\$52.93) Totals by Year: 2023 \$6,931.36 2022 \$658.87 2021 \$177.31 2020 \$109.33 2019 (\$51.40) 2018 (\$11.93) 2017 (\$4.70) 2016 \$0.24 2015 \$6.82 2014 \$10.56 2013 \$6.18 2012 \$3.19 2011 \$3.10 2010 \$0.26 2009 \$0.57 2008 \$0.80 2007 \$0.80

2006

2005

2002

\$0.82

\$0.79



District	Fund	Account	Description	Year	Period Revenue
PLEASA	NT HILL	SCHOOL DISTRICT 1			
	45-4001	PLEASANT HILL SCHOOL DISTRICT	1		
		45-4001-27101	Revenue	2023	\$18,623.23
				2022	\$1,644.89
				2021	\$393.99
				2020	\$203.77
				2019	(\$125.73)
				2018	(\$37.19)
				2017	(\$7.95)
				2016	\$0.37
				2015	\$9.94
				2014	\$14.42
				2013	\$7.81
				2012	\$7.52
				2011	\$7.72
				2010	\$0.31
				2009	\$0.59
				2008	\$0.75
				2007	\$0.77
				2006	\$0.80
				2005	\$0.77
				2002	\$1.51
		45-4001-27102	Interest Revenue	2023	\$64.83
				2022	\$162.94
				2021	\$96.83
				2020	\$91.31
				2019	(\$7.81)
				2018	\$3.57
				2017	(\$4.85)
				2016	\$0.28
				2015	\$8.26
				2014	\$13.34
				2013	\$7.94
				2012	\$0.37
				2011	\$0.66
				2010	\$0.43
				2009	\$0.85
				2008	\$1.17
				2007	\$1.27
				2006	\$1.41
				2005	\$1.45
				2002	(\$0.43)
		45-4001-27103	Refund Interest Revenue	2024	(\$138.34)
				Fund Total:	\$21,053.77



 District
 Fund
 Account
 Description
 Year
 Period Revenue

 District Total:
 \$21,053.77

 Totals by Year:
 2024
 (\$138.34)

Distric	t Total:	\$21,053.77
Totals by Year: 2024		(\$138.34)
	2023	\$18,688.06
	2022	\$1,807.83
	2021	\$490.82
	2020	\$295.08
	2019	(\$133.54)
	2018	(\$33.62)
	2017	(\$12.80)
	2016	\$0.65
	2015	\$18.20
	2014	\$27.76
	2013	\$15.75
	2012	\$7.89
	2011	\$8.38
	2010	\$0.74
	2009	\$1.44
	2008	\$1.92
	2007	\$2.04
	2006	\$2.21
	2005	\$2.22
	2002	\$1.08



District	Fund	Account	Description	Year	Period Revenue
SIUSLA	W SCHO	OL DISTRICT 97J			
	45-4097	SIUSLAW SCHOOL DISTRICT 97J			
		45-4097-27101	Revenue	2023	\$38,511.95
				2022	\$3,217.38
				2021	\$779.95
				2020	\$408.24
				2019	(\$260.71)
				2018	(\$86.65)
				2017	(\$19.08)
				2016	\$0.91
				2015	\$24.18
				2014	\$36.75
				2013	\$20.36
				2012	\$19.82
				2011	\$20.52
				2010	\$0.83
				2009	\$1.48
				2008	\$1.73
				2007	\$1.71
				2006	\$1.70
				2005	\$1.63
				2002	\$3.47
		45-4097-27102	Interest Revenue	2023	\$134.11
				2022	\$318.74
				2021	\$191.69
				2020	\$183.01
				2019	(\$16.19)
				2018	\$8.32
				2017	(\$11.63)
				2016	\$0.68
				2015	\$20.14
				2014	\$33.99
				2013	\$20.68
				2012	\$1.00
				2011	\$1.75
				2010	\$1.14
				2009	\$2.13
				2008	\$2.66
				2007	\$2.84
				2006	\$2.99
				2005	\$3.03
				2002	(\$0.98)
		45-4097-27103	Refund Interest Revenue	2024	(\$287.20)
				Fund Total:	\$43,299.07



District Fund Period Revenue Account Description Year \$43,299.07 **District Total:** 2024 (\$287.20) Totals by Year: 2023 \$38,646.06 2022 \$3,536.12 2021 \$971.64 2020 \$591.25 2019 (\$276.90) 2018 (\$78.33) 2017 (\$30.71) 2016 \$1.59 2015 \$44.32 2014 \$70.74 2013 \$41.04

2012

2011

2010

2009

2008

2007

2006

2005

2002

\$20.82

\$22.27

\$1.97

\$3.61

\$4.39

\$4.55

\$4.69

\$4.66

\$2.49



District	Fund	Account	Description	Year	Period Revenue
SOUTH	LANE SC	HOOL DISTRICT 45J			_
	45-4045	SOUTH LANE SCHOOL DISTRICT 45.	J		
		45-4045-27101	Revenue	2023	\$44,567.90
				2022	\$3,709.96
				2021	\$895.62
				2020	\$472.84
				2019	(\$284.84)
				2018	(\$84.65)
				2017	(\$18.59)
				2016	\$0.93
				2015	\$22.14
				2014	\$33.30
				2013	\$18.99
				2012	\$17.79
				2011	\$18.61
				2010	\$0.74
				2009	\$1.30
				2008	\$1.70
				2007	\$1.74
				2006	\$1.70
				2005	\$1.65
				2002	\$3.56
		45-4045-27102	Interest Revenue	2023	\$155.20
				2022	\$367.52
				2021	\$220.13
				2020	\$211.94
				2019	(\$17.71)
				2018	\$8.12
				2017	(\$11.33)
				2016	\$0.69
				2015	\$18.45
				2014	\$30.80
				2013	\$19.28
				2012	\$0.90
				2011	\$1.58
				2010	\$1.00
				2009	\$1.89
				2008	\$2.64
				2007	\$2.86
				2006	\$3.00
				2005	\$3.07
				2002	(\$1.01)
		45-4045-27103	Refund Interest Revenue	2024	(\$313.78)
				Fund Total:	\$50,087.63



District Fund Account Description Year **Period Revenue** \$50,087.63 **District Total:** 2024 Totals by Year: (\$313.78) 2023 \$44,723.10 2022 \$4,077.48 2021 \$1,115.75 2020 \$684.78 2019 (\$302.55) 2018 (\$76.53)2017 (\$29.92) 2016 \$1.62 2015 \$40.59 2014 \$64.10 2013 \$38.27 2012 \$18.69 2011 \$20.19 2010 \$1.74

2009

2008

2007

2006

2005

2002

\$3.19

\$4.34

\$4.60

\$4.70

\$4.72

\$2.55



District	Fund	Account	Description	Year	Period Revenue
SPRING	FIELD SO	CHOOL DISTRICT 19			
	45-4019	SPRINGFIELD SCHOOL DISTRICT 19			
		45-4019-27101	Revenue	2023	\$147,280.43
				2022	\$12,401.13
				2021	\$2,970.14
				2020	\$1,585.93
				2019	(\$1,014.23)
				2018	(\$284.15)
				2017	(\$62.68)
				2016	\$3.00
				2015	\$79.17
				2014	\$118.30
				2013	\$62.88
				2012	\$61.78
				2011	\$63.46
				2010	\$2.42
				2009	\$4.29
				2008	\$5.65
				2007	\$5.74
				2006	\$5.61
				2005	\$5.36
				2002	\$11.36
		45-4019-27102	Interest Revenue	2023	\$512.87
				2022	\$1,228.54
				2021	\$729.98
				2020	\$710.94
				2019	(\$63.04)
				2018	\$27.23
				2017	(\$38.20)
				2016	\$2.24
				2015	\$65.88
				2014	\$109.40
				2013	\$63.89
				2012	\$3.11
				2011	\$5.39
				2010	\$3.30
				2009	\$6.19
				2008	\$8.79
				2007	\$9.49
				2006	\$9.86
				2005	\$9.96
				2002	(\$3.21)
		45-4019-27103	Refund Interest Revenue	2024	(\$1,110.22)
				Fund Total:	\$165,597.98



 District
 Fund
 Account
 Description
 Year
 Period Revenue

 District Total:
 \$165,597.98

 Totals by Year:
 2024
 (\$1,110.22)

 2023
 \$147,793.30

 2022
 \$13,629.67

2021

2020

2019

2018

2017

2016

2015

2014

2013

2012

2011

2010

2009

2008

2007

2006

2005

2002

\$3,700.12

\$2,296.87

(\$1,077.27)

(\$256.92)

(\$100.88)

\$145.05

\$227.70

\$126.77

\$64.89

\$68.85

\$10.48

\$14.44

\$15.23

\$15.47

\$15.32

\$8.15

\$5.72

\$5.24



District	Fund	Account	Description	Year	Period Revenue
PORT O	F SIUSL	AW			
	75-0000				
		75-0000-27101	Revenue	2023	\$1,432.89
				2022	\$119.68
				2021	\$29.01
				2020	\$15.27
				2019	(\$9.79)
				2018	(\$2.75)
				2017	(\$0.60)
				2016	\$0.03
				2015	\$0.76
				2014	\$1.17
				2013	\$0.65
				2012	\$0.63
				2011	\$0.65
				2010	\$0.02
				2009	\$0.04
				2008	\$0.05
				2007	\$0.06
				2006	\$0.05
				2005	\$0.05
				2002	\$0.11
		75-0000-27102	Interest Revenue	2023	\$3.08
				2022	\$7.29
				2021	\$4.45
				2020	\$4.27
				2019	(\$0.37)
				2018	\$0.20
				2017	(\$0.22)
				2016	\$0.01
				2015	\$0.40
				2014	\$0.66
				2013	\$0.41
				2012	\$0.02
				2011	\$0.03
				2010	\$0.02
				2009	\$0.04
				2008	\$0.05
				2007	\$0.06
				2006	\$0.06
				2005	\$0.06
		75 0000 07400	Defend later 15	2002	(\$0.02)
		75-0000-27103	Refund Interest Revenue	2024	(\$10.70)
				Fund Total:	\$1,597.78



District Fund Period Revenue Account Description Year \$1,597.78 **District Total:** 2024 (\$10.70) Totals by Year: 2023 \$1,435.97 2022 \$126.97 2021 \$33.46 2020 \$19.54 2019 (\$10.16) 2018 (\$2.55)2017 (\$0.82) 2016 \$0.04 2015 \$1.16 2014 \$1.83 2013 \$1.06 2012 \$0.65 2011 \$0.68 2010 \$0.04

2009

2008

2007

2006

2005

2002

\$0.08

\$0.10

\$0.12

\$0.11

\$0.11



District	Fund	Account	Description	Year	Period Revenue
WESTE	RN LANE	AMBULANCE DISTRICT			
	65-000	WESTERN LANE AMBU	LANCE DISTRICT		
		65-0000-27101	Revenue	2023	\$6,935.85
				2022	\$579.70
				2021	\$140.40
				2020	\$73.76
				2019	(\$47.22)
				2018	(\$13.21)
				2017	(\$2.89)
				2016	\$0.14
				2015	\$3.72
				2014	\$5.65
				2013	\$3.17
				2012	\$3.06
				2011	\$2.30
				2010	\$0.09
				2009	\$0.15
				2008	\$0.20
				2007	\$0.15
				2006	\$0.15
				2005	\$0.14
				2002	\$0.22
		65-0000-27102	Interest Revenue	2023	\$14.86
				2022	\$35.31
				2021	\$21.58
				2020	\$20.71
				2019	(\$1.71)
				2018	\$0.94
				2017	(\$1.08)
				2016	\$0.06
				2015	\$1.90
				2014	\$3.22
				2013	\$1.98
				2012	\$0.09
				2011	\$0.12
				2010	\$0.08
				2009	\$0.14
				2008	\$0.17
				2007	\$0.16
				2006	\$0.16
				2005	\$0.16
				2002	(\$0.04)
		65-0000-27103	Refund Interest Revenue	2024	(\$51.68)
				Fund Total:	\$7,732.66



District Fund Period Revenue Account Description Year \$7,732.66 **District Total:** 2024 Totals by Year: (\$51.68) 2023 \$6,950.71 2022 \$615.01 2021 \$161.98 2020 \$94.47 2019 (\$48.93) 2018 (\$12.27) 2017 (\$3.97) 2016 \$0.20 2015 \$5.62 2014 \$8.87 2013 \$5.15 2012 \$3.15 2011 \$2.42 2010 \$0.17 2009 \$0.29 2008 \$0.37 2007 \$0.31

2006

2005

2002

\$0.31

\$0.30



District	Fund	Account	Description		Year	Period Revenue
DEARBO	ORN ISLA	ND WATER CONTROL DISTRICT				
	68-9010	DEARBORN ISLAND WATER CONTR	OL DISTRICT			
		68-9010-27101	Revenue		2020	\$0.22
					2019	(\$0.15)
					2018	(\$0.04)
					2017	(\$0.01)
					2015	\$0.02
					2014	\$0.03
					2013	\$0.02
					2012	\$0.02
					2011	\$0.02
		68-9010-27102	Interest Revenue		2020	\$0.05
					2019	(\$0.01)
					2015	\$0.01
					2014	\$0.02
					2013	\$0.01
		68-9010-27103	Refund Interest Revenue		2024	(\$0.16)
				Fund	l Total:	\$0.05
				District	Total:	\$0.05
			Totals I	by Year:	2024	(\$0.16)
					2020	\$0.27
					2019	(\$0.16)
					2018	(\$0.04)
					2017	(\$0.01)
					2015	\$0.03
					2014	\$0.05
					2013	\$0.03
					2012	\$0.02
					2011	\$0.02
			ļ.			

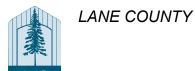


Table   Tabl	District	Fund	Account	Description		Year	Period Revenue
74-0000-27101 Revenue 2023 \$77.83	DEXTER	R SANITA	ARY DISTRICT				
10   2022   \$4.87   2021   \$1.14   2020   \$0.59   2019   \$0.50   2019   \$0.50   2016   \$0.00   2015   \$0.02   2014   \$0.07   2013   \$0.03   2012   \$0.02   2014   \$0.07   2013   \$0.03   2012   \$0.02   2014   \$0.07   2013   \$0.03   2012   \$0.02   2014   \$0.07   2023   \$0.14   \$0.07   2022   \$0.30   2021   \$0.17   \$0.02   \$0.18   \$0.00   \$0.02   \$0.18   \$0.00   \$0.02   \$0.18   \$0.00   \$0.02   \$0.18   \$0.00   \$0.02   \$0.18   \$0.00   \$0.02   \$0.18   \$0.00   \$0.02   \$0.18   \$0.00   \$0.02   \$0.18   \$0.00   \$0.02   \$0.00   \$0.		74-000	0 DEXTER SANITARY DISTRICT				
1.4   2020   30.59   2019   (\$0.40)   2018   (\$0.09)   2015   \$0.002   2014   \$0.007   2013   \$0.03   2012   \$0.002   2014   \$0.007   2013   \$0.03   2012   \$0.002   2014   \$0.007   2013   \$0.003   2012   \$0.002   2014   \$0.007   2013   \$0.003   2012   \$0.002   \$0.18   2022   \$0.30   2024   \$0.17   2020   \$0.18   2019   \$0.002   2014   \$0.004   2015   \$0.01   2014   \$0.004   2015   \$0.01   2014   \$0.004   2015   \$0.01   2014   \$0.004   2015   \$0.01   2014   \$0.004   2015   \$0.01   2014   \$0.004   2015   \$0.01   2014   \$0.004   2015   \$0.01   2015   \$0.01   2016   \$0.005			74-0000-27101	Revenue		2023	\$77.83
Social						2022	\$4.87
Company						2021	\$1.14
2018 (\$0.09)   2015   \$0.02   2014   \$0.07   2013   \$0.03   2012   \$0.02   2011   \$0.02   2011   \$0.02   2011   \$0.02   2011   \$0.02   2011   \$0.02   2012   \$0.04   2013   \$0.05   \$0.04   \$0.07   \$0.05						2020	\$0.59
2015   \$0.02   2014   \$0.07   \$0.03   \$0.03   \$0.03   \$0.02   \$0.02   \$0.02   \$0.02   \$0.04   \$0.07   \$0.02   \$0.02   \$0.04   \$0.07   \$0.02   \$0.04   \$0.02   \$0.04   \$0.02   \$0.04   \$0.02   \$0.05							
2014   \$0.07							
Company							
74-0000-27102 Interest Revenue 2023 \$0.02 74-0000-27102 Interest Revenue 2023 \$0.30 2021 \$0.17 2020 \$0.38 2019 \$(\$0.02) 2018 \$0.00 2015 \$0.01 2014 \$0.04 2013 \$0.02 2014 \$0.04 2013 \$0.02 2014 \$0.04 2015 \$0.01 2014 \$0.04 2015 \$0.04 2015 \$0.04 2016 \$0.04 2017 \$0.04 2018 \$0.00 2016 \$0.01 2017 \$0.01 2018 \$0.02 2019 \$0.02 2019 \$0.02 2010 \$0.02 2010 \$0.02 2011 \$0.02 2011 \$0.02 2012 \$0.03 2014 \$0.04 2015 \$0.03 2016 \$0.03 2017 \$0.03 2018 \$0.09 2019 \$0.042 2019 \$0.03 2010 \$0.03							
74-0000-27102 Interest Revenue 2023 \$0.14 74-0000-27102 Interest Revenue 2023 \$0.30 2021 \$0.17 2020 \$0.18 2019 (\$0.02) 2018 \$0.00 2015 \$0.01 2014 \$0.04 2013 \$0.02 74-0000-27103 Refund Interest Revenue 2024 (\$0.46)  Fund Total: \$84.48  District Total: \$84.48    Totals by Year: 2024 (\$0.46) 2022 \$5.17 2021 \$1.31 2020 \$0.77 2021 \$1.31 2020 \$0.77 2019 (\$0.42) 2018 (\$0.09) 2016 \$0.03 2014 \$0.01 2013 \$0.05 2014 \$0.01 2013 \$0.05 2013 \$0.05							
Totals by Year:   2023   \$0.14   \$0.00   \$0.17   \$0.00   \$0.18   \$0.00   \$0.							
Second							
Solid			74-0000-27102	Interest Revenue			
2020   \$0.18   2019   (\$0.02)   2018   \$0.00   2015   \$0.01   2014   \$0.04   \$0.04   2013   \$0.02   2015   \$0.01   2014   \$0.04   \$0.04   \$0.04   \$0.05   \$0							
Company of the comp							
2018   \$0.00   2015   \$0.01   \$0.04   \$0.04   \$0.04   \$0.02   \$0.02   \$0.02   \$0.05							
Contract							
Totals by Year:   2014   \$0.04							
Totals by Year:   2013   \$0.02   (\$0.46)							
Totals by Year:   2024   (\$0.46)							
Fund Total: \$84.48  District Total: \$84.48  Totals by Year: 2024 (\$0.46) 2023 \$77.97 2022 \$5.17 2021 \$1.31 2020 \$0.77 2019 (\$0.42) 2018 (\$0.09) 2015 \$0.03 2014 \$0.11 2013 \$0.05 2012 \$0.02			74 0000 07400	Defined Interest Davison			
Totals by Year: 2024 (\$0.46)   2023   \$77.97   2022   \$5.17   2021   \$1.31   2020   \$0.77   2019   \$0.042   2018   \$0.09   2015   \$0.03   2014   \$0.11   2013   \$0.05   2012   \$0.02			74-0000-27103	Refund Interest Revenue		2024	(\$0.46)
Totals by Year: 2024 (\$0.46) 2023 \$77.97 2022 \$5.17 2021 \$1.31 2020 \$0.77 2019 (\$0.42) 2018 (\$0.09) 2015 \$0.03 2014 \$0.11 2013 \$0.05 2012 \$0.02					Fund	d Total:	\$84.48
2023 \$77.97 2022 \$5.17 2021 \$1.31 2020 \$0.77 2019 (\$0.42) 2018 (\$0.09) 2015 \$0.03 2014 \$0.11 2013 \$0.05 2012 \$0.02					Distric	t Total:	\$84.48
2023 \$77.97 2022 \$5.17 2021 \$1.31 2020 \$0.77 2019 (\$0.42) 2018 (\$0.09) 2015 \$0.03 2014 \$0.11 2013 \$0.05 2012 \$0.02					Totals by Year:	2024	(\$0.46)
2021 \$1.31 2020 \$0.77 2019 (\$0.42) 2018 (\$0.09) 2015 \$0.03 2014 \$0.11 2013 \$0.05 2012 \$0.02						2023	\$77.97
2021 \$1.31 2020 \$0.77 2019 (\$0.42) 2018 (\$0.09) 2015 \$0.03 2014 \$0.11 2013 \$0.05 2012 \$0.02						2022	\$5.17
2020 \$0.77 2019 (\$0.42) 2018 (\$0.09) 2015 \$0.03 2014 \$0.11 2013 \$0.05 2012 \$0.02						2021	\$1.31
2019 (\$0.42) 2018 (\$0.09) 2015 \$0.03 2014 \$0.11 2013 \$0.05 2012 \$0.02						2020	\$0.77
2018 (\$0.09) 2015 \$0.03 2014 \$0.11 2013 \$0.05 2012 \$0.02							
2015 \$0.03 2014 \$0.11 2013 \$0.05 2012 \$0.02							
2014 \$0.11 2013 \$0.05 2012 \$0.02							
2013 \$0.05 2012 \$0.02							
2012 \$0.02							
						2011	\$0.02



District	Fund	Account	Description	Year	Period Revenue
FERTILE	DISTRIC	CT IMPROVEMENT			
	68-6830	FERTILE DISTRICT IMPROVEMENT			
		68-6830-27101	Revenue	2021	\$0.11
				2020	\$0.06
				2019	(\$0.05)
				2018	(\$0.01)
				2014	\$0.01
		68-6830-27102	Interest Revenue	2020	\$0.01
		68-6830-27103	Refund Interest Revenue	2024	(\$0.05)
			Fur	nd Total:	\$0.08
			Distri	ct Total:	\$0.08
			Totals by Year	2024	(\$0.05)
				2021	\$0.11
				2020	\$0.07
				2019	(\$0.05)
				2018	(\$0.01)
				2014	\$0.01



District	Fund	Account	Description	Year	Period Revenue
M S PAF	RK COM	MUNITY RELATIONS PROGRAM			
	57-0000	M S PARK COMMUNITY RELATION	S FEE		
		57-0000-27101	Revenue	2023	\$181.84
				2022	\$15.74
				2021	\$3.93
				2020	\$2.07
				2019	(\$1.37)
				2018	(\$0.41)
				2017	(\$0.09)
				2015	\$0.14
				2014	\$0.21
				2013	\$0.12
				2012	\$0.12
				2011	\$0.13
				2009	\$0.01
				2008	\$0.01
				2007	\$0.01
				2006	\$0.01
				2005	\$0.01
				2002	\$0.04
		57-0000-27102	Interest Revenue	2023	\$0.35
				2022	\$0.95
				2021	\$0.61
				2020	\$0.63
				2019	(\$0.06)
				2018	\$0.03
				2017	(\$0.03)
				2015	\$0.06
				2014	\$0.12
				2013	\$0.07
				2011	\$0.01
				2009	\$0.01
				2008	\$0.01
				2007	\$0.02
				2006	\$0.02
				2005	\$0.02
				2002	(\$0.01)
		57-0000-27103	Refund Interest Revenue	2024	(\$1.50)
				Fund Total:	\$203.83



District Fund Period Revenue Account Description Year \$203.83 **District Total:** 2024 Totals by Year: (\$1.50) 2023 \$182.19 2022 \$16.69 2021 \$4.54 2020 \$2.70 2019 (\$1.43) 2018 (\$0.38)2017 (\$0.12) 2015 \$0.20 2014 \$0.33 2013 \$0.19 2012 \$0.12 2011 \$0.14 2009 \$0.02 2008 \$0.02 2007 \$0.03

2006

2005

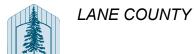
2002

\$0.03

\$0.03



District	Fund	Account	Description	Year	Period Revenue			
UPPER	UPPER WILLAMETTE SOIL & WATER							
	68-6885	UPPER WILLAMETTE SOIL & WATER						
		68-6885-27101	Revenue	2023	\$9,540.58			
				2022	\$796.59			
				2021	\$192.37			
		68-6885-27102	Interest Revenue	2023	\$20.45			
				2022	\$48.57			
				2021	\$29.56			
		68-6885-27103	Refund Interest Revenue	2024	(\$3.30)			
				Fund Total:	\$10,624.82			
				District Total:	\$10,624.82			
			Totals I	by Year: 2024	(\$3.30)			
				2023	\$9,561.03			
				2022	\$845.16			
				2021	\$221.93			



District	Fund	Account	Description	Year	Period Revenue
COBUR	G URBAN	I RENEWAL DISTRICT			
	50-5006	COBURG URBAN RENEWAL AGENC	Υ		
		50-5006-27101	Revenue	2023	\$1,715.01
				2022	\$141.23
				2021	\$31.19
				2020	\$18.08
				2019	(\$11.77)
				2018	(\$3.40)
				2017	(\$0.72)
				2016	\$0.03
				2015	\$0.67
				2014	\$1.28
				2013	\$0.50
				2012	\$0.76
				2011	\$0.82
				2010	\$0.04
				2009	\$0.07
				2008	\$0.09
				2007	\$0.09
				2006	\$0.09
				2005	\$0.10
		50-5006-27102	Interest Revenue	2023	\$3.68
				2022	\$8.60
				2021	\$4.81
				2020	\$5.11
				2019	(\$0.40)
				2018	\$0.25
				2017	(\$0.27)
				2016	\$0.02
				2015	\$0.34
				2014	\$0.73
				2013	\$0.32
				2012	\$0.02
				2011	\$0.04
				2010	\$0.03
				2009	\$0.06
				2008	\$0.08
				2007	\$0.09
				2006	\$0.09
				2005	\$0.11
		50-5006-27103	Refund Interest Revenue	2024	(\$12.86)
				Fund Total:	\$1,905.01



District Fund Period Revenue Account Description Year \$1,905.01 **District Total:** 2024 (\$12.86) Totals by Year: 2023 \$1,718.69 2022 \$149.83 2021 \$36.00 2020 \$23.19 2019 (\$12.17) 2018 (\$3.15)2017 (\$0.99) 2016 \$0.05 2015 \$1.01 2014 \$2.01 2013 \$0.82 2012 \$0.78 2011 \$0.86 2010 \$0.07 2009 \$0.13 2008 \$0.17

2007

2006

2005

\$0.18

\$0.18



# Fund Revenue Distribution For Period

From 01-01-2024 To 01-31-2024

District Fund	Account	Description	Year	Period Revenue
COTTAGE GRO	OVE URBAN RENEWAL			
50-50	11 COTTAGE GROVE URI	BAN RENEWAL		
	50-5011-27101	Revenue	2002	\$0.33
	50-5011-27102	Interest Revenue	2002	(\$0.06)
			Fund Total:	\$0.27
			District Total:	\$0.27
			Totals by Year: 2002	\$0.27



District	Fund	Account	Description		Year	Period Revenue
CRESW	ELL URB	AN RENEWAL DISTRICT				
	50-5160	CRESWELL URBAN RENEWAL				
		50-5160-27101	Revenue		2023	\$475.19
					2022	\$26.47
					2021	\$2.63
					2020	\$0.80
		50-5160-27102	Interest Revenue		2023	\$0.97
					2022	\$1.60
					2021	\$0.39
					2020	\$0.23
		50-5160-27103	Refund Interest Revenue		2024	(\$0.12)
				Fund	l Total:	\$508.16
				Distric	t Total:	\$508.16
				Totals by Year:	2024	(\$0.12)
					2023	\$476.16
					2022	\$28.07
					2021	\$3.02
					2020	\$1.03



District	Fund	Account	Description	Year	Period Revenue
EUGEN	E URBAN	RENEWAL DOWNTOWN			
	50-5031	I EUGENE URBAN RENEWAL DOW	INTOWN		
		50-5031-27101	Revenue	2023	\$10,302.40
				2022	\$904.89
				2021	\$214.65
				2020	\$115.82
				2019	(\$73.35)
				2018	(\$21.84)
				2017	(\$4.30)
				2016	\$0.21
				2015	\$5.56
				2014	\$8.22
				2013	\$4.52
				2012	\$4.38
				2011	\$4.74
				2010	\$0.18
				2009	\$0.32
				2008	\$0.44
				2007	\$0.48
				2006	\$0.47
				2005	\$0.47
				2002	\$1.53
		50-5031-27102	Interest Revenue	2023	\$22.04
				2022	\$55.15
				2021	\$33.01
				2020	\$32.54
				2019	(\$2.68)
				2018	\$1.55
				2017	(\$1.62)
				2016	\$0.10
				2015	\$2.84
				2014	\$4.66
				2013	\$2.83
				2012	\$0.14
				2011	\$0.25
				2010	\$0.15
				2009	\$0.28
				2008	\$0.42
				2007	\$0.49
				2006	\$0.51
				2005	\$0.54
		50 5004 07400	B ( 11 ) 15	2002	(\$0.27)
		50-5031-27103	Refund Interest Revenue	2024	(\$80.47)
				Fund Total:	\$11,542.25



District Fund Period Revenue Account Description Year \$11,542.25 **District Total:** 2024 (\$80.47) Totals by Year: 2023 \$10,324.44 2022 \$960.04 2021 \$247.66 2020 \$148.36 2019 (\$76.03) 2018 (\$20.29)2017 (\$5.92) 2016 \$0.31 2015 \$8.40 2014 \$12.88 2013 \$7.35 2012 \$4.52

2011

2010

2009

2008

2007

2006

2005

2002

\$4.99

\$0.33

\$0.60

\$0.86

\$0.97

\$0.98

\$1.01

\$1.26



District	Fund	Account	Description	Year	Period Revenue
EUGENI	E URBAN	RENEWAL RIVERFRONT			
	50-5033	B EUGENE URBAN RENEWAL RIVERF	FRONT		
		50-5033-27101	Revenue	2023	\$16,204.31
				2022	\$1,110.37
				2021	\$255.25
				2020	\$137.65
				2019	(\$79.58)
				2018	(\$20.25)
				2017	(\$4.40)
				2016	\$0.20
				2015	\$4.17
				2014	\$5.41
				2013	\$2.98
				2012	\$2.26
				2011	\$2.18
				2010	\$0.08
				2009	\$0.13
				2008	\$0.16
				2007	\$0.16
				2006	\$0.16
				2005	\$0.15
				2002	\$0.30
		50-5033-27102	Interest Revenue	2023	\$34.67
				2022	\$67.69
				2021	\$39.24
				2020	\$38.64
				2019	(\$2.90)
				2018	\$1.43
				2017	(\$1.65)
				2016	\$0.09
				2015	\$2.14
				2014	\$3.07
				2013	\$1.87
				2012	\$0.07
				2011	\$0.11
				2010	\$0.07
				2009	\$0.12
				2008	\$0.14
				2007	\$0.16
				2006	\$0.17
				2005	\$0.17
		50-5033-27103	Refund Interest Revenue	2002 2024	(\$0.05) (\$87.83)
		30-3030-27 100	Notatia interest Nevellae		
				Fund Total:	\$17,719.11



District Fund Period Revenue Account Description Year \$17,719.11 **District Total:** 2024 Totals by Year: (\$87.83) 2023 \$16,238.98 2022 \$1,178.06 2021 \$294.49 2020 \$176.29 2019 (\$82.48) 2018 (\$18.82)

2017

2016

2015

2014

2013

2012

2011

2010

2009

2008

2007

2006

2005

2002

(\$6.05)

\$0.29

\$6.31

\$8.48

\$4.85

\$2.33

\$2.29

\$0.15

\$0.25

\$0.30

\$0.32

\$0.33

\$0.32



# LANE COUNTY

District	Fund	Account	Description	Year	Period Revenue
SPRING	FIELD E	CONOMIC DEVELOPMENT A			
	50-5056		WN URBAN RENEWAL		
		50-5056-27101	Revenue	2023	\$7,340.79
				2022	\$524.63
				2021	\$71.41
				2020	\$37.81
				2019	(\$23.26)
				2018	(\$6.59)
				2017	(\$1.02)
				2016	\$0.04
				2015	\$0.93
				2014	\$1.73
				2013	\$0.65
				2012	\$0.36
				2011	\$0.43
				2010	\$0.01
				2009	\$0.04
				2008	\$0.03
		50-5056-27102	Interest Revenue	2023	\$15.73
				2022	\$31.96
				2021	\$10.99
				2020	\$10.61
				2019	(\$0.83)
				2018	\$0.46
				2017	(\$0.39)
				2016	\$0.02
				2015	\$0.47
				2014	\$0.98
				2013	\$0.40
				2012	\$0.40 \$0.01
				2011	\$0.02
				2010	\$0.01
				2009	\$0.04
		50 5050 07400	B ( 11 ( 1B	2008	\$0.02
		50-5056-27103	Refund Interest Revenue	2024	(\$26.29)
	50 5055	CLENWOOD LIDDAN DE	NEWAL	Fund Total:	\$7,992.20
	50-5057			0000	<b>#5.040.50</b>
		50-5057-27101	Revenue	2023	\$5,819.53
				2022	\$474.33
				2021	\$98.64
				2020	\$47.89
				2019	(\$29.66)
				2018	(\$8.84)
				2017	(\$1.76)
				2016	\$0.09
				2015	\$2.30
				2014	\$3.46
				2013	\$1.74
				2012	\$1.69
				2011	\$0.71
				2010	\$0.02
				2009	\$0.05
				2008	\$0.09



# LANECOUNTY

District	Fund	Account	Description		Year	Period Revenue
		50-5057-27101	Revenue		2007	\$0.09
					2006	\$0.05
					2005	\$0.02
		50-5057-27102	Interest Revenue		2023	\$12.44
					2022	\$28.91
					2021	\$15.17
					2020	\$13.45
					2019	(\$1.08)
					2018	\$0.62
					2017	(\$0.66)
					2016	\$0.04
					2015	\$1.18
					2014 2013	\$1.96 \$1.09
					2013	\$0.06
					2012	\$0.03
					2010	\$0.02
					2009	\$0.05
					2008	\$0.07
					2007	\$0.09
					2006	\$0.06
					2005	\$0.03
		50-5057-27103	Refund Interest Revenue		2024	(\$32.94)
				Fund	Total:	\$6,451.03
				District	Total:	\$14,443.23
				Totals by Year:	2024	(\$59.23)
					2023	\$13,188.49
					2022	\$1,059.83
					2021	\$196.21
					2020	\$109.76
					2019	(\$54.83)
					2018	(\$14.35)
					2017	(\$3.83)
					2016	\$0.19
					2015	\$4.88
					2014	\$8.13
					2013	\$3.88
					2012	\$2.12
					2011	\$1.19
					2010	\$0.06
					2009	\$0.18
					2008	\$0.21
					2007	\$0.18
				İ	'	
					2006	\$0.11



District	Fund	Account	Description	Year	Period Revenue
URBAN	RENEW	AL AGENCY OF CITY OF FLORENCE			
	50-504	3 FLORENCE URBAN RENEWAL			
		50-5043-27101	Revenue	2023	\$2,938.81
				2022	\$246.64
				2021	\$50.42
				2020	\$25.35
				2019	(\$16.03)
				2018	(\$4.47)
				2017	(\$0.87)
				2016	\$0.04
				2015	\$0.89
				2014	\$1.32
				2013	\$0.69
				2012	\$0.59
				2011	\$0.71
				2010	\$0.02
				2009	\$0.04
				2008	\$0.04
				2007	\$0.02
		50-5043-27102	Interest Revenue	2023	\$6.28
				2022	\$15.00
				2021	\$7.77
				2020	\$7.12
				2019	(\$0.59)
				2018	\$0.31
				2017	(\$0.32)
				2016	\$0.02
				2015	\$0.46
				2014	\$0.75
				2013	\$0.43
				2012	\$0.02
				2011	\$0.03
				2010	\$0.02
				2009	\$0.04
				2008	\$0.04
				2007	\$0.02
		50-5043-27103	Refund Interest Revenue	2024	(\$17.73)
				Fund Total:	\$3,263.88



District Fund Period Revenue Account Description Year \$3,263.88 **District Total:** 2024 (\$17.73) Totals by Year: 2023 \$2,945.09 2022 \$261.64 2021 \$58.19 2020 \$32.47 2019 (\$16.62) 2018 (\$4.16) 2017 (\$1.19) 2016 \$0.06 2015 \$1.35 2014 \$2.07 2013 \$1.12 2012 \$0.61 2011 \$0.74 2010 \$0.04 2009 \$0.08

2008

2007

\$0.08



District	Fund	Account	Description	Year	Period Revenue
VENETA	URBAN	RENEWAL AGENCY			_
	50-5061	VENETA URBAN RENEWAL AGENCY	•		
		50-5061-27101	Revenue	2023	\$3,601.05
				2022	\$306.21
				2021	\$73.19
				2020	\$35.79
				2019	(\$22.73)
				2018	(\$6.22)
				2017	(\$1.33)
				2016	\$0.06
				2015	\$1.84
				2014	\$3.00
				2013	\$1.58
				2012	\$1.56
				2011	\$1.62
				2010	\$0.06
				2009	\$0.12
				2008	\$0.14
				2007	\$0.14
				2006	\$0.14
				2005	\$0.13
				2002	\$0.26
		50-5061-27102	Interest Revenue	2023	\$7.73
				2022	\$18.66
				2021	\$11.24
				2020	\$10.07
				2019	(\$0.84)
				2018	\$0.44
				2017	(\$0.50)
				2016	\$0.03
				2015	\$0.94
				2014	\$1.71
				2013	\$1.00
				2012	\$0.05
				2011	\$0.09
				2010	\$0.05
				2009	\$0.10
				2008	\$0.13
				2007	\$0.14
				2006	\$0.14
				2005	\$0.15
				2002	(\$0.05)
		50-5061-27103	Refund Interest Revenue	2024	(\$24.99)
				Fund Total:	\$4,022.90



District Fund Account Description Year Period Revenue

District Total: \$4,022.90

Totals by Year: 2024 (\$24.99)

Distric	t Total:	\$4,022.90
Totals by Year:	2024	(\$24.99)
	2023	\$3,608.78
	2022	\$324.87
	2021	\$84.43
	2020	\$45.86
	2019	(\$23.57)
	2018	(\$5.78)
	2017	(\$1.83)
	2016	\$0.09
	2015	\$2.78
	2014	\$4.71
	2013	\$2.58
	2012	\$1.61
	2011	\$1.71
	2010	\$0.11
	2009	\$0.22
	2008	\$0.27
	2007	\$0.28
	2006	\$0.28
	2005	\$0.28
	2002	\$0.21



District	Fund	Account	Description	Year	Period Revenue
CRESW	ELL WAT	ER CONTROL DISTRICT			
	67-6707	CRESWELL WATER CONTROL DIST	RICT		
		67-6707-27101	Revenue	2023	\$6.74
				2022	\$1.74
				2021	\$0.42
				2020	\$0.15
				2019	(\$0.11)
		67-6707-27102	Interest Revenue	2022	\$0.10
				2021	\$0.04
				2020	\$0.02
				2019	(\$0.01)
		67-6707-27103	Refund Interest Revenue	2024	(\$0.10)
			F	und Total:	\$8.99
			Dist	rict Total:	\$8.99
			Totals by Yea	ır: 2024	(\$0.10)
				2023	\$6.74
				2022	\$1.84
				2021	\$0.46
				2020	\$0.17
				2019	(\$0.12)



District	Fund	Account	Description	Year	Period Revenue
JUNCTI	ON CITY	WATER CONTROL-SPECIA	L		
	68-683	6 JUNCTION CITY WATER	R CONTROL - SPECIAL DISTRICT		
		68-6836-27101	Revenue	2023	\$162.59
				2022	\$13.29
				2021	\$2.94
				2020	\$1.62
				2019	(\$1.09)
				2018	(\$0.33)
				2017	(\$0.07)
				2015	\$0.08
				2014	\$0.12
				2013	\$0.05
				2012	\$0.04
				2011	\$0.04
				2008	\$0.01
				2007	\$0.01
				2006	\$0.01
				2005	\$0.01
				2002	\$0.02
		68-6836-27102	Interest Revenue	2023	\$0.32
				2022	\$0.81
				2021	\$0.46
				2020	\$0.43
				2019	(\$0.04)
				2018	\$0.03
				2017	(\$0.03)
				2015	\$0.04
				2014	\$0.07
				2013	\$0.03
				2007	\$0.01
				2006	\$0.01
				2005	\$0.01
		68-6836-27103	Refund Interest Revenue	2024	(\$1.17)
				Fund Total:	\$180.32



District Fund Period Revenue Account Description Year \$180.32 **District Total:** 2024 Totals by Year: (\$1.17) 2023 \$162.91 2022 \$14.10 2021 \$3.40 2020 \$2.05 2019 (\$1.13) 2018 (\$0.30)2017 (\$0.10) 2015 \$0.12 2014 \$0.19 2013 \$0.08 2012 \$0.04 2011 \$0.04 2008 \$0.01 2007 \$0.02 2006 \$0.02

2005

2002

\$0.02



RIVER ROAD WATER CONTROL SUBDISTRICT 1   S8-8845   RIVER ROAD WATER CONTROL SUBDISTRICT 1   Revenue   2021   \$1.19   2020   \$0.68   2019   \$(5.040)   2018   \$(5.011)   2015   \$0.02   2015   \$0.03   2015   \$0.05   2016   \$(5.040)   2018   \$(5.011)   2015   \$0.03   2015   \$0.03   2014   \$0.05   2012   \$0.02   2012   \$0.02   2012   \$0.02   2012   \$0.02   2012   \$0.02   2012   \$0.02   2012   \$0.02   2012   \$0.02   2012   \$0.03   2015   \$0.03   2014   \$0.05   \$	District	Fund	Account	Description		Year	Period Revenue
68-6845-27101 Revenue 2022 \$4.87 2021 \$1.19 2020 \$0.65 2019 (\$0.40) 2016 (\$0.40) 2016 (\$0.40) 2016 (\$0.01) 2017 (\$0.03) 2015 \$0.03 2014 \$0.05 2013 \$0.02 2012 \$0.02 2012 \$0.02 2014 \$0.03 2014 \$0.05 2015 \$0.03 2014 \$0.05 2015 \$0.03 2014 \$0.05 2015 \$0.03 2014 \$0.05 2015 \$0.02 2012 \$0.02 2011 \$0.02 2011 \$0.03 30.02 2012 \$0.02 2014 \$0.03 2014 \$0.05 2015 \$0.02 2015 \$0.02 2015 \$0.02 2015 \$0.02 2019 \$0.02 2019 \$0.02 2019 \$0.02 2019 \$0.02 2015 \$0.02 2016 \$0.02 2017 \$0.02 2015 \$0.03 2015 \$0.04 2015 \$0.04 2015 \$0.05 2014 \$0.07 \$0.04 2015 \$0.02 2015 \$0.05 2014 \$0.07 \$0.04 2015 \$0.00 2015	RIVER F	ROAD WA	ATER CONTROL SUBDISTRIC	CT 1			
\$1.19 2021 \$1.19 2020 \$0.65 2019 (\$0.40) 2018 (\$0.11) 2017 (\$0.03) 2015 \$0.03 2014 \$0.05 2013 \$0.02 2014 \$0.05 2013 \$0.02 2012 \$0.02 2011 \$0.03 2012 \$0.02 2011 \$0.03 2012 \$0.02 2011 \$0.03 2012 \$0.02 2011 \$0.03 2012 \$0.02 2011 \$0.03 2012 \$0.02 2011 \$0.03 2012 \$0.02 2011 \$0.03 2012 \$0.00 2011 \$0.03 2012 \$0.00 2011 \$0.00 2011 \$0.00 2011 \$0.00 2011 \$0.00 2011 \$0.00 2011 \$0.00 2011 \$0.00 2011 \$0.00 2014 \$0.00 2014 \$0.02 2014 \$0.02 2014 \$0.02 2014 \$0.02 2014 \$0.02 2015 \$0.05 2016 \$0.45) 2017 \$0.04 2019 \$0.04 2019 \$0.04 2019 \$0.04 2019 \$0.04 2019 \$0.04 2019 \$0.04 2019 \$0.04 2019 \$0.04 2017 \$0.04 2017 \$0.04 2017 \$0.04 2015 \$0.05 2014 \$0.07 2015 \$0.05 2014 \$0.07 2015 \$0.05 2014 \$0.07 2015 \$0.05 2014 \$0.07 2015 \$0.05 2014 \$0.07		68-684	5 RIVER ROAD WATER CO	ONTROL SUBDISTRICT 1			
Section   Sect			68-6845-27101	Revenue		2022	\$4.87
Section   Sect						2021	\$1.19
Company						2020	\$0.65
Company						2019	(\$0.40)
Second							(\$0.11)
Company							
2013   \$0.02   \$0.02   \$0.02   \$0.02   \$0.02   \$0.03   \$0.02   \$0.03   \$0.04   \$0.05							
100   100							
68-6845-27102 Interest Revenue 2022 \$0.30 68-6845-27102 Interest Revenue 2022 \$0.30 2021 \$0.18 2020 \$0.19 2019 (\$0.02) 2018 \$0.00 2017 (\$0.01) 2015 \$0.02 2014 \$0.02 2014 \$0.02 2013 \$0.02 2014 \$0.02 2013 \$0.02 2014 \$0.05  Fund Total: \$6.57  District Total: \$6.57    Totals by Year: 2024 \$0.45) 2022 \$5.17 2021 \$1.37 2020 \$0.84 2019 (\$0.42) 2018 (\$0.11) 2017 (\$0.04) 2015 \$0.05 2014 \$0.07 2015 \$0.05 2014 \$0.07 2015 \$0.05 2014 \$0.07 2015 \$0.05 2014 \$0.07 2015 \$0.05 2014 \$0.07 2013 \$0.04 2015 \$0.05 2014 \$0.07 2013 \$0.04 2013 \$0.04 2013 \$0.04 2013 \$0.04 2013 \$0.04							
Interest Revenue   2022   \$0.30							
Solid							
Company			68-6845-27102	Interest Revenue			
Company of the comp							
2018   \$0.00   2017   (\$0.01)   2015   \$0.02   2014   \$0.02   2013   \$0.02   2013   \$0.02   2013   \$0.02   \$0.02   \$0.05   \$0.05   \$0.05   \$0.05   \$0.05   \$0.05   \$0.05   \$0.05   \$0.05   \$0.05   \$0.05   \$0.05   \$0.05   \$0.05   \$0.05   \$0.04   \$0.07   \$0.05   \$							
2017 (\$0.01)   2015   \$0.02   2014   \$0.02   2014   \$0.02   2013   \$0.02   2013   \$0.02   \$0.04   \$0.05   \$0							
Second							
See See See See See See See See See Se							
Refund Interest Revenue   2013   \$0.02   (\$0.45)							
Refund Interest Revenue   2024   (\$0.45)							
Fund Total: \$6.57    District Total: \$6.57    Totals by Year: 2024 (\$0.45)			00 0045 07400	Defined by the second December 1			
Totals by Year: 2024 (\$0.45)     2022			68-6845-27103	Refund Interest Revenue		2024	(\$0.45)
Totals by Year: 2024 (\$0.45) 2022 \$5.17 2021 \$1.37 2020 \$0.84 2019 (\$0.42) 2018 (\$0.11) 2017 (\$0.04) 2015 \$0.05 2014 \$0.07 2013 \$0.04 2012 \$0.02					Fund	d Total:	\$6.57
2022 \$5.17 2021 \$1.37 2020 \$0.84 2019 (\$0.42) 2018 (\$0.11) 2017 (\$0.04) 2015 \$0.05 2014 \$0.07 2013 \$0.04 2012 \$0.02					Distric	t Total:	\$6.57
2022 \$5.17 2021 \$1.37 2020 \$0.84 2019 (\$0.42) 2018 (\$0.11) 2017 (\$0.04) 2015 \$0.05 2014 \$0.07 2013 \$0.04 2012 \$0.02					Totals by Year:	2024	(\$0.45)
2020 \$0.84 2019 (\$0.42) 2018 (\$0.11) 2017 (\$0.04) 2015 \$0.05 2014 \$0.07 2013 \$0.04 2012 \$0.02						2022	\$5.17
2020 \$0.84 2019 (\$0.42) 2018 (\$0.11) 2017 (\$0.04) 2015 \$0.05 2014 \$0.07 2013 \$0.04 2012 \$0.02						2021	\$1.37
2019 (\$0.42) 2018 (\$0.11) 2017 (\$0.04) 2015 \$0.05 2014 \$0.07 2013 \$0.04 2012 \$0.02						2020	\$0.84
2018 (\$0.11) 2017 (\$0.04) 2015 \$0.05 2014 \$0.07 2013 \$0.04 2012 \$0.02						2019	(\$0.42)
2017 (\$0.04) 2015 \$0.05 2014 \$0.07 2013 \$0.04 2012 \$0.02							
2015 \$0.05 2014 \$0.07 2013 \$0.04 2012 \$0.02							
2014 \$0.07 2013 \$0.04 2012 \$0.02							
2013 \$0.04 2012 \$0.02							
2012 \$0.02							



District Fund Account Description Year	Period Revenue
BLUE RIVER WATER DISTRICT	
67-6705 BLUE RIVER WATER DISTRICT	
67-6705-27101 Revenue 2023	\$82.13
2022	\$6.61
2021	\$1.37
2020	\$1.04
2019	(\$0.67)
2018	(\$0.20)
2017	(\$0.04)
2015	\$0.05
2014	\$0.08
2013	\$0.04
2012	\$0.04
2011	\$0.04
67-6705-27102 Interest Revenue 2023	\$0.14
2022	\$0.41
2021	\$0.18
2020	\$0.28
2019	(\$0.03)
2018	\$0.01
2017	(\$0.02)
2015	\$0.02
2014	\$0.04
2013	\$0.02
67-6705-27103 Refund Interest Revenue 2024	(\$0.73)
Fund Total:	\$90.81
District Total:	\$90.81
Totals by Year: 2024	(\$0.73)
2023	\$82.27
2022	\$7.02
2021	\$1.55
2020	\$1.32
2019	(\$0.70)
2018	(\$0.19)
2017	(\$0.06)
2015	\$0.07
2014	\$0.12
2013	\$0.06
2012	\$0.04
2012	\$0.04



District	Fund	Account	Description	Year	Period Revenue
GLENW	OOD WA	TER DISTRICT			
	67-6710	GLENWOOD WATER DISTRICT			
		67-6710-27101	Revenue	2023	\$680.82
				2022	\$59.22
				2021	\$14.85
				2020	\$8.14
				2019	(\$5.39)
				2018	(\$1.58)
				2017	(\$0.35)
				2016	\$0.02
				2015	\$0.49
				2014	\$0.76
				2013	\$0.44
				2012	\$0.44
				2011	\$0.45
				2010	\$0.01
				2009	\$0.03
				2008	\$0.04
				2007	\$0.05
				2006	\$0.05
				2005	\$0.05
				2002	\$0.06
		67-6710-27102	Interest Revenue	2023	\$1.43
				2022	\$3.64
				2021	\$2.28
				2020	\$2.31
				2019	(\$0.20)
				2018	\$0.11
				2017	(\$0.14)
				2016	\$0.01
				2015	\$0.25
				2014	\$0.44
				2013	\$0.28
				2012	\$0.01
				2011	\$0.02
				2010	\$0.02
				2009	\$0.03
				2008	\$0.04
				2007	\$0.05
				2006	\$0.06
				2005	\$0.06
				2002	(\$0.01)
		67-6710-27103	Refund Interest Revenue	2024	(\$5.86)
				Fund Total:	\$763.43



District Fund Period Revenue Account Description Year \$763.43 **District Total:** 2024 Totals by Year: (\$5.86) 2023 \$682.25 2022 \$62.86 2021 \$17.13 2020 \$10.45 2019 (\$5.59) 2018 (\$1.47) 2017 (\$0.49) 2016 \$0.03 2015 \$0.74 2014 \$1.20 2013 \$0.72 2012 \$0.45 2011 \$0.47 2010 \$0.03 2009 \$0.06 2008 \$0.08 2007 \$0.10

2006

2005

2002

\$0.11

\$0.11



District	Fund	Account	Description		Year	Period Revenue
HECETA	WATER	PUD				
	67-6715	HECETA WATER PUD				
		67-6715-27101	Revenue		2015	\$0.23
					2014	\$0.36
					2013	\$0.21
					2012	\$0.22
					2011	\$0.23
					2010	\$0.01
					2009	\$0.01
					2008	\$0.02
					2007	\$0.02
					2006	\$0.02
					2005	\$0.02
					2002	\$0.04
		67-6715-27102	Interest Revenue		2015	\$0.13
					2014	\$0.20
					2013	\$0.12
					2012	\$0.01
					2011	\$0.01
					2010	\$0.01
					2009	\$0.01
					2008	\$0.02
					2007	\$0.02
					2006	\$0.02
					2005	\$0.03
					2002	(\$0.01)
				Fund	d Total:	\$1.96
				Distric	t Total:	\$1.96
				Totals by Year:	2015	\$0.36
					2014	\$0.56
					2013	\$0.33
					2012	\$0.23
					2011	\$0.24
					2010	\$0.02
					2009	\$0.02
					2008	\$0.04
					2007	\$0.04
					2006	\$0.04
					2005	\$0.05
					2002	\$0.03



District	Fund	Account	Description	Year	Period Revenue
JUNCTI	ON CITY	WATER CONTROL DISTRICT			
	68-6835	JUNCTION CITY WATER CONTROL	DISTRICT		
		68-6835-27101	Revenue	2023	\$1,335.76
				2022	\$107.22
				2021	\$25.19
				2020	\$13.31
				2019	(\$8.64)
				2018	(\$2.37)
				2017	(\$0.52)
				2016	\$0.02
				2015	\$0.62
				2014	\$0.86
				2013	\$0.46
				2012	\$0.45
				2011	\$0.49
				2010	\$0.02
				2009	\$0.03
				2008	\$0.04
				2007	\$0.05
				2006	\$0.04
				2005	\$0.04
				2002	\$0.11
		68-6835-27102	Interest Revenue	2023	\$2.86
				2022	\$6.52
				2021	\$3.89
				2020	\$3.73
				2019	(\$0.32)
				2018	\$0.17
				2017	(\$0.19)
				2016	\$0.01
				2015	\$0.31
				2014	\$0.49
				2013	\$0.30
				2012	\$0.01
				2011	\$0.02
				2010	\$0.02
				2009	\$0.03
				2008	\$0.04
				2007	\$0.05
				2006	\$0.05
				2005	\$0.05
				2002	(\$0.02)
		68-6835-27103	Refund Interest Revenue	2024	(\$9.48)
				Fund Total:	\$1,481.72



District Fund Period Revenue Account Description Year \$1,481.72 **District Total:** 2024 (\$9.48) Totals by Year: 2023 \$1,338.62 2022 \$113.74 2021 \$29.08 2020 \$17.04 2019 (\$8.96)2018 (\$2.20)2017 (\$0.71) 2016 \$0.03 2015 \$0.93 2014 \$1.35 2013 \$0.76 2012 \$0.46 2011 \$0.51 2010 \$0.04 2009 \$0.06 2008 \$0.08 2007 \$0.10

2006

2005

2002

\$0.09

\$0.09



District	Fund	Account	Description		Year	Period Revenue
MARCO	LA WATE	R DISTRICT				_
	67-6725	MARCOLA WATER DISTRICT				
		67-6725-27101	Revenue		2023	\$55.79
					2022	\$4.67
					2021	\$1.12
					2020	\$0.59
					2019	(\$0.38)
					2018	(\$0.11)
					2017	(\$0.02)
					2015	\$0.02
					2014	\$0.04
					2013	\$0.02
					2012	\$0.02
					2011	\$0.02
		67-6725-27102	Interest Revenue		2023	\$0.08
					2022	\$0.29
					2021	\$0.17
					2020	\$0.18
					2019	(\$0.02)
					2018	\$0.00
					2017	(\$0.01)
					2015	\$0.01
					2014	\$0.02
					2013	\$0.01
		67-6725-27103	Refund Interest Revenue		2024	(\$0.42)
				Fund	l Total:	\$62.09
				District	t Total:	\$62.09
				Totals by Year:	2024	(\$0.42)
					2023	\$55.87
					2022	\$4.96
					2021	\$1.29
					2020	\$0.77
					2019	(\$0.40)
					2018	(\$0.11)
					2017	(\$0.03)
					2015	\$0.03
					2014	\$0.06
					2013	\$0.03
					2012	\$0.02
					2012	\$0.02
					2011	φυ.υ2



### MCKENZIE PALISADES WATER SUPPLY CORP    67-6727   MCKENZIE PALISADES WATER SUPPLY CORP	District	Fund	Account	Description		Year	Period Revenue
\$2.12 \$2.23 \$2.61.2 \$2.23 \$2.23 \$2.61.2 \$2.23 \$2.23 \$2.24 \$2.20 \$2.24 \$2.25 \$2	MCKEN	ZIE PALI	SADES WATER SUPPLY CORE	P			
Section   Sect		67-6727	MCKENZIE PALISADES WA	ATER SUPPLY CORP			
2021   \$0.54   2020   \$0.29   \$0.29   \$0.19   \$0.19   \$0.19   \$0.19   \$0.19   \$0.19   \$0.19   \$0.10   \$0.17   \$0.01			67-6727-27101	Revenue		2023	\$26.12
2020   \$0.29   2019   \$0.19   \$0.19   2018   \$0.06   2017   \$0.01   2015   \$0.01   2015   \$0.01   2014   \$0.01   2014   \$0.01   2014   \$0.01   2012   \$0.01   2012   \$0.01   2012   \$0.01   2014   \$0.01   2012   \$0.01   2014   \$0.01   2012   \$0.01   2014   \$0.01   2012   \$0.01   2014   \$0.01   2014   \$0.01   2014   \$0.07   2020   \$0.05   \$0.05   \$0.05   \$0.01   2018   \$0.01   2018   \$0.01   2018   \$0.01   2014   \$0.01   2014   \$0.01   2015   \$0.01						2022	\$2.23
Company						2021	
Company							
Company							
2015   \$0.01   \$0.02   \$0.05   \$0.05   \$0.05   \$0.05   \$0.05   \$0.05   \$0.05   \$0.05   \$0.05   \$0.05   \$0.05   \$0.05   \$0.05   \$0.05   \$0.01   \$0.02   \$0.04   \$0.02   \$0.04   \$0.02   \$0.01   \$0.02   \$0.01   \$0.02   \$0.01   \$0.02							
2014   \$0.01   2013   \$0.01   2014   \$0.01   2013   \$0.01   \$0.01   \$0.01   \$0.01   \$0.01   \$0.01   \$0.01   \$0.01   \$0.01   \$0.01   \$0.01   \$0.01   \$0.01   \$0.07   \$0.02   \$0.05   \$0.05   \$0.01   \$0.01   \$0.01   \$0.01   \$0.07   \$0.02   \$0.05   \$0.05   \$0.01   \$0.02   \$0.04   \$0.02   \$0.04   \$0.02   \$0.05   \$0.01   \$0.02   \$0.02   \$0.01   \$0.02   \$0.01   \$0.02   \$0.02   \$0.01   \$0.02   \$0.02   \$0.02   \$0.03   \$0.02   \$0.02   \$0.03							
Company							
Company							
Section   Sect							
67-6727-27102 Interest Revenue 2023 \$0.02 2022 \$0.12 2021 \$0.07 2020 \$0.05 2019 \$(\$0.01) 2018 \$0.01 2015 \$0.01 2014 \$0.01 2013 \$0.01 2014 \$0.01 2013 \$0.01 2014 \$0.01 2015 \$0.01 2014 \$0.01 2015 \$0.01 2015 \$0.01 2016 \$0.01 2017 \$0.01 2018 \$29.06    Totals by Year: 2024 \$0.20 2023 \$2.35 2021 \$0.61 2020 \$0.34 2021 \$0.61 2020 \$0.34 2021 \$0.61 2020 \$0.34 2021 \$0.61 2020 \$0.34 2021 \$0.61 2020 \$0.34 2021 \$0.61 2020 \$0.34 2021 \$0.61 2020 \$0.34 2021 \$0.61 2020 \$0.34 2021 \$0.05 2022 \$0.05 2022 \$0.05 2023 \$0.05 2024 \$0.05 2024 \$0.05 2025 \$0.05 2025 \$0.05 2025 \$0.05 2025 \$0.05 2025 \$0.05 2025 \$0.05 2025 \$0.05 2025 \$0.05 2025 \$0.05 2025 \$0.05 2025 \$0.05 2025 \$0.05 2025 \$0.05 2025 \$0.05 2025 \$0.05 2025 \$0.05 2025 \$0.05 2025 \$0.05 2025 \$0.05 2							
Company   Comp							
South State			67-6727-27102	Interest Revenue			
Company   Comp							
Company of the comp							
2018   \$0.01   2015   \$0.01   2014   \$0.01   2013   \$0.01   2013   \$0.01   2013   \$0.01   \$0.02   \$0							
Solid Control Contro							
Contract							
Refund Interest Revenue   2013   \$0.01							
Refund Interest Revenue   2024 (\$0.20)   \$29.06     Fund Total: \$29.06     District Total: \$29.06     Totals by Year: 2024 (\$0.20)   \$20.20   \$2.35   \$20.21   \$0.61   \$20.20   \$20.20   \$2.35   \$20.21   \$0.61   \$20.20   \$20.20   \$20.34   \$20.20   \$20.20   \$20.34   \$20.20							
Fund Total: \$29.06  District Total: \$29.06  Totals by Year: 2024 (\$0.20) 2023 \$26.14 2022 \$2.35 2021 \$0.61 2020 \$0.34 2019 (\$0.20) 2018 (\$0.05) 2017 (\$0.01) 2015 \$0.02 2014 \$0.02 2014 \$0.02 2014 \$0.02 2013 \$0.02 2013 \$0.02							
Totals by Year: 2024 (\$0.20)   2023 \$26.14   2022 \$2.35   2021 \$0.61   2020 \$0.34   2019 \$0.20)   2018 \$0.05   2017 \$0.01   2015 \$0.02 \$0.02 \$0.02 \$0.02 \$0.02 \$0.02 \$0.02 \$0.00 \$			67-6727-27103	Refund Interest Revenue		2024	(\$0.20)
Totals by Year: 2024 (\$0.20) 2023 \$26.14 2022 \$2.35 2021 \$0.61 2020 \$0.34 2019 (\$0.20) 2018 (\$0.05) 2017 (\$0.01) 2015 \$0.02 2014 \$0.02 2014 \$0.02 2013 \$0.02 2012 \$0.01					Fund	d Total:	\$29.06
2023 \$26.14 2022 \$2.35 2021 \$0.61 2020 \$0.34 2019 (\$0.20) 2018 (\$0.05) 2017 (\$0.01) 2015 \$0.02 2014 \$0.02 2013 \$0.02 2012 \$0.01					Distric	t Total:	\$29.06
2023 \$26.14 2022 \$2.35 2021 \$0.61 2020 \$0.34 2019 (\$0.20) 2018 (\$0.05) 2017 (\$0.01) 2015 \$0.02 2014 \$0.02 2013 \$0.02 2012 \$0.01					Totals by Year:	2024	(\$0.20)
2022 \$2.35 2021 \$0.61 2020 \$0.34 2019 (\$0.20) 2018 (\$0.05) 2017 (\$0.01) 2015 \$0.02 2014 \$0.02 2013 \$0.02 2012 \$0.01							
2021 \$0.61 2020 \$0.34 2019 (\$0.20) 2018 (\$0.05) 2017 (\$0.01) 2015 \$0.02 2014 \$0.02 2013 \$0.02 2012 \$0.01							
2020 \$0.34 2019 (\$0.20) 2018 (\$0.05) 2017 (\$0.01) 2015 \$0.02 2014 \$0.02 2013 \$0.02 2012 \$0.01							
2019 (\$0.20) 2018 (\$0.05) 2017 (\$0.01) 2015 \$0.02 2014 \$0.02 2013 \$0.02 2012 \$0.01							
2018 (\$0.05) 2017 (\$0.01) 2015 \$0.02 2014 \$0.02 2013 \$0.02 2012 \$0.01							
2017 (\$0.01) 2015 \$0.02 2014 \$0.02 2013 \$0.02 2012 \$0.01							
2015 \$0.02 2014 \$0.02 2013 \$0.02 2012 \$0.01							
2014 \$0.02 2013 \$0.02 2012 \$0.01							
2013 \$0.02 2012 \$0.01							
2012 \$0.01							
						2012	\$0.01



District	Fund	Account	Description	Year	Period Revenue
RAINBO	W WATE	R & FIRE DISTRICT			
	67-6735	RAINBOW WATER & FIRE DISTRICT			
		67-6735-27101	Revenue	2023	\$6,511.81
				2022	\$547.79
				2021	\$133.62
				2020	\$70.87
				2019	(\$45.46)
				2018	(\$12.59)
				2017	(\$2.82)
				2016	\$0.14
				2015	\$3.73
				2014	\$5.35
				2013	\$3.02
				2012	\$2.94
				2011	\$3.00
				2010	\$0.11
				2009	\$0.20
				2008	\$0.27
				2007	\$0.27
				2006	\$0.24
				2005	\$0.23
				2002	\$0.50
		67-6735-27102	Interest Revenue	2023	\$13.96
				2022	\$33.38
				2021	\$20.51
				2020	\$19.91
				2019	(\$1.65)
				2018	\$0.90
				2017	(\$1.05)
				2016	\$0.06
				2015	\$1.90
				2014	\$3.04
				2013	\$1.89
				2012	\$0.09
				2011	\$0.15
				2010	\$0.09
				2009	\$0.17
				2008	\$0.25
				2007	\$0.28
				2006	\$0.25
				2005	\$0.26
				2002	(\$0.09)
		67-6735-27103	Refund Interest Revenue	2024	(\$49.70)
				Fund Total:	\$7,267.82



District Fund Period Revenue Account Description Year \$7,267.82 **District Total:** 2024 (\$49.70) Totals by Year: 2023 \$6,525.77 2022 \$581.17 2021 \$154.13 2020 \$90.78 2019 (\$47.11) 2018 (\$11.69)2017 (\$3.87) 2016 \$0.20 2015 \$5.63 2014 \$8.39 2013 \$4.91 2012 \$3.03 2011 \$3.15 2010 \$0.20 2009 \$0.37

2008

2007

2006

2005

2002

\$0.52

\$0.55

\$0.49

\$0.49



District	Fund	Account	Description	Year	Period Revenue
RIVER F	ROAD WA	TER DISTRICT			
	67-6740	RIVER ROAD WATER DISTRICT			
		67-6740-27101	Revenue	2023	\$4,334.56
				2022	\$364.93
				2021	\$89.15
				2020	\$47.54
				2019	(\$30.46)
				2018	(\$8.65)
				2017	(\$1.88)
				2016	\$0.09
				2015	\$2.45
				2014	\$3.71
				2013	\$2.08
				2012	\$2.00
				2011	\$2.00
				2010	\$0.07
				2009	\$0.13
				2008	\$0.17
				2007	\$0.18
				2006	\$0.19
				2005	\$0.18
				2002	\$0.42
		67-6740-27102	Interest Revenue	2023	\$9.26
				2022	\$22.25
				2021	\$13.72
				2020	\$13.35
				2019	(\$1.11)
				2018	\$0.62
				2017	(\$0.71)
				2016	\$0.04
				2015	\$1.25
				2014	\$2.11
				2013	\$1.30
				2012	\$0.06
				2011	\$0.11
				2010	\$0.06
				2009	\$0.12
				2008	\$0.16
				2007	\$0.19
				2006	\$0.20
				2005	\$0.21
				2002	(\$0.07)
		67-6740-27103	Refund Interest Revenue	2024	(\$33.34)
				Fund Total:	\$4,838.64



District Fund Period Revenue Account Description Year \$4,838.64 **District Total:** 2024 (\$33.34) Totals by Year: 2023 \$4,343.82 2022 \$387.18 2021 \$102.87 2020 \$60.89 2019 (\$31.57) 2018 (\$8.03)2017 (\$2.59) 2016 \$0.13 2015 \$3.70 2014 \$5.82 2013 \$3.38 2012 \$2.06 2011 \$2.11 2010 \$0.13 2009 \$0.25 2008 \$0.33 2007 \$0.37

2006

2005

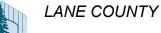
2002

\$0.39

\$0.39



District	Fund	Account	Description		Year	Period Revenue
SHANGE	RI LA WA	TER DISTRICT				
	67-6900					
		67-6900-27101	Revenue		2023	\$232.79
					2022	\$19.59
					2021	\$4.78
					2020	\$2.51
					2019	(\$1.65)
					2018	(\$0.47)
					2017	(\$0.10)
					2015	\$0.14
					2014	\$0.20
					2013	\$0.10
					2012	\$0.10
					2011	\$0.11
		67-6900-27102	Interest Revenue		2023	\$0.48
					2022	\$1.19
					2021	\$0.72
					2020	\$0.73
					2019	(\$0.07)
					2018	\$0.04
					2017	(\$0.04)
					2015	\$0.06
					2014	\$0.11
					2013	\$0.07
					2011	\$0.01
		67-6900-27103	Refund Interest Revenue		2024	(\$1.80)
				Fund	d Total:	\$259.60
				Distric	t Total:	\$259.60
				Totals by Year:	2024	(\$1.80)
					2023	\$233.27
					2022	\$20.78
					2021	\$5.50
					2020	\$3.24
					2019	(\$1.72)
					2018	(\$0.43)
					2017	(\$0.14)
					2015	\$0.20
					2014	\$0.31
					2013	\$0.17
					2012	\$0.10
					2011	\$0.12
					2011	Ψ0.12



# LANE COUNTY

# Fund Revenue Distribution For Period From 01-01-2024 To 01-31-2024

istrict	Fund	Account	Description	Year	Period Revenue
				Report Total:	\$2,292,415.35
				Totals by Year: 2024	(\$583,195.04)
				2023	\$2,534,506.08
				2022	\$240,786.07
				2021	\$68,087.12
				2020	\$44,548.19
				2019	(\$20,914.81)
				2018	(\$3,819.71)
				2017	(\$1,877.97)
				2016	\$126.55
				2015	\$2,859.38
				2014	\$4,606.41
				2013	\$2,663.37
				2012	\$1,023.59
				2011	\$1,099.46
				2010	\$118.39
				2009	\$293.33
				2008	\$368.06
				2007	\$333.98

(End of Report)

2006

2005

2002

\$350.78

\$352.12

\$100.00